

### **Model Overview**









	4x2 Regular Cab w/4.0- Liter V6 5-Speed Auto	4x2 Regular Cab Long Bed w/4.0-Liter V6 5- Speed Auto	4x2 Regular Cab w/4.7- Liter V8 5-Speed Auto	4x2 Regular Cab w/5.7- Liter V8 6-Speed Auto	4x2 Regular Cab Long Bed w/4.7-Liter V8 5- Speed Auto	4x2 Regular Cab Long Bed w/5.7-Liter V8 6- Speed Auto
MSRP**	\$22,290	\$22,620	\$23,430	\$24,380	\$23,760	\$24,710
MPG City/Highway***	15/19	15/19	14/17	14/18	14/17	14/18
Seating	3	3	3	3	3	3

#### **EXTERIOR COLOR OPTIONS\***

Super White



Silver Sky Metallic



Slate Metallic



Nautical Blue Metallic







#### INTERIOR COLOR OPTIONS\*

Graphite Fabric



Sand Beige Fabric



\*This vehicle eBrochure is designed to identify vehicles commonly available in your area. If you would prefer to purchase a vehicle with no options or additional options, please contact your local dealer to check for current availability or the possibility of placing an order for each a vehicle

\*\*2008 Manufacturer's Suggested Retail Price, excludes the Delivery, Processing and Handling Fee of \$660 for Cars and \$685 for Trucks, Vans and SUVs. (Historically, vehicle manufacturers and distributors have charged a separate fee for processing, handling and delivering vehicles to dealerships. Toyota's charge for these services is called the "Delivery, Processing and Handling Fee" and is based on the value of the processing, handling and delivery services Toyota provides as well as Toyota's overall pricing structure. Toyota may make a profit on the Delivery, Processing and Handling Fee) Excludes taxes, license, title and available or regionally required equipment. The Delivery, Processing and Handling Fee in AL, AR, FL, GA, LA, MS, NC, OK, SC and TX will be higher. Actual dealer price may vary. Pricing, specifications, standard features and available equipment are based on information available when this page was produced and are subject to change without notice.

\*\*\* 2008 EPA-estimated mileage. For model year 2008, the EPA has revised the way the estimated fuel economy rating is determined. Actual mileage will vary.



<ul><li>not available</li><li>standard</li><li>optional</li><li>part of package</li></ul>	4x2 Regular Cab w/4.0-Liter V6 5-Speed Auto	4x2 Regular Cab Long Bed w/4.0-Liter V6 5- Speed Auto	4x2 Regular Cab w/4.7-Liter V8 5-Speed Auto	4x2 Regular Cab w/5.7-Liter V8 6-Speed Auto	4x2 Regular Cab Long Bed w/4.7-Liter V8 5- Speed Auto	4x2 Regular Cab Long Bed w/5.7-Liter V8 6- Speed Auto
MSRP**	\$22,290	\$22,620	\$23,430	\$24,380	\$23,760	\$24,710
Model Number	8202	8204	8222	8224	8226	8228
		EXT	TERIOR			
Automatic Limited-Slip Differential (Auto LSD)	S	S	S	S	S	(S)
Front bumper - chrome steel	S	S	S	S	S	S
Front upper bumper cover - black	S	S	S	S	S	S
Front upper bumper cover - color-keyed	P	P	P	P	P	P
Rear bumper - chrome steel	S	S	S	S	S	S
Grille surround - matte black	S	S	S	S	S	S
Grille surround - chrome	P	P	P	P	P	P
Grille - black	S	S	S	S	S	S
Door handles - black	S	S	S	S	S	S
Tailgate handle - black	S	S	S	S	S	S
Outside mirrors - black	S	S	S	S	S	S
Outside mirrors - power, black	P	P	P	P	P	P
Outside mirrors - power, heated, black	0	0	0	0	0	0
Tow mirrors [1] - manual-extend, power-adjustable, heated, with turn signals	-	-	-	0	-	0
Rear glass - fixed, High Solar Energy- Absorbing (HSEA)	S	S	S	S	S	S
Rear glass - sliding, privacy glass	0	0	PO	PO	PO	PO
Mudguards	0	0	0	0	0	0

\*\*2008 Manufacturer's Suggested Retail Price, excludes the Delivery, Processing and Handling Fee of \$660 for Cars and \$685 for Trucks, Vans and SUVs. (Historically, vehicle manufacturers and distributors have charged a separate fee for processing, handling and delivering vehicles to dealerships. Toyota's charge for these services is called the "Delivery, Processing and Handling Fee" and is based on the value of the processing, handling and delivery services Toyota provides as well as Toyota's overall pricing structure. Toyota may make a profit on the Delivery, Processing and Handling Fee.) Excludes taxes, license, title and available or regionally required equipment. The Delivery, Processing and Handling Fee in AL, AR, FL, GA, LA, MS, NC, OK, SC and TX will be higher. Actual dealer price may vary. Pricing, specifications, standard features and available equipment are based on information available when this page was produced and are subject to change without notice.



<ul><li>not available</li><li>s standard</li><li>o optional</li><li>p part of package</li></ul>	4x2 Regular Cab w/4.0-Liter V6 5-Speed Auto	4x2 Regular Cab Long Bed w/4.0-Liter V6 5- Speed Auto	4x2 Regular Cab w/4.7-Liter V8 5-Speed Auto	4x2 Regular Cab w/5.7-Liter V8 6-Speed Auto	4x2 Regular Cab Long Bed w/4.7-Liter V8 5- Speed Auto	4x2 Regular Cab Long Bed w/5.7-Liter V8 6- Speed Auto
Fog lamps	-	-	0	0	0	0
Easy Lower and Lift Tailgate	S	S	S	S	S	S
Deck Rail System with four adjustable tie- down cleats	0	0	0	0	0	0
Rail caps	S	S	S	S	S	S
V8 Tow Package [1] - Heavy-duty tow hitch receiver, 7-pin connector, trailer brake controller prewire, supplemental transmission cooler, 4.100 rear axle ratio	-	-	<b>S</b> [4]	-	<b>S</b> [4]	-
V8 Tow Package [1] - Heavy-duty tow hitch receiver, 7-pin connector, trailer brake controller prewire, supplemental transmission cooler, TOW/HAUL mode, transmission temperature gauge, 4.300 rear axle ratio	Tow Package [1] - Heavy-duty tow hitch eiver, 7-pin connector, trailer brake troller prewire, supplemental smission cooler, TOW/HAUL mode, smission temperature gauge, 4.300		-		-	<b>S</b> [4]
		INT	ERIOR			
Front 40/20/40 split-and-fold bench seat with 4-way adjustable driver and passenger seats	S	S	S	S	S	S
Bucket seats with passenger-side fold-flat	0	-	0	0	-	-
Driver-side and passenger-side 4-way adjustable seats	S	S	S	S	S	S
Headrests - all positions, 2-way adjustable	S	S	S	S	S	S
Fabric - Tundra Graphite	S	S	S	S	S	S
Fabric - SR5	P	P	P	P	P	P
Tilt steering wheel with column shifter (bench seat)	S	S	S	S	S	S
Tilt/telescopic steering wheel with console shifter	0	-	0	0	-	-
Center-console box	0	0	0	0	0	0
Windshield wipers - 2-speed	S	S	S	S	S	S



<ul><li>not available</li><li>standard</li><li>optional</li><li>part of package</li></ul>	4x2 Regular Cab w/4.0-Liter V6 5-Speed Auto	4x2 Regular Cab Long Bed w/4.0-Liter V6 5- Speed Auto	4x2 Regular Cab w/4.7-Liter V8 5-Speed Auto	4x2 Regular Cab w/5.7-Liter V8 6-Speed Auto	4x2 Regular Cab Long Bed w/4.7-Liter V8 5- Speed Auto	4x2 Regular Cab Long Bed w/5.7-Liter V8 6- Speed Auto
Windshield wipers - variable intermittent	P	P	P	P	P	P
Rearview mirror - manual	S	S	S	S	S	S
Rearview mirror - multifunction (auto- dimming, compass, HomeLink® [5] universal transceiver, personal lamp)	0	0	0	0	0	0
Sun visors - fabric	S	S	S	S	S	S
Flooring - vinyl	S	S	S	S	S	S
Flooring - carpet	P	P	P	P	P	P
Cup holders - four front	S	S	S	S	S	(S)
Power points - two front	S	S	S	S	S	(S)
Speedometer, tripmeter, digital clock	-	-	S	S	S	(S)
Outside temperature gauge (available with SR5 upgrade)	P	P	P	P	P	P
AM/FM CD with auxiliary audio jack and four speakers	S	S	S	S	S	(S)
AM/FM 6-CD changer with auxiliary audio jack and six speakers	0	0	0	0	0	0
Driver and passenger dual zone climate control with sync mode	S	S	S	S	S	S
Power windows, door locks and remote keyless entry system	P	P	P	P	P	P
Cruise control	P	P	P	P	P	P
Ashtray and cigarette lighter	S	S	S	S	S	(S)
		SA	AFETY			
Star Safety System <sup>™</sup> - Vehicle Stability Control (VSC) [7] + Traction Control (TRAC), 4-wheel disc Anti-lock Brake System (ABS) with Electronic Brake-force Distribution (EBD) and Brake Assist [8]	S	S	S	S	S	S



<ul><li>not available</li><li>s standard</li><li>o optional</li><li>p part of package</li></ul>	4x2 Regular Cab w/4.0-Liter V6 5-Speed Auto	4x2 Regular Cab Long Bed w/4.0-Liter V6 5- Speed Auto	4x2 Regular Cab w/4.7-Liter V8 5-Speed Auto	4x2 Regular Cab w/5.7-Liter V8 6-Speed Auto	4x2 Regular Cab Long Bed w/4.7-Liter V8 5- Speed Auto	4x2 Regular Cab Long Bed w/5.7-Liter V8 6- Speed Auto
3-point seatbelts in all seating positions	S	S	S	S	S	S
Emergency Locking Retractor (ELR) on driver's seatbelt, Automatic/Emergency Locking Retractors (ALR/ELR) on all passenger seatbelts	S	S	S	S	S	S
Driver and front passenger seatbelt pretensioners with force limiters	8	S	8	8	S	S
Driver and front outboard passenger airbags with Advanced Airbag System [9]	S	S	S	S	S	S
Driver and front outboard passenger seat- mounted side airbags and front and rear roll-sensing side curtain airbags (RSCA) [9]	S	S	S	S	S	S
Front passenger airbag cutoff switch	S	S	S	S	S	S
Child Restraint System (CRS) top tether anchors for center and passenger seats, passenger-side ISO-FIX anchor	S	S	S	S	S	S
Tire Pressure Monitor System [10]	8	S	S	8	S	S
Engine immobilizer	-	-	S	S	S	(8)

#### **Options\***



#### 4x2 Regular Cab Options

18-in. styled steel wheels with P255/70R18 tires

18-in. alloy wheels with P275/65R18 tires

AM/FM 6-disc in-dash CD changer, auxiliary audio jack and four speakers

Auto-dimming rearview mirror with HomeLink® [5] universal transceiver, compass and maplamps

**Daytime Running Lights (DRL)** 

Anti-theft alarm system

Cloth bucket seats - 4-way adjustable driver- and passenger-side, with adjustable

Cloth bucket seats - 8-way power-adjustable driver-side and 4-way adjustable passenger-side, with adjustable headrests

Outside mirrors - power, heated, black

Tow mirrors [1] - manual-extend, power-adjustable, heated, with turn signals (5.7L models only)

Mudguards, front and rear - black

Sliding rear window with privacy glass

Deck Rail System with four adjustable tie-down cleats

Fog lamps [15] [16]

#### **Cold Weather Package**

- Heavy-duty battery
- Heavy-duty starter

#### SR5 Package

- Color-keyed upper and chrome lower front bumper with chrome grille surround and rear bumper
- Engine skid plate
- Power widows and door locks
- Cruise control
- Remote keyless entry system
- Windshield wipers variable intermittent
- Flooring carpet
- Fabric SR5
- Tachometer (Tundra Grade V6 models)
- SR5 badges

#### Sport Appearance Package [15]

- Color-keyed front and rear bumpers and grille surround
- Fog lamps
- Sliding rear window with privacy glass Power windows, door locks and black outside mirrors
- Cruise control
- Remote keyless entry system
- Windshield wipers variable intermittent
- Flooring carpet
- Fabric SR5
- SR5 badges

#### TRD Off-Road Package [15] [16]

- Off-road-tuned suspension
- Unique 18-in. alloy wheels with P275/65R18 BFGoodrich® tires
- Front tow hooks
- TRD Off-Road Package graphics
- Sliding rear window with privacy glass
- Rear-door privacy glass
- Fog lamps
- Chrome steel front and rear bumpers with color-keyed upper bumper cover
- Grille surround chrome
- Engine skid plate
- Power windows, door locks and black outside mirrors
- Cruise control
- Remote keyless entry system
- Windshield wipers variable intermittent
- Flooring carpet
- Fabric SR5
- SR5 badges



	4x2 Regular Cab w/4.0-Liter V6 5- Speed Auto	4x2 Regular Cab Long Bed w/4.0-Liter V6 5-Speed Auto	4x2 Regular Cab w/4.7-Liter V8 5- Speed Auto	4x2 Regular Cab w/5.7-Liter V8 6- Speed Auto	4x2 Regular Cab Long Bed w/4.7-Liter V8 5-Speed Auto	4x2 Regular Cab Long Bed w/5.7-Lite V8 6-Speed Auto			
MSRP**	\$22,290	\$22,620	\$23,430	\$24,380	\$23,760	\$24,710			
Model Number	8202	8204	8222	8224	8226	8228			
	MEC	HANICAL/PERFO	RMANCE						
4.0-liter DOHC 24-valve V6 with VVT-i, 236 hp @ 5200 rpm, 266 lbft. @ 4000 rpm	Stan	dard		١	NA				
4.7-liter DOHC 32-valve i-FORCE V8 with VVT-i, 276 hp @ 5400 rpm, 313 lbft. @ 3400 rpm	N	A	Standard	NA	Standard	NA			
5.7-liter DOHC 32-valve i-FORCE V8 with Dual VVT-i, 381 hp @ 5600 rpm, 401 lbft. @ 3600 rpm		NA Standard NA							
5-speed electronically controlled transmission with intelligence (ECT-i), sequential shift mode and uphill/downhill shift logic		Standard		NA	Standard	NA			
6-speed electronically controlled transmission with intelligence (ECT-i), sequential shift mode and uphill/downhill shift logic, TOW/HAUL mode		NA		Standard	NA	Standard			
Suspension	Front independe	nt coil-spring double-w trapezoidal multi-leaf	ishbone with stabilizer rear suspension and s	bar and low-pressure	e nitrogen gas shocks; r e nitrogen gas shocks	ear live axle with			
Brakes	Power-assisted four Stability	r-wheel Anti-lock Brake y Control (VSC) [7] + T	System (ABS) with Eraction Control (TRAC	lectronic Brake-force I and Automatic Limit	Distribution (EBD), Brak ed-Slip Differential (Aut	ke Assist [8], Vehicle o LSD)			
Steering			Rack-and-pinion hyd	raulic power steering					
	EXT	ERIOR DIMENSION	ONS (IN.)						
Overall height			75	5.8					
Overall width			79	0.9	_				
Overall length	209.8	228.7	209	9.8	228	3.7			
Wheelbase	126.8	145.7	120	6.8	145	5.7			
Inside bed length	78.7	97.6	78	3.7	97	.6			
Inside bed depth			22	2.2					
Inside bed width at tailgate			66	5.4					
Inside bed width between wheelwells			5	0					

\*\*2008 Manufacturer's Suggested Retail Price, excludes the Delivery, Processing and Handling Fee of \$660 for Cars and \$685 for Trucks, Vans and SUVs. (Historically, vehicle manufacturers and distributors have charged a separate fee for processing, handling and delivering vehicles to dealerships. Toyota's charge for these services is called the "Delivery, Processing and Handling Fee" and is based on the value of the processing, handling and delivery services Toyota provides as well as Toyota's overall pricing structure. Toyota may make a profit on the Delivery, Processing and Handling Fee.) Excludes taxes, license, title and available or regionally required equipment. The Delivery, Processing and Handling Fee.) Excludes taxes, license, title and available or regionally required equipment. The Delivery Processing and Handling Fee.) Excludes taxes, license, title and available or regionally required equipment. The Delivery brocessing and Handling Fee.) Excludes taxes, license, title and available or regionally required equipment of the processing and Handling and delivering and Handling Fee.) Excludes taxes, license, title and available or regionally required equipment of the processing and Handling and Excludes taxes, license, title and available or regionally required equipment are based on the processing and Handling Theory of the processin



	AvO De sules Oct	4x0 De suden Cal	4v0 Deguler Cal	4O Damulan Cab	AvO De sulen Cal	4.0 Decudes Cal					
	4x2 Regular Cab w/4.0-Liter V6 5- Speed Auto	4x2 Regular Cab Long Bed w/4.0-Liter V6 5-Speed Auto	4x2 Regular Cab w/4.7-Liter V8 5- Speed Auto	4x2 Regular Cab w/5.7-Liter V8 6- Speed Auto	4x2 Regular Cab Long Bed w/4.7-Liter V8 5-Speed Auto	4x2 Regular Cab Long Bed w/5.7-Liter V8 6-Speed Auto					
Front/rear track			67.9/	67.9							
Ground clearance		10.2									
Angle of approach/departure (degrees)	27/26	27/26 28/25 27/26 28/25									
	INT	ERIOR DIMENSIO	NS (IN.)								
Head room			40	.2							
Hip room		63									
Leg room		42.5									
Shoulder room		66.7									
Maximum seating capacity 3											
	WE	IGHTS AND CAP	ACITIES								
Curb weight (lb.)	4610	4715	4850	4910	4955	5010					
Maximum Payload [17] (lb.)	1590	1685	1750	1690	1845	1990					
Towing capacity [1] (lb.)	5100	5000	8500 [20]	10400 [23]	8400	10800 [27]					
Gross Vehicle Weight Rating (GVWR) (lb.)	6200	6400	66	00	6800	7000					
Fuel tank			26	.4							
		TIRES									
Туре			18-in. steel wheels w	ith P255/70R18 tires							
Spare			18-in. spare with	P255/70R18 tire							
	EF	A MILEAGE ESTI	MATES								
Miles per gallon (city/highway) [29]	15	/19	14/17	14/18	14/17	14/18					

# 2008 TUNDRA

## EXTERIOR ACCESSORIES



Ball Mounts \$29.00 Parts Only MSRP\*\*



Bed Rug Short Bed \$409.00 Regular Bed \$419.00 Long Bed \$434.00 Parts Only MSRP\*\*



Cargo Divider \$330.00 Installed MSRP\*



Deck Rail Systems w/4 Cleats Short/Regular Bed \$210.00 Long Bed \$220.00 Installed MSRP\*



Hood Protector \$165.00 Installed MSRP\*



Bed Extender \$320.00 Installed MSRP\*



Bedliner w/o Deck Rails Short/Regular Bed \$325.00 Long Bed \$355.00 Installed MSRP\*



Cargo Net Exterior \$49.00 Installed MSRP\*



Exhaust Tip 4.7L \$69.00 5.7L \$79.00 Installed MSRP\*



Locking Bike Fork Attachment \$95.00 Installed MSRP\*



Bed Mat Short/Regular Bed \$127.00 Long Bed \$137.00 Installed MSRP\*



Bedliner w/Deck Rails Short/Regular Bed \$345.00 Long Bed \$375.00 Installed MSRP\*



Carve 20" Alloy Wheel \$2,200.00 Installed MSRP\*



Front Skid Plate \$425.00 Installed MSRP\*



Mini Tie Down w/Hook (set of two) \$45.00 Installed MSRP\*

# 2008 TUNDRA

## EXTERIOR ACCESSORIES



Spare Tire Lock \$73.00 Installed MSRP\*



Stepboards Brushed Stainless Steel Regular Cab \$475.00 Double Cab \$589.00 CrewMax \$589.00 Installed MSRP\*



Tow Hitch w/Wire Harness \$820.00 w/o Wire Harness \$485.00 Installed MSRP\*



Tube Steps Chrome \$519.00 Black \$475.00 Installed MSRP\*



Wheel Locks \$79.00 Installed MSRP\*



Convenience Package \$152.00 Installed MSRP\*

## These exterior accessories

 License Plate Frame Bracket

are also available:

## INTERIOR ACCESSORIES



All Weather Mats and Door Sill Protector Regular Cab \$94.00 Double Cab \$162.00 CrewMax \$214.00 Installed MSRP\*



All Weather Mats
Regular Cab \$55.00
Double/CrewMax \$99.00
Installed MSRP\*



Anodized Aluminum Shift Knob \$85.00 Installed MSRP\*



Auto Dimming Mirror \$280.00 Installed MSRP\*



Back-Up Camera w/Monitor \$695.00 Installed MSRP\*



Carpet Floor Mats w/Door Sill Protector Regular Cab \$111.00 Double Cab \$178.00 CrewMax \$181.00 Installed MSRP\*

2007 Toyota Motor Sales, U.S.A., Inc. Produce

# 2008 TUNDRA

## INTERIOR ACCESSORIES



Emergency Assistance Kit \$70.00 Installed MSRP\*



Molded Dash Applique by Superior Dash Regular Cab \$340.00 Double/CrewMax \$350.00 Installed MSRP\*



Sirius Satellite Radio \$449.00 Installed MSRP\*



Wireless Headphones \$82.00 Installed MSRP\*



C7 Convenience Package \$809.00 Installed MSRP\*



First Aid Kit \$29.00 Installed MSRP\*



Remote Engine Start \$529.00 Installed MSRP\*



Sport Pedal Stainless Steel \$85.00 Installed MSRP\*



XM Satellite Radio \$449.00 Installed MSRP\*



C8 Convenience Package 4.7L \$239.00 5.7L \$249.00 Installed MSRP\*



VIP Security Systems RS3200 Plus \$299.00 Installed MSRP\* Glass Breakage Sensor \$165.00 Installed MSRP\*



Seat Back Cargo Net \$64.00 Installed MSRP\*



Underseat Storage \$125.00 Installed MSRP\*



C5 Preferred Accessory Package \$828.00 Installed MSRP\*

# Z1 ACCESSORY PACKAGE Carpet Floor Mats

Door Sill Protector
First Aid Kit

▶ License Plate Bracket

Z1 Preferred Accessory Package Regular Cab \$153.00 Double Cab \$220.00 CrewMax \$233.00 Installed MSRP\* 2007 Toyota Motor Sales, U.S.A., Inc. Produced 10.15.07

## 2008 TUNDRA

## INTERIOR ACCESSORIES

# Z2 ACCESSORY PACKAGE All Weather Mats Door Sill Protector First Aid Kit License Plate Bracket

Z2 Preferred Accessory Package Regular Cab \$136.00 Double Cab \$204.00 CrewMax \$256.00 Installed MSRP\*

## PERFORMANCE PRODUCTS



TRD 22"X9" 5-Spoke Polished Forged Aluminum Alloy Wheel \$4,699.00 Installed MSRP\*



TRD High Performance Brake Kit \$2,895.00 Installed MSRP\*



TRD Rear Sway Bar \$299.00 Installed MSRP\*

## TRUCK SPECIALTY PRODUCTS

- · Ready Ramp
- Reese Weight Distribution Hitch Bar
- ShurTrax All Weather Traction
- Tekonsha Prodigy Brake Control System
- WeatherTech Front Floor Liner



TRD Cat-Back Exhaust System \$1,065.00 Installed MSRP\*



TRD Performance Air Filter \$90.00 Installed MSRP\*



TRD Forged Oil Cap \$45.00 Parts Only MSRP\*\*



TRD Performance
Air Intake
\$475.00 Parts Only MSRP\*\*

#### **Warranties / Disclaimers**



#### WARRANTIES

Basic: 36 months/36,000 miles (all components other than normal wear and maintenance items).

Powertrain: 60 months/60,000 miles (engine, transmission/transaxle, front-wheel drive, rear-wheel drive, seatbelts and

Rust-Through: 60 months/unlimited miles (corrosion perforation of sheet metal).

Federal Emission Coverage: Components under the federal emission defect warranty are covered for 36 months/36,000 miles and specified major emission control components are covered for 8 years/80,000 miles. Specified major emission control components under emission performance warranty are also covered for 8 years/80,000 miles. In addition, emission performance warranty is applicable for 24 months/24,000 miles in states and local jurisdictions that require a periodic EPA-approved inspection and maintenance program.

California Emission Control Coverage: In California and any other state that adopts California emission warranty provisions, performance warranty and defect warranty coverage is applicable for 36 months/50,000 miles, and specific control devices are covered for 7 years/70,000 miles.

Accessories: Warranty coverage is for 12 months, regardless of mileage. If the part or accessory is installed during the New Vehicle Limited Warranty period, coverage is for 12 months or the remainder of the applicable warranty coverage, whichever is greater, with the exception of car covers, which are covered for 12 months only.

You may be eligible for transportation assistance if it's necessary that your vehicle be kept overnight for repairs covered under warranty. Please see your authorized Toyota dealership for further details.

For complete details about Toyota's warranties, please visit www.toyota.com, refer to the applicable Owner's Warranty Information booklet or see your Toyota dealer.

In addition, there may be times when we will establish a special policy adjustment that will further defray repair costs. For details about the new vehicle limited warranty, see your Toyota dealer. And for complete details of Toyota's warranties, please refer to your Owner's Warranty.

#### **DISCLAIMERS**

All information in this eBrochure is based on data available at time of posting, is subject to change without notice and pertains specifically to continental U.S.A. vehicles only.

- [1] Before towing, confirm your vehicle and trailer are compatible, hooked up and loaded properly and that you have any necessary additional equipment. Do not exceed any Weight Ratings and follow all instructions in your Owner's Manual. The maximum you can tow depends on the total weight of any cargo, occupants and available equipment.
- [2] Not available with Sport Appearance Package.
- [3] Also available on 4x2 with TRD Off-Road Package. [4] Not available with Maximum Payload Package.
- [5] HomeLink® is a registered trademark of Johnson Controls, Inc.
- [6] The phones on this site have been tested for Bluetooth® compatibility with Toyota vehicles. Performance will vary based on phone software version, coverage and your wireless carrier. Phones are warranted by their manufacturer, not
- [7] Vehicle Stability Control (VSC) is an electronic system designed to help the driver maintain vehicle control under adverse conditions. It is not a substitute for safe driving practices. Factors including speed, road conditions and driver steering input can all affect whether VSC will be effective in preventing a loss of control. Please see your Owner's Manual for further details.
- [8] Brake Assist is designed to help the driver take full advantage of the benefits of ABS. It is not a substitute for safe driving practices. Braking effectiveness also depends on proper brake-system maintenance and tire and road conditions.

[9] All the airbag (AB) systems are Supplemental Restraint Systems. All ABs (if installed) are designed to inflate only under certain conditions and in certain types of severe collisions; frontal and knee ABs typically inflate in frontal collisions; side and side curtain ABs in side collisions; Roll-Sensing Curtain ABs at a severe tilt degree, roll or lateral G-force. In all other accidents, the ABs will not inflate. To decrease the risk of injury from an inflating AB, always wear seatbelts, sit upright in the middle of the seat as far back as possible and do not lean against the door. Do not put objects in front of an AB or around the seatback. Do not use a rearward-facing child seat in any front passenger seat. The force of an inflating AB may cause serious injury or death. See your Owner's Manual for further information/warnings.

- [10] The Toyota Tire Pressure Monitor alerts the driver when tire pressure is critically low. For optimal tire wear and performance, tire pressure should be checked regularly with a gauge; do not rely solely on the monitor system. See your Owner's Manual for details.
- [11] The navigation system is designed to assist in locating an address or point of interest. Discrepancies may be encountered between the system and your actual location. Road system changes may affect the accuracy of the information provided. Rely on your common sense to decide whether to follow a specified route. Detailed coverage not available in every city or roadway. Periodic updates available at an additional cost. See your Navigation System Owner's Manual for further details.
- [12] The backup camera does not provide a comprehensive view of the rear area of the vehicle. You should also look around outside your vehicle and use your mirrors to confirm rearward clearance. Cold weather will limit effectiveness and view may become cloudy.
- [13] Headphones are for passenger use only. Do not use while operating vehicle.
- [14] Long Bed models only, not available with tow equipment.
- [15] Not available on 4.0L models.
- [16] Not available on Long Bed models.
- [17] Payload is the GVWR minus curb weight and includes weight of occupants, optional equipment and cargo, limited by weight distribution. Payload is not the Vehicle Capacity Weight as defined by FMVSS 110, which will vary according to installed optional equipment.
- [18] When equipped with Sport Appearance Package, payload increases by 75 lbs.
- [19] With Maximum Payload Package.
- [20] When equipped with Sport Appearance Package, standard towing capacity decreases to 7000 lbs.
- [21] When equipped with Sport Appearance Package, standard towing capacity decreases to 6700 lbs.
- [22] When equipped with Sport Appearance Package, standard towing capacity decreases to 6400 lbs.
- [23] When equipped with Sport Appearance Package, standard towing capacity decreases to 8900 lbs.
- [24] When equipped with Sport Appearance Package, standard towing capacity decreases to 8700 lbs.
- [25] When equipped with Sport Appearance Package, standard towing capacity decreases to 8600 lbs.
- [26] When equipped with Sport Appearance Package, standard towing capacity decreases to 8300 lbs. [27] When equipped with Maximum Payload Package, standard towing capacity decreases to 8800 lbs.
- [28] When equipped with Maximum Payload Package, standard towing capacity decreases to 8600 lbs.
- [29] 2008 EPA-estimated mileage. For model year 2008, the EPA has revised the way the estimated fuel economy ratings are determined. Actual mileage will vary.
- [30] Not available on Tundra-grade models.

## **Helpful Links**



#### **BUYER TOOLS:**

**Competitive Comparison** 

http://www.toyota.com/compare

**Toyota Financial Services** 

www.toyotafinancial.com

**Payment Estimator** 

www.toyotafinancial.com/estimator/tfs/pe\_zip.jsp

**Find Local Specials** 

www.buyatoyota.com

Request a Quote

www.buyatoyota.com

Locate a Dealer

http://www.toyota.com/dealers

**Certified Used Vehicles** 

http://www.toyota.com/tcuv

Warranty Info.

www.toyotaownersonline.com/warranty

**OWNER TOOLS:** 

**Toyota Owner Resources** 

www.toyotaownersonline.com

**Vehicle Reference Guides** 

http://prg.toyotapartsandservice.com/

**Maintenance Guides** 

http://smg.toyotapartsandservice.com/owners.php

**Toyota Service** 

http://www.toyotaownersonline/service

**Car Care Tips** 

http://www.toyotaownersonline.com/parts-s-service/carcaretips.html

**Driver Tips** 

http://www.toyotaownersonline/tips

**Genuine Toyota Parts** 

http://www.toyotaownersonline/parts

**Do-It-Yourself Help** 

http://www.toyotaownersonline.com/diy

**GENERAL INFORMATION:** 

**Toyota News** 

http://www.toyota.com/news

**Toyota Motorsports** 

http://www.toyota.com/motorsports

**Toyota NASCAR Racing** 

http://www.toyota.com/pitpass

**Toyota Community** 

http://toyota.edmunds.com/community

**Toyota Events** 

http://www.toyota.com/events

**Future Concept Vehicles** 

http://www.toyota.com/future

**Community Care** 

http://www.toyota.com/community


QUESTIONS:

**FAQs** 

http://www.toyota.com/FAQ

**Contact Toyota** 

http://www.toyota.com/contact



#### **Model Overview**









	Cab Tundra w/4.0-Liter	Cab SR5 w/4.0-Liter	4x2 Double Cab Tundra w/4.7-Liter V8 5-Speed Auto	Cab SR5 w/4.7-Liter	Cab Tundra w/5.7-Liter	Cab SR5 w/5.7-Liter	Cab Long Bed w/4.7-	Cab Long Bed SR5 w/4.7-Liter	4x2 Double Cab Long Bed Tundra w/5.7-Liter V8 6-Speed Auto	Cab Long Bed SR5 w/5.7-Liter	4x2 Double Cab Ltd w/4.7-Liter V8 5-Speed Auto	4x2 Double Cab Ltd w/5.7-Liter V8 6-Speed Auto
MSRP**	\$24,715	\$26,105	\$24,860	\$26,850	\$26,050	\$28,110	\$25,790	\$27,180	\$27,040	\$28,440	\$34,460	\$35,710
MPG City/Highway***	15/19	15/19	14/17	14/17	14/18	14/18	14/17	14/17	14/18	14/18	14/17	14/18
Seating	6	5	6	5	6	5	6	5	6	5	5	5

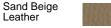
Black

#### **EXTERIOR COLOR OPTIONS\***

Salsa Red Pearl	Radiant Red	
Pyrite Mica	Desert Sand Mica	
Nautical Blue Metallic	Timberland Mica	
Super White	Blue Streak Metallic	
Slate Metallic	Silver Sky Metallic	

#### INTERIOR COLOR OPTIONS\*

Graphite Fabri	C
Black Fabric	
Sand Beige Fabric	
Graphite Leather	
Red Rock Leather	



<sup>\*</sup>This vehicle eBrochure is designed to identify vehicles commonly available in your area. If you would prefer to purchase a vehicle with no options or additional options, please contact your local dealer to check for current availability or the possibility of placing an order for such a vehicle.

<sup>\*\*2008</sup> Manufacturer's Suggested Retail Price, excludes the Delivery, Processing and Handling Fee of \$660 for Cars and \$685 for Trucks, Vans and SUVs. (Historically, vehicle manufacturers and distributors have charged a separate fee for processing, handling and delivering vehicles to dealerships. Toyota's charge for these services is called the "Delivery, Processing and Handling Fee" and is based on the value of the processing, handling and delivery services Toyota provides as well as Toyota's overall pricing structure. Toyota may make a profit on the Delivery, Processing and Handling Fee i) Excludes taxes, license, title and available or regionally required equipment. The Delivery, Processing and Handling Fee in AL, AR, FL, GA, LA, MS, NC, OK, SC and TX will be higher. Actual dealer price may vary. Pricing, specifications, standard features and available equipment are based on information available when this page was produced and are subject to change without notice.

<sup>\*\*\* 2008</sup> EPA-estimated mileage. For model year 2008, the EPA has revised the way the estimated fuel economy rating is determined. Actual mileage will vary.



<ul><li>not available</li><li>standard</li><li>optional</li><li>part of package</li></ul>	4x2 Double Cab Tundra w/4.0-Liter V6 5- Speed Auto	4x2 Double Cab SR5 w/4.0-Liter V6 5- Speed Auto	4x2 Double Cab Tundra w/4.7-Liter V8 5- Speed Auto	4x2 Double Cab SR5 w/4.7-Liter V8 5- Speed Auto	4x2 Double Cab Tundra w/5.7-Liter V8 6- Speed Auto	4x2 Double Cab SR5 w/5.7-Liter V8 6- Speed Auto	4x2 Double Cab Long Bed w/4.7- Liter V8 5- Speed Auto	4x2 Double Cab Long Bed SR5 w/4.7-Liter V8 5- Speed Auto	4x2 Double Cab Long Bed Tundra w/5.7-Liter V8 6- Speed Auto	4x2 Double Cab Long Bed SR5 w/5.7-Liter V8 6- Speed Auto	4x2 Double Cab Ltd w/4.7-Liter V8 5- Speed Auto	4x2 Double Cab Ltd w/5.7-Liter V8 6- Speed Auto
MSRP**	\$24,715	\$26,105	\$24,860	\$26,850	\$26,050	\$28,110	\$25,790	\$27,180	\$27,040	\$28,440	\$34,460	\$35,710
Model Number	8215	8216	8239	8240	8241	8242	8243	8244	8245	8246	8250	8252
				E	CTERIOR							
Automatic Limited-Slip Differential (Auto LSD)	S	S	S	S	S	S	S	S	S	S	S	S
Front bumper - chrome steel	(S)	(s)	(s)	(s)	s	(s)	S	S	(s)	S	-	-
Front bumper - color-keyed resin	-	-	-	-	-	-	-	-	-	-	S	S
Rear bumper - chrome steel	S	S	S	S	S	S	S	S	S	S	S	S
Grille surround - matte black	S	-	S	-	S	-	S	-	S	-	-	-
Grille surround - chrome	0	S	0	S	0	S	0	S	0	S	S	S
Grille - black	S	S	S	S	S	S	S	S	S	S	-	-
Grille - silver matte finish	-	-	-	-	-	-	-	-	-	-	S	S
Front upper bumper cover - black	S	-	S	-	S	-	S	-	S	-	-	-
Front upper bumper cover - color-keyed	0	S	0	S	0	S	0	S	0	S	S	S
Door handles - black	S	S	S	S	S	S	S	S	S	S	-	-
Door handles - chrome	-	-	-	-	-	-	-	-	-	-	S	S
Tailgate handle - black	S	S	S	S	S	S	S	S	S	S	S	S
Outside mirrors - power, black	S	-	S	-	S	-	S	-	S	-	-	-
Outside mirrors - power, heated, black	0	S	0	S	0	S	0	S	0	S	-	-
Outside mirrors - power, retractable, heated, auto-dimming with turn signal, chrome	-	-	-	-	-	-	-	-	-	-	S parata for for pro	S

\*\*2008 Manufacturer's Suggested Retail Price, excludes the Delivery, Processing and Handling Fee of \$660 for Cars and \$685 for Trucks, Vans and SUVs. (Historically, vehicle manufacturers and distributors have charged a separate fee for processing, handling and delivering vehicles to dealerships. Toyota's charge for these services is called the "Delivery, Processing and Handling Fee" and is based on the value of the processing, handling and delivery services Toyota provides as well as Toyota's overall pricing structure. Toyota may make a profit on the Delivery, Processing and Handling Fee). Excludes taxes, license, title and available or regionally required equipment. The Delivery, Processing and Handling Fee in AL, AR, FL, GA, LA, MS, NC, OK, SC and TX will be higher. Actual dealer price may vary. Pricing, specifications, standard features and available equipment are based on information available when this page was produced and are subject to change without notice.



<ul><li>not available</li><li>standard</li><li>optional</li><li>part of package</li></ul>	4x2 Double Cab Tundra w/4.0-Liter V6 5- Speed Auto	4x2 Double Cab SR5 w/4.0-Liter V6 5- Speed Auto	4x2 Double Cab Tundra w/4.7-Liter V8 5- Speed Auto	4x2 Double Cab SR5 w/4.7-Liter V8 5- Speed Auto	4x2 Double Cab Tundra w/5.7-Liter V8 6- Speed Auto	4x2 Double Cab SR5 w/5.7-Liter V8 6- Speed Auto	4x2 Double Cab Long Bed w/4.7- Liter V8 5- Speed Auto	4x2 Double Cab Long Bed SR5 w/4.7-Liter V8 5- Speed Auto	4x2 Double Cab Long Bed Tundra w/5.7-Liter V8 6- Speed Auto	4x2 Double Cab Long Bed SR5 w/5.7-Liter V8 6- Speed Auto	4x2 Double Cab Ltd w/4.7-Liter V8 5- Speed Auto	4x2 Double Cab Ltd w/5.7-Liter V8 6- Speed Auto
Tow mirrors [1] - manual-extend, power-adjustable, heated, with turn signals	-	-	-	-	0	0	-	-	0	0	-	0
Rear glass - fixed, High Solar Energy- Absorbing (HSEA)	(S)	S	S	S	<b>S</b>	S	S	S	S	(S)	-	-
Rear glass - sliding, privacy glass	O P	OP	O P	OP	O P	O P	O P	OP	OP	O P	S	S
Rear door - privacy glass	0	S	0	S	0	S	0	S	0	S	S	S
Mudguards	0	S	0	S	0	S	0	S	0	S	S	S
Fog lamps	-	-	0	O P	0	O P	-	-	-	-	S	S
Easy Lower and Lift Tailgate	S	S	S	S	S	S	S	S	S	S	S	S
Deck Rail System with four adjustable tie-down cleats	0	0	0	0	0	0	0	0	0	0	Ø	S
Rail caps	S	S	S	S	S	S	S	S	S	S	S	S
V8 Tow Package [1] - Heavy-duty tow hitch receiver, 7-pin connector, trailer brake controller prewire, supplemental transmission cooler, 4.100 rear axle ratio	-	-	0	<b>S</b> [2]	-	-	0	S	-	-	S	-
V8 Tow Package [1] - Heavy-duty tow hitch receiver, 7-pin connector, trailer brake controller prewire, supplemental transmission cooler, TOW/HAUL mode, transmission temperature gauge, 4.300 rear axle ratio	-	·	-	1	0	<b>S</b> [2]	•	•	0	S	•	S
				IN	ITERIOR							
Front 40/20/40 split-and-fold bench seat with 4-way adjustable driver and passenger seats	S	-	S	-	S	-	S	-	S	-	-	-
Bucket seats with passenger-side fold-flat	0	S	0	S	0	S	0	S	0	S	S	S
Driver-side and passenger-side 4-way adjustable seats	S	-	S	-	s	-	S	-	S	-	-	-
Driver-side power 8-way adjustable, passenger-side 4-way adjustable seats	-	S	-	S	-	S	-	S	-	S	-	-



<ul><li>not available</li><li>standard</li><li>optional</li><li>part of package</li></ul>	4x2 Double Cab Tundra w/4.0-Liter V6 5- Speed Auto	4x2 Double Cab SR5 w/4.0-Liter V6 5- Speed Auto	4x2 Double Cab Tundra w/4.7-Liter V8 5- Speed Auto	4x2 Double Cab SR5 w/4.7-Liter V8 5- Speed Auto	4x2 Double Cab Tundra w/5.7-Liter V8 6- Speed Auto	4x2 Double Cab SR5 w/5.7-Liter V8 6- Speed Auto	4x2 Double Cab Long Bed w/4.7- Liter V8 5- Speed Auto	4x2 Double Cab Long Bed SR5 w/4.7-Liter V8 5- Speed Auto	4x2 Double Cab Long Bed Tundra w/5.7-Liter V8 6- Speed Auto	4x2 Double Cab Long Bed SR5 w/5.7-Liter V8 6- Speed Auto	4x2 Double Cab Ltd w/4.7-Liter V8 5- Speed Auto	4x2 Double Cab Ltd w/5.7-Liter V8 6- Speed Auto
Fabric - SR5	S	S	S	S	S	S	S	S	S	S	-	-
Leather-trimmed and heated bucket seats with 10-way power-adjustable driver and 4-way power-adjustable passenger seats	-	-	-	-	-	-	-	-	-	-	S	S
Driver and passenger power lumbar with power thigh support	-	-	-	-	-	-	-	-	-	-	S	S
Memory Package: power driver seat memory, outside mirrors memory, power tilt/telescopic steering wheel with memory (not available with tow mirrors)	-	-	-	-	-	-	-	-	-	-	0	0
Headrests - all positions, 2-way adjustable	s	S	S	S	s	S	S	S	S	(8)	S	S
Driver and front passenger seatback pocket	(S)	S	S	S	(S)	S	8	S	S	(S)	8	S
Armrest - rear	S	-	S	-	S	-	S	-	S	-	-	-
Tilt steering wheel with column shifter (bench seat)	s	-	S	-	s	-	S	-	S	-	-	-
Tilt/telescopic steering wheel with console shifter (bucket seats)	0	S	0	S	0	S	0	S	0	S	S	S
Center-console box	0	S	0	S	0	S	0	S	0	(S)	S	S
Windshield wipers - 2-speed	(S)	-	S	-	(S)	-	S	-	S	-	-	-
Windshield wipers - variable intermittent	-	S	-	S	-	S	-	S	-	(S)	S	S
Rearview mirror - manual	S	S	S	S	S	S	S	S	S	S	-	-
Rearview mirror - multifunction (auto- dimming, compass, HomeLink® [5] universal transceiver, personal lamp)	0	0	0	0	0	0	0	0	0	0	S	S
Sun visors - fabric	S	-	S	-	S	-	S	-	S	-	-	-
Sun visors - extenders, mirrors	s	S	S	S	s	S	S	S	S	s	-	-
Sun visors - double, extenders, illuminated mirrors	-	-	-	=	-	-	-	-	-	-	S	S



<ul><li>not available</li><li>standard</li><li>optional</li><li>part of package</li></ul>	4x2 Double Cab Tundra w/4.0-Liter V6 5- Speed Auto	4x2 Double Cab SR5 w/4.0-Liter V6 5- Speed Auto	4x2 Double Cab Tundra w/4.7-Liter V8 5- Speed Auto	4x2 Double Cab SR5 w/4.7-Liter V8 5- Speed Auto	4x2 Double Cab Tundra w/5.7-Liter V8 6- Speed Auto	4x2 Double Cab SR5 w/5.7-Liter V8 6- Speed Auto	4x2 Double Cab Long Bed w/4.7- Liter V8 5- Speed Auto	4x2 Double Cab Long Bed SR5 w/4.7-Liter V8 5- Speed Auto	4x2 Double Cab Long Bed Tundra w/5.7-Liter V8 6- Speed Auto	4x2 Double Cab Long Bed SR5 w/5.7-Liter V8 6- Speed Auto	4x2 Double Cab Ltd w/4.7-Liter V8 5- Speed Auto	4x2 Double Cab Ltd w/5.7-Liter V8 6- Speed Auto
Flooring - carpet	S	S	S	S	S	S	S	S	S	S	S	S
Cup holders - four front and two rear	S	S	S	S	S	S	S	S	S	S	S	S
Overhead console	S	S	S	S	S	S	S	S	S	S	S	S
Power points - two front	S	S	S	S	S	S	S	S	S	S	S	S
Rear power points	S	S	S	S	S	S	S	S	S	S	S	S
Optitron gauges	-	-	-	-	-	-	-	-	-	-	S	S
Speedometer, tripmeter, digital clock	S	S	S	S	S	S	S	S	S	S	S	S
Tachometer	S	S	S	S	S	S	S	S	S	S	S	S
Outside temperature gauge	S	S	S	S	S	S	S	S	S	S	S	S
Multi-information display with feature customization (current/average mpg, range, average speed, remote keyless entry system, power door locks, headlamp and illuminated-entry timer)	-	-	-	-	-	-	-	-	-	-	S	(S)
AM/FM CD with auxiliary audio jack and six speakers	S	-	S	-	S	-	S	-	S	-	-	-
AM/FM 6-CD changer with auxiliary audio jack and six speakers	0	S	0	S	0	S	0	S	0	S	-	-
JBL® AM/FM 6-disc in-dash CD changer with auxiliary audio jack, 10 speakers including subwoofer, 440W amplifier, Bluetooth® [6] wireless technology capability and steering wheel audio controls	-	0	-	0	-	0	-	0	-	0	S	S
Driver and passenger dual zone climate control with sync mode	S	S	S	S	S	S	S	S	S	S	-	-
Driver and passenger automatic dual zone climate control with sync mode	-	-	-	=	-	-	-	=	-	-	S	S
Second-row cooling/heating air ducts	S	S	S	S	S	S	S	S	S	S	S	S



<ul><li>not available</li><li>standard</li><li>optional</li><li>part of package</li></ul>	4x2 Double Cab Tundra w/4.0-Liter V6 5- Speed Auto	4x2 Double Cab SR5 w/4.0-Liter V6 5- Speed Auto	4x2 Double Cab Tundra w/4.7-Liter V8 5- Speed Auto	4x2 Double Cab SR5 w/4.7-Liter V8 5- Speed Auto	4x2 Double Cab Tundra w/5.7-Liter V8 6- Speed Auto	4x2 Double Cab SR5 w/5.7-Liter V8 6- Speed Auto	4x2 Double Cab Long Bed w/4.7- Liter V8 5- Speed Auto	4x2 Double Cab Long Bed SR5 w/4.7-Liter V8 5- Speed Auto	4x2 Double Cab Long Bed Tundra w/5.7-Liter V8 6- Speed Auto	4x2 Double Cab Long Bed SR5 w/5.7-Liter V8 6- Speed Auto	4x2 Double Cab Ltd w/4.7-Liter V8 5- Speed Auto	4x2 Double Cab Ltd w/5.7-Liter V8 6- Speed Auto
Power windows, door locks and remote keyless entry system	(S)	S	S	S	S	S	S	S	S	S	S	S
Illuminated entry system	S	S	S	S	S	S	S	S	S	S	S	S
Cruise control	S	S	S	S	S	S	S	S	S	S	S	S
Front and rear maplamps	S	S	S	S	S	S	S	S	S	S	S	S
Glove box/ashtray illumination	S	S	S	S	S	S	S	S	S	S	S	S
Ashtray and cigarette lighter	s	S	S	Ø	S	S	S	S	Ø	S	Ø	S
SAFETY												
Star Safety System <sup>TM</sup> - Vehicle Stability Control (VSC) [7] + Traction Control (TRAC), 4-wheel disc Anti-lock Brake System (ABS) with Electronic Brake- force Distribution (EBD) and Brake Assist [8]	S	S	S	S	S	S	S	S	S	S	S	S
3-point seatbelts in all seating positions	(S)	S	S	S	S	S	S	S	S	S	S	S
Emergency Locking Retractor (ELR) on driver's seatbelt, Automatic/Emergency Locking Retractors (ALR/ELR) on all passenger seatbelts	S	S	S	S	S	S	S	S	S	S	S	S
Driver and front passenger seatbelt pretensioners with force limiters	(S)	S	S	S	S	S	S	S	S	S	S	S
Driver and front outboard passenger airbags with Advanced Airbag System [9]	S	S	S	S	S	S	S	S	S	S	S	S
Driver and front outboard passenger seat-mounted side airbags and front and rear roll-sensing side curtain airbags (RSCA) [9]	S	S	S	S	S	S	S	(S)	S	S	S	S
Front passenger airbag cutoff switch	S	-	S	-	S	-	S	-	S	-	-	-
Child-protector rear door locks	S	S	S	S	S	S	S	S	S	S	S	S



<ul><li>not available</li><li>standard</li><li>optional</li><li>part of package</li></ul>	4x2 Double Cab Tundra w/4.0-Liter V6 5- Speed Auto	4x2 Double Cab SR5 w/4.0-Liter V6 5- Speed Auto	4x2 Double Cab Tundra w/4.7-Liter V8 5- Speed Auto	4x2 Double Cab SR5 w/4.7-Liter V8 5- Speed Auto	4x2 Double Cab Tundra w/5.7-Liter V8 6- Speed Auto	4x2 Double Cab SR5 w/5.7-Liter V8 6- Speed Auto	4x2 Double Cab Long Bed w/4.7- Liter V8 5- Speed Auto	4x2 Double Cab Long Bed SR5 w/4.7-Liter V8 5- Speed Auto	4x2 Double Cab Long Bed Tundra w/5.7-Liter V8 6- Speed Auto	4x2 Double Cab Long Bed SR5 w/5.7-Liter V8 6- Speed Auto	4x2 Double Cab Ltd w/4.7-Liter V8 5- Speed Auto	4x2 Double Cab Ltd w/5.7-Liter V8 6- Speed Auto
Child Restraint System (CRS) top tether anchors for center and passenger seats, passenger-side ISO-FIX anchor	S	-	S	-	S	-	S	-	S	-	-	-
Child Restraint System (CRS) top tether anchors for front passenger seat, passenger-side ISO-FIX anchor	-	S	-	S	-	S	-	S	-	S	S	S
Child Restraint System (CRS) top tether anchors for all rear seating positions, ISO-FIX anchors for rear outboard seating positions	S	S	S	S	S	S	S	S	S	S	S	S
Tire Pressure Monitor System [10]	(S)	S	S	S	(S)	S	8	S	S	S	S	S
Anti-theft alarm system	-	-	-	-	-	-	-	-	-	-	S	S
Engine immobilizer	-	-	S	S	(S)	S	S	S	S	S	S	S

#### Options\*



#### 4x2 Double Cab Options

18-in. styled steel wheels with P255/70R18 tires

18-in. alloy wheels with P275/65R18 tires

20-in. alloy wheels with P275/55R20 tires

AM/FM with 6-disc in-dash CD changer, auxiliary audio jack and six speakers

**JBL**® **AM/FM 6-disc in-dash CD changer** with auxiliary audio jack, 10 speakers including subwoofer, 440W amplifier, Bluetooth® [6] wireless technology capability and steering wheel audio controls

**DVD navigation system [11]** with backup camera [4], JBL® AM/FM 4-disc in-dash CD changer, auxiliary audio jack, 12 speakers, 440W-peak-output amplifier, Bluetooth® [6] wireless technology capability and steering wheel audio controls

Front and rear clearance sonar

**Auto-dimming rearview mirror** with HomeLink® [5] universal transceiver, compass and maplamps

**Daytime Running Lights (DRL)** 

Anti-theft alarm system

**Cloth bucket seats -** 4-way adjustable driver- and passenger-side, with adjustable headrests

Outside mirrors - power, heated, black

**Tow mirrors [1] - manual-extend, power adjustable, heated,** with turn signals (5.7 models only)

Grille surround - chrome

Front upper bumper cover - color-keyed

Mudguards, front and rear - black

Sliding rear window with privacy glass

Running boards - black

Deck rail system with four adjustable tie-down cleats

Rear under-seat storage box (not available with JBL audio)

#### **Cold Weather Package**

- Heavy-duty battery
- Heavy-duty starter
- Windshield wiper de-icer grid with timer

#### Sport Appearance Package (excludes tow equipment) [15] [16] [30]

- Color-keyed front and rear bumpers and grille surround
- Fog lamps
- Sliding rear window with privacy glass

#### TRD Off-Road Package [15] [16] [30]

- Off-road-tuned suspension
- Unique 18-in. alloy wheels with P275/65R18 tires BFGoodrich® tires
- Front tow hooks
- TRD Off-Road Package graphics
- Sliding rear window with privacy glass
- Rear-door privacy glass
- Fog lamps

#### **Memory Package**

- Power driver seat memory
- Outside mirrors memory
- Power tilt/telescopic steering wheel with memory (not available with tow mirrors)

vota Motor Sales, U.S.A. Inc



	4x2 Double Cab Tundra w/4.0- Liter V6 5-Speed Auto	4x2 Double Cab SR5 w/4.0- Liter V6 5-Speed Auto	4x2 Double Cab Tundra w/4.7- Liter V8 5-Speed Auto	4x2 Double Cab SR5 w/4.7- Liter V8 5-Speed Auto	4x2 Double Cab Tundra w/5.7- Liter V8 6-Speed Auto	4x2 Double Cab SR5 w/5.7- Liter V8 6-Speed Auto	4x2 Double Cab Long Bed w/4.7- Liter V8 5-Speed Auto	4x2 Double Cab Long Bed SR5 w/4.7- Liter V8 5-Speed Auto	4x2 Double Cab Long Bed Tundra w/5.7- Liter V8 6-Speed Auto	4x2 Double Cab Long Bed SR5 w/5.7- Liter V8 6-Speed Auto	4x2 Double Cab Ltd w/4.7- Liter V8 5-Speed Auto	4x2 Double Cab Ltd w/5.7- Liter V8 6-Speed Auto
MSRP**	\$24,715	\$26,105	\$24,860	\$26,850	\$26,050	\$28,110	\$25,790	\$27,180	\$27,040	\$28,440	\$34,460	\$35,710
Model Number	8215	8216	8239	8240	8241	8242	8243	8244	8245	8246	8250	8252
	MECHANICAL/PERFORMANCE											
4.0-liter DOHC 24-valve V6 with VVT-i, 236 hp @ 5200 rpm, 266 lbft. @ 4000 rpm	Standard NA											
4.7-liter DOHC 32-valve i-FORCE V8, with VVT-i, 276 hp @ 5400 rpm, 313 lbft. @ 3400 rpm	N	А	Stan	dard	N.	A	Standard		N	A	Standard	NA
5.7-liter DOHC 32-valve i-FORCE V8 with Dual VVT-i, 381 hp @ 5600 rpm, 401 lbft. @ 3600 rpm	NA				Stan	dard	ard NA		Standard		NA	Standard
5-speed electronically controlled transmission with intelligence (ECT-i), sequential shift mode and uphill/downhill shift logic		Stand	dard		N.	A	Standard		NA		Standard	NA
6-speed electronically controlled transmission with intelligence (ECT-i), sequential shift mode and uphill/downhill shift logic, TOW/HAUL mode		N.	Ą		Stan	Standard NA		Stan	dard	NA	Standard	
Suspension	Front inde	pendent co					stabilizer b d staggered					ar live axle
Brakes	Power-a	ssisted four Stability	-wheel Anti Control (V	-lock Brake SC) [7] + T	System (A raction Cor	BS) with E	ectronic Bra ) and Autor	ake-force D natic Limite	istribution ( d-Slip Diffe	EBD), Brak rential (Aut	ke Assist [8 to LSD)	], Vehicle
Steering					Rack-and-	-pinion hyd	raulic powe	r steering				
		EXT	ERIOR D	IMENSI	ONS (IN.)							
Overall height	75.8											
Overall width						79	.9					
Overall length	228.7					247		47.6		228.7		
Wheelbase	145.7							164	64.6		145.7	

\*\*2008 Manufacturer's Suggested Retail Price, excludes the Delivery, Processing and Handling Fee of \$660 for Cars and \$685 for Trucks, Vans and SUVs. (Historically, vehicle manufacturers and distributors have charged a separate fee for processing, handling and delivering vehicles to dealerships. Toyota's charge for these services is called the "Delivery, Processing and Handling Fee" and is based on the value of the processing, handling and delivering services Toyota provides as well as Toyota's overall pricing structure. Toyota may make a profit on the Delivery, Processing and Handling Fee). Excludes taxes, license, title and available or regionally required equipment. The Delivery, Processing and Handling Fee in AL, AR, FL, GA, LA, MS, NC, OK, SC and TX will be higher. Actual dealer price may vary. Pricing, specifications, standard features and available equipment are based on information available when this page was produced and are subject to change without notice.



					T	1	1					
	4x2 Double Cab Tundra w/4.0- Liter V6 5-Speed Auto	4x2 Double Cab SR5 w/4.0- Liter V6 5-Speed Auto	4x2 Double Cab Tundra w/4.7- Liter V8 5-Speed Auto	4x2 Double Cab SR5 w/4.7- Liter V8 5-Speed Auto	4x2 Double Cab Tundra w/5.7- Liter V8 6-Speed Auto	4x2 Double Cab SR5 w/5.7- Liter V8 6-Speed Auto	4x2 Double Cab Long Bed w/4.7- Liter V8 5-Speed Auto	4x2 Double Cab Long Bed SR5 w/4.7- Liter V8 5-Speed Auto	4x2 Double Cab Long Bed Tundra w/5.7- Liter V8 6-Speed Auto	4x2 Double Cab Long Bed SR5 w/5.7- Liter V8 6-Speed Auto	4x2 Double Cab Ltd w/4.7- Liter V8 5-Speed Auto	4x2 Double Cab Ltd w/5.7- Liter V8 6-Speed Auto
Inside bed length			78	3.7				97	7.6		78	3.7
Inside bed depth		22.2										
Inside bed width at tailgate		66.4										
Inside bed width between wheelwells												
Front/rear track		67.9/67.9										
Ground clearance		10.2										
Angle of approach/departure (degrees)		28/25 28/20 28/25										
Maximum load height 34.1												
		INT	ERIOR D	IMENSIC	ONS (IN.)							
Head room (front/rear)						40.2/	/38.7					
Leg room (front/rear)						42.5/	/34.7					
Shoulder room (front/rear)						66.6	/65.7					
Hip room (front/rear)						63.0/	62.6					
Maximum seating capacity	6	5	6	5	6	5	6	5	6		5	
		WE	IGHTS A	ND CAP	ACITIES				,			
Curb weight (lb.)	49	30	5090	5165	5145	5220	52	85	53	45	5180	5235
Maximum payload [17] (lb.)	14	70	1610	1535 [18]	1755	1680 [18]	15	15	16	55	1520	1665
Towing capacity [1] (lb.)	48	00	6700 8100 [21]		8600	10600 [25]	8000		105	500	8100	10600
Gross Vehicle Weight Rating (GVWR)	64	00	67	00	69	00	68	00	70	00	6700	6900
Fuel tank						26	5.4					
	TIRES AND WHEELS											



Туре	4x2 Double Cab Tundra w/4.0- Liter V6 5-Speed Auto 18-in.	4x2 Double Cab SR5 w/4.0- Liter V6 5-Speed Auto	4x2 Double Cab Tundra w/4.7- Liter V8 5-Speed Auto	4x2 Double Cab SR5 w/4.7- Liter V8 5-Speed Auto	4x2 Double Cab Tundra w/5.7- Liter V8 6-Speed Auto	4x2 Double Cab SR5 w/5.7- Liter V8 6-Speed Auto	4x2 Double Cab Long Bed w/4.7- Liter V8 5-Speed Auto	4x2 Double Cab Long Bed SR5 w/4.7- Liter V8 5-Speed Auto	4x2 Double Cab Long Bed Tundra w/5.7- Liter V8 6-Speed Auto 18-in.	4x2 Double Cab Long Bed SR5 w/5.7- Liter V8 6-Speed Auto	4x2 Double Cab Ltd w/4.7- Liter V8 5-Speed Auto	4x2 Double Cab Ltd w/5.7- Liter V8 6-Speed Auto
Туре	steel wheels with P255/70 R18 tires	styled steel wheels with P255/70 R18 tires	steel wheels with P255/70 R18 tires	styled steel wheels with P255/70 R18 tires	steel wheels with P255/70 R18 tires	styled steel wheels with P255/70 R18 tires	steel wheels with P255/70 R18 tires	styled steel wheels with P255/70 R18 tires	steel wheels with P255/70 R18 tires	styled steel wheels with P255/70 R18 tires	with P27	
Spare	18-in. spare with P255/70R18 tire											
	EPA MILEAGE ESTIMATES											
Miles per gallon (city/highway) [29]	15	/19	14/	17	14/	18	14/	17	14/	/18	14/17	14/18

# 2008 TUNDRA

## EXTERIOR ACCESSORIES



Ball Mounts \$29.00 Parts Only MSRP\*\*



Bed Rug Short Bed \$409.00 Regular Bed \$419.00 Long Bed \$434.00 Parts Only MSRP\*\*



Cargo Divider \$330.00 Installed MSRP\*



Deck Rail Systems w/4 Cleats Short/Regular Bed \$210.00 Long Bed \$220.00 Installed MSRP\*



Hood Protector \$165.00 Installed MSRP\*



Bed Extender \$320.00 Installed MSRP\*



Bedliner w/o Deck Rails Short/Regular Bed \$325.00 Long Bed \$355.00 Installed MSRP\*



Cargo Net Exterior \$49.00 Installed MSRP\*



Exhaust Tip 4.7L \$69.00 5.7L \$79.00 Installed MSRP\*



Locking Bike Fork Attachment \$95.00 Installed MSRP\*



Bed Mat Short/Regular Bed \$127.00 Long Bed \$137.00 Installed MSRP\*



Bedliner w/Deck Rails Short/Regular Bed \$345.00 Long Bed \$375.00 Installed MSRP\*



Carve 20" Alloy Wheel \$2,200.00 Installed MSRP\*



Front Skid Plate \$425.00 Installed MSRP\*



Mini Tie Down w/Hook (set of two)
\$45.00 Installed MSRP\*

# 2008 TUNDRA

## EXTERIOR ACCESSORIES



Spare Tire Lock \$73.00 Installed MSRP\*



Stepboards Brushed Stainless Steel Regular Cab \$475.00 Double Cab \$589.00 CrewMax \$589.00 Installed MSRP\*



Tow Hitch w/Wire Harness \$820.00 w/o Wire Harness \$485.00 Installed MSRP\*



Tube Steps Chrome \$519.00 Black \$475.00 Installed MSRP\*



Wheel Locks \$79.00 Installed MSRP\*



Convenience Package \$152.00 Installed MSRP\*

## These exterior accessories

 License Plate Frame Bracket

are also available:

## INTERIOR ACCESSORIES



All Weather Mats and Door Sill Protector Regular Cab \$94.00 Double Cab \$162.00 CrewMax \$214.00 Installed MSRP\*



All Weather Mats
Regular Cab \$55.00
Double/CrewMax \$99.00
Installed MSRP\*



Anodized Aluminum Shift Knob \$85.00 Installed MSRP\*



Auto Dimming Mirror \$280.00 Installed MSRP\*



Back-Up Camera w/Monitor \$695.00 Installed MSRP\*



Carpet Floor Mats w/Door Sill Protector Regular Cab \$111.00 Double Cab \$178.00 CrewMax \$181.00 Installed MSRP\*

2007 Toyota Motor Sales, U.S.A., Inc. Produce

# 2008 TUNDRA

## INTERIOR ACCESSORIES



Emergency Assistance Kit \$70.00 Installed MSRP\*



Molded Dash Applique by Superior Dash Regular Cab \$340.00 Double/CrewMax \$350.00 Installed MSRP\*



Sirius Satellite Radio \$449.00 Installed MSRP\*



Wireless Headphones \$82.00 Installed MSRP\*



C7 Convenience Package \$809.00 Installed MSRP\*



First Aid Kit \$29.00 Installed MSRP\*



Remote Engine Start \$529.00 Installed MSRP\*



Sport Pedal Stainless Steel \$85.00 Installed MSRP\*



XM Satellite Radio \$449.00 Installed MSRP\*



C8 Convenience Package 4.7L \$239.00 5.7L \$249.00 Installed MSRP\*



VIP Security Systems RS3200 Plus \$299.00 Installed MSRP\* Glass Breakage Sensor \$165.00 Installed MSRP\*



Seat Back Cargo Net \$64.00 Installed MSRP\*



Underseat Storage \$125.00 Installed MSRP\*



C5 Preferred Accessory Package \$828.00 Installed MSRP\*

#### Z1 ACCESSORY PACKAGE Carput Fluor Mats

- Door Sill Protector
- First Aid Kit
   License Plate Bracket
- Z1 Preferred Accessory Package

Regular Cab \$153.00 Double Cab \$220.00 CrewMax \$233.00

Installed MSRP\*

## 2008 TUNDRA

#### INTERIOR ACCESSORIES

# Z2 ACCESSORY PACKAGE All Weather Mats Door Sill Protector First Aid Kit License Plate Bracket

Z2 Preferred Accessory Package Regular Cab \$136.00 Double Cab \$204.00 CrewMax \$256.00 Installed MSRP\*

## PERFORMANCE PRODUCTS



TRD 22"X9" 5-Spoke Polished Forged Aluminum Alloy Wheel \$4,699.00 Installed MSRP\*



TRD High Performance Brake Kit \$2,895.00 Installed MSRP\*



TRD Rear Sway Bar \$299.00 Installed MSRP\*

## TRUCK SPECIALTY PRODUCTS

- · Ready Ramp
- Reese Weight Distribution Hitch Bar
- ShurTrax All Weather Traction
- Tekonsha Prodigy Brake Control System
- WeatherTech Front Floor Liner



TRD Cat-Back Exhaust System \$1,065.00 Installed MSRP\*



TRD Performance Air Filter \$90.00 Installed MSRP\*



TRD Forged Oil Cap \$45.00 Parts Only MSRP\*\*



TRD Performance
Air Intake
\$475.00 Parts Only MSRP\*\*

#### **Warranties / Disclaimers**



#### WARRANTIES

Basic: 36 months/36,000 miles (all components other than normal wear and maintenance items).

Powertrain: 60 months/60,000 miles (engine, transmission/transaxle, front-wheel drive, rear-wheel drive, seatbelts and

Rust-Through: 60 months/unlimited miles (corrosion perforation of sheet metal).

Federal Emission Coverage: Components under the federal emission defect warranty are covered for 36 months/36,000 miles and specified major emission control components are covered for 8 years/80,000 miles. Specified major emission control components under emission performance warranty are also covered for 8 years/80,000 miles. In addition, emission performance warranty is applicable for 24 months/24,000 miles in states and local jurisdictions that require a periodic EPA-approved inspection and maintenance program.

California Emission Control Coverage: In California and any other state that adopts California emission warranty provisions, performance warranty and defect warranty coverage is applicable for 36 months/50,000 miles, and specific control devices are covered for 7 years/70,000 miles.

Accessories: Warranty coverage is for 12 months, regardless of mileage. If the part or accessory is installed during the New Vehicle Limited Warranty period, coverage is for 12 months or the remainder of the applicable warranty coverage, whichever is greater, with the exception of car covers, which are covered for 12 months only.

You may be eligible for transportation assistance if it's necessary that your vehicle be kept overnight for repairs covered under warranty. Please see your authorized Toyota dealership for further details.

For complete details about Toyota's warranties, please visit www.toyota.com, refer to the applicable Owner's Warranty Information booklet or see your Toyota dealer.

In addition, there may be times when we will establish a special policy adjustment that will further defray repair costs. For details about the new vehicle limited warranty, see your Toyota dealer. And for complete details of Toyota's warranties, please refer to your Owner's Warranty.

#### **DISCLAIMERS**

All information in this eBrochure is based on data available at time of posting, is subject to change without notice and pertains specifically to continental U.S.A. vehicles only.

- [1] Before towing, confirm your vehicle and trailer are compatible, hooked up and loaded properly and that you have any necessary additional equipment. Do not exceed any Weight Ratings and follow all instructions in your Owner's Manual. The maximum you can tow depends on the total weight of any cargo, occupants and available equipment.
- [2] Not available with Sport Appearance Package.
- [3] Also available on 4x2 with TRD Off-Road Package. [4] Not available with Maximum Payload Package.
- [5] HomeLink® is a registered trademark of Johnson Controls, Inc.
- [6] The phones on this site have been tested for Bluetooth® compatibility with Toyota vehicles. Performance will vary based on phone software version, coverage and your wireless carrier. Phones are warranted by their manufacturer, not
- [7] Vehicle Stability Control (VSC) is an electronic system designed to help the driver maintain vehicle control under adverse conditions. It is not a substitute for safe driving practices. Factors including speed, road conditions and driver steering input can all affect whether VSC will be effective in preventing a loss of control. Please see your Owner's Manual for further details.
- [8] Brake Assist is designed to help the driver take full advantage of the benefits of ABS. It is not a substitute for safe driving practices. Braking effectiveness also depends on proper brake-system maintenance and tire and road conditions.

[9] All the airbag (AB) systems are Supplemental Restraint Systems. All ABs (if installed) are designed to inflate only under certain conditions and in certain types of severe collisions; frontal and knee ABs typically inflate in frontal collisions; side and side curtain ABs in side collisions; Roll-Sensing Curtain ABs at a severe tilt degree, roll or lateral G-force. In all other accidents, the ABs will not inflate. To decrease the risk of injury from an inflating AB, always wear seatbelts, sit upright in the middle of the seat as far back as possible and do not lean against the door. Do not put objects in front of an AB or around the seatback. Do not use a rearward-facing child seat in any front passenger seat. The force of an inflating AB may cause serious injury or death. See your Owner's Manual for further information/warnings.

- [10] The Toyota Tire Pressure Monitor alerts the driver when tire pressure is critically low. For optimal tire wear and performance, tire pressure should be checked regularly with a gauge; do not rely solely on the monitor system. See your Owner's Manual for details.
- [11] The navigation system is designed to assist in locating an address or point of interest. Discrepancies may be encountered between the system and your actual location. Road system changes may affect the accuracy of the information provided. Rely on your common sense to decide whether to follow a specified route. Detailed coverage not available in every city or roadway. Periodic updates available at an additional cost. See your Navigation System Owner's Manual for further details.
- [12] The backup camera does not provide a comprehensive view of the rear area of the vehicle. You should also look around outside your vehicle and use your mirrors to confirm rearward clearance. Cold weather will limit effectiveness and view may become cloudy.
- [13] Headphones are for passenger use only. Do not use while operating vehicle.
- [14] Long Bed models only, not available with tow equipment.
- [15] Not available on 4.0L models.
- [16] Not available on Long Bed models.
- [17] Payload is the GVWR minus curb weight and includes weight of occupants, optional equipment and cargo, limited by weight distribution. Payload is not the Vehicle Capacity Weight as defined by FMVSS 110, which will vary according to installed optional equipment.
- [18] When equipped with Sport Appearance Package, payload increases by 75 lbs.
- [19] With Maximum Payload Package.
- [20] When equipped with Sport Appearance Package, standard towing capacity decreases to 7000 lbs.
- [21] When equipped with Sport Appearance Package, standard towing capacity decreases to 6700 lbs.
- [22] When equipped with Sport Appearance Package, standard towing capacity decreases to 6400 lbs.
- [23] When equipped with Sport Appearance Package, standard towing capacity decreases to 8900 lbs.
- [24] When equipped with Sport Appearance Package, standard towing capacity decreases to 8700 lbs.
- [25] When equipped with Sport Appearance Package, standard towing capacity decreases to 8600 lbs.
- [26] When equipped with Sport Appearance Package, standard towing capacity decreases to 8300 lbs. [27] When equipped with Maximum Payload Package, standard towing capacity decreases to 8800 lbs.
- [28] When equipped with Maximum Payload Package, standard towing capacity decreases to 8600 lbs.
- [29] 2008 EPA-estimated mileage. For model year 2008, the EPA has revised the way the estimated fuel economy ratings are determined. Actual mileage will vary.
- [30] Not available on Tundra-grade models.

## **Helpful Links**



#### **BUYER TOOLS:**

**Competitive Comparison** 

http://www.toyota.com/compare

**Toyota Financial Services** 

www.toyotafinancial.com

**Payment Estimator** 

www.toyotafinancial.com/estimator/tfs/pe\_zip.jsp

**Find Local Specials** 

www.buyatoyota.com

Request a Quote

www.buyatoyota.com

Locate a Dealer

http://www.toyota.com/dealers

**Certified Used Vehicles** 

http://www.toyota.com/tcuv

Warranty Info.

www.toyotaownersonline.com/warranty

**OWNER TOOLS:** 

**Toyota Owner Resources** 

www.toyotaownersonline.com

**Vehicle Reference Guides** 

http://prg.toyotapartsandservice.com/

**Maintenance Guides** 

http://smg.toyotapartsandservice.com/owners.php

**Toyota Service** 

http://www.toyotaownersonline/service

**Car Care Tips** 

http://www.toyotaownersonline.com/parts-s-service/carcaretips.html

**Driver Tips** 

http://www.toyotaownersonline/tips

**Genuine Toyota Parts** 

http://www.toyotaownersonline/parts

**Do-It-Yourself Help** 

http://www.toyotaownersonline.com/diy

**GENERAL INFORMATION:** 

**Toyota News** 

http://www.toyota.com/news

**Toyota Motorsports** 

http://www.toyota.com/motorsports

**Toyota NASCAR Racing** 

http://www.toyota.com/pitpass

**Toyota Community** 

http://toyota.edmunds.com/community

**Toyota Events** 

http://www.toyota.com/events

**Future Concept Vehicles** 

http://www.toyota.com/future

**Community Care** 

http://www.toyota.com/community


QUESTIONS:

**FAQs** 

http://www.toyota.com/FAQ

**Contact Toyota** 

http://www.toyota.com/contact



#### **Model Overview**









	4x2 CrewMax Tundra w/4.7-Liter V8 5-Speed Auto	4x2 CrewMax SR5 w/4.7-Liter V8 5-Speed Auto	4x2 CrewMax Tundra w/5.7-Liter V8 6-Speed Auto	4x2 CrewMax SR5 w/5.7-Liter V8 6-Speed Auto	4x2 CrewMax Ltd w/4.7- Liter V8 5-Speed Auto	4x2 CrewMax Ltd w/5.7- Liter V8 6-Speed Auto
MSRP**	\$27,685	\$29,675	\$28,875	\$30,935	\$37,760	\$39,010
MPG City/Highway***	14/17	14/17	14/18	14/18	14/17	14/18
Seating	6	5	6	5	5	5

#### **EXTERIOR COLOR OPTIONS\***

	_		
Black	Super White	Blue Streak Metallic	
Salsa Red Pearl	Slate Metallic		
Silver Sky Metallic	Radiant Red		
Pyrite Mica	Desert Sand Mica		
Nautical Blue Metallic	Timberland Mica		

#### INTERIOR COLOR OPTIONS\*

Graphite Fabric	1 1
Black Fabric	
Sand Beige Fabric	
Graphite Leather	
Red Rock	2000

Leather



\*This vehicle eBrochure is designed to identify vehicles commonly available in your area. If you would prefer to purchase a vehicle with no options or additional options, please contact your local dealer to check for current availability or the possibility of placing an order for such a vehicle.

\*\*2008 Manufacturer's Suggested Retail Price, excludes the Delivery, Processing and Handling Fee of \$660 for Cars and \$685 for Trucks, Vans and SUVs. (Historically, vehicle manufacturers and distributors have charged a separate fee for processing, handling and delivering vehicles to dealerships. Toyota's charge for these services is called the "Delivery, Processing and Handling Fee" and is based on the value of the processing, handling and delivery services Toyota provides as well as Toyota's overall pricing structure. Toyota may make a profit on the Delivery, Processing and Handling Fee i) Excludes taxes, license, title and available or regionally required equipment. The Delivery, Processing and Handling Fee in AL, AR, FL, GA, LA, MS, NC, OK, SC and TX will be higher. Actual dealer price may vary. Pricing, specifications, standard features and available equipment are based on information available when this page was produced and are subject to change without notice.

\*\*\* 2008 EPA-estimated mileage. For model year 2008, the EPA has revised the way the estimated fuel economy rating is determined. Actual mileage will vary.



<ul><li>not available</li><li>s standard</li><li>o optional</li><li>p part of package</li></ul>	4x2 CrewMax Tundra w/4.7-Liter V8 5-Speed Auto	4x2 CrewMax SR5 w/4.7-Liter V8 5-Speed Auto	4x2 CrewMax Tundra w/5.7-Liter V8 6-Speed Auto	4x2 CrewMax SR5 w/5.7-Liter V8 6-Speed Auto	4x2 CrewMax Ltd w/4.7-Liter V8 5-Speed Auto	4x2 CrewMax Ltd w/5.7-Liter V8 6-Speed Auto
MSRP**	\$27,685	\$29,675	\$28,875	\$30,935	\$37,760	\$39,010
Model Number	8259	8260	8261	8262	8270	8272
		EXT	ERIOR			
Automatic Limited-Slip Differential (Auto LSD)	S	S	S	S	S	S
Front bumper - chrome steel	S	S	S	S	-	-
Front bumper - color-keyed resin	-	-	-	-	S	S
Rear bumper - chrome steel	(S)	S	S	S	S	S
Grille surround - matte black	S	-	S	-	-	-
Grille surround - chrome	0	S	0	S	S	S
Grille - black	S	S	S	S	-	-
Grille - silver matte finish	-	-	-	-	S	S
Front upper bumper cover - black	S	-	S	-	-	-
Front upper bumper cover - color-keyed	0	S	0	S	S	S
Door handles - black	S	S	S	S	-	-
Door handles - chrome	-	-	-	-	S	S
Tailgate handle - black	(S)	S	S	S	S	S
Outside mirrors - power, black	S	-	S	-	-	-
Outside mirrors - power, heated, black	0	S	0	S	-	-
Outside mirrors - power, retractable, heated, auto-dimming with turn signal, chrome, and puddle lamps	-	-	-	-	S	S

\*\*2008 Manufacturer's Suggested Retail Price, excludes the Delivery, Processing and Handling Fee of \$660 for Cars and \$685 for Trucks, Vans and SUVs. (Historically, vehicle manufacturers and distributors have charged a separate fee for processing, handling and delivering vehicles to dealerships. Toyota's charge for these services is called the "Delivery, Processing and Handling Fee" and is based on the value of the processing, handling and delivery services Toyota provides as well as Toyota's overall pricing structure. Toyota may make a profit on the Delivery, Processing and Handling Fee i) Excludes taxes, license, title and available or regionally required equipment. The Delivery, Processing and Handling Fee in AL, AR, FL, GA, LA, MS, NC, OK, SC and TX will be higher. Actual dealer price may vary. Pricing, specifications, standard features and available equipment are based on information available when this page was produced and are subject to change without notice.



<ul><li>not available</li><li>standard</li><li>optional</li><li>part of package</li></ul>	4x2 CrewMax Tundra w/4.7-Liter V8 5-Speed Auto	4x2 CrewMax SR5 w/4.7-Liter V8 5-Speed Auto	4x2 CrewMax Tundra w/5.7-Liter V8 6-Speed Auto	4x2 CrewMax SR5 w/5.7-Liter V8 6-Speed Auto	4x2 CrewMax Ltd w/4.7-Liter V8 5-Speed Auto	4x2 CrewMax Ltd w/5.7-Liter V8 6-Speed Auto
Tow mirrors [1] - manual-extend, power-adjustable, heated, with turn signals	-	-	0	0	-	0
Rear glass - fixed, High Solar Energy- Absorbing (HSEA)	S	-	S	-	-	-
Rear glass - vertical power, sliding, privacy glass, defroster	S	S	S	S	S	S
Rear door - privacy glass	S	S	S	S	S	S
Mudguards	0	S	0	S	S	S
Fog lamps	0	O P	0	O P	S	S
Easy Lower and Lift Tailgate	S	S	S	S	S	S
Deck Rail System with four adjustable tie- down cleats	0	0	0	0	S	S
Rail caps	S	S	S	S	S	S
V8 Tow Package [1] - Heavy-duty tow hitch receiver, 7-pin connector, trailer brake controller prewire, supplemental transmission cooler, 4.100 rear axle ratio	0	<b>S</b> [2]	-	-	S	-
V8 Tow Package [1] - Heavy-duty tow hitch receiver, 7-pin connector, trailer brake controller prewire, supplemental transmission cooler, TOW/HAUL mode, transmission temperature gauge, 4.300 rear axle ratio	-	-	0	<b>S</b> [2]	-	(8)
		INT	ERIOR			
Front 40/20/40 split-and-fold bench seat with 4-way adjustable driver and passenger seats	S	-	S	-	-	-
Bucket seats with passenger-side fold-flat	0	S	0	S	S	S
Driver-side and passenger-side 4-way adjustable seats	S	-	S	-	-	-
Driver-side power 8-way adjustable, passenger-side 4-way adjustable seats	-	S	-	S	-	-
Fabric - SR5	S	S	S	S	-	-



4x2 CrewMax Tundra w/4.7-Liter V8 5-Speed Auto	4x2 CrewMax SR5 w/4.7-Liter V8 5-Speed Auto	4x2 CrewMax Tundra w/5.7-Liter V8 6-Speed Auto	4x2 CrewMax SR5 w/5.7-Liter V8 6-Speed Auto	4x2 CrewMax Ltd w/4.7-Liter V8 5-Speed Auto	4x2 CrewMax Ltd w/5.7-Liter V8 6-Speed Auto
-	<del>-</del>	<del>-</del>	-	S	S
-	-	-	-	S	S
-	-	-	-	8	S
S	S	S	S	S	S
-	S	-	S	S	S
S	S	S	S	S	S
S	S	S	S	S	S
S	-	S	-	-	-
0	S	0	S	S	S
0	S	0	S	S	S
S	-	S	-	-	-
-	S	-	S	S	S
S	S	S	S	-	-
0	0	0	0	S	S
S	-	S	-	-	-
S	S	S	S	-	-
S	S	S	S	S	S
S	S	S	S	S	S
	w/4.7-Liter V8 5-Speed Auto	w/4.7-Liter V8 5-Speed Auto       w/4.7-Liter V8 5-Speed Auto         -       -         -       -         S       S         S       S         S       S         S       S         S       S         S       -         O       S         S       -         S       S         S       S         S       S         S       S         S       S         S       S         S       S         S       S         S       S         S       S	w/4.7-Liter V8 5-Speed Auto         w/4.7-Liter V8 5-Speed Auto         w/5.7-Liter V8 6-Speed Auto           -         -         -         -           -         -         -         -           -         -         -         -           S         S         S         -           S         S         S         S           S         S         S         S           S         S         S         S           S         S         S         S           O         S         O         O           S         -         S         O           S         -         S         O           O         S         O         O           S         S         S         S           S         S         S         S           S         S         S         S           S         S         S         S           S         S         S         S           S         S         S         S           S         S         S         S           S         S         S         S	w/4.7-Liter V8 5-Speed Auto         w/4.7-Liter V8 6-Speed Auto         w/5.7-Liter V8 6-Speed Auto           -         -         -         -           -         -         -         -           -         -         -         -           S         S         S         S           -         S         -         S           S         S         S         S           S         S         S         S           S         S         S         S           S         S         S         S           S         S         S         S           S         S         S         S           S         S         S         S           S         S         S         S           S         S         S         S           S         S         S         S           S         S         S         S           S         S         S         S           S         S         S         S           S         S         S         S           S         S         S         S	w/4.7-Liter V8 5-Speed Auto         w/4.7-Liter V8 6-Speed Auto         w/5.7-Liter V8 6-Speed Auto         w/4.7-Liter V8 5-Speed Auto           -



<ul><li>not available</li><li>standard</li><li>optional</li><li>part of package</li></ul>	4x2 CrewMax Tundra w/4.7-Liter V8 5-Speed Auto	4x2 CrewMax SR5 w/4.7-Liter V8 5-Speed Auto	4x2 CrewMax Tundra w/5.7-Liter V8 6-Speed Auto	4x2 CrewMax SR5 w/5.7-Liter V8 6-Speed Auto	4x2 CrewMax Ltd w/4.7-Liter V8 5-Speed Auto	4x2 CrewMax Ltd w/5.7-Liter V8 6-Speed Auto
Cup holders - four front and two rear	S	S	S	S	S	S
Overhead console	S	S	S	S	S	S
Power points - two front	S	S	S	S	S	S
Rear power points	S	S	S	S	S	S
Optitron gauges	-	-	-	-	S	S
Speedometer, tripmeter, digital clock	S	S	S	S	S	S
Tachometer	S	S	S	S	S	S
Outside temperature gauge	S	S	S	S	S	S
Multi-information display with feature customization (current/average mpg, range, average speed, remote keyless entry system, power door locks, headlamp and illuminated-entry timer)	-	-	-	-	S	S
AM/FM CD with auxiliary audio jack and six speakers	S	-	S	-	-	-
AM/FM 6-CD changer with auxiliary audio jack and six speakers	0	S	0	S	-	-
JBL® AM/FM 6-disc in-dash CD changer with auxiliary audio jack, 12 speakers including subwoofer, 440W amplifier, Bluetooth® [6] wireless technology capability and steering wheel audio controls	-	0	-	0	(8)	(8)
Driver and passenger dual zone climate control with sync mode	S	S	S	S	-	-
Driver and passenger automatic dual zone climate control with sync mode	-	-	-	-	S	S
Second-row cooling/heating air ducts	S	S	S	S	S	S
Power windows, door locks and remote keyless entry system	S	S	S	S	S	S
Illuminated entry system	S	S	S	S	S	S



<ul><li>not available</li><li>standard</li><li>optional</li><li>part of package</li></ul>	4x2 CrewMax Tundra w/4.7-Liter V8 5-Speed Auto	4x2 CrewMax SR5 w/4.7-Liter V8 5-Speed Auto	4x2 CrewMax Tundra w/5.7-Liter V8 6-Speed Auto	4x2 CrewMax SR5 w/5.7-Liter V8 6-Speed Auto	4x2 CrewMax Ltd w/4.7-Liter V8 5-Speed Auto	4x2 CrewMax Ltd w/5.7-Liter V8 6-Speed Auto
Cruise control	S	S	S	S	S	(8)
Front and rear maplamps	S	S	S	S	(8)	(8)
Glove box/ashtray illumination	S	S	S	S	(S)	(S)
Ashtray and cigarette lighter	S	S	S	S	(S)	(S)
		SA	FETY			
Star Safety System TM - Vehicle Stability Control (VSC) [7] + Traction Control (TRAC), 4-wheel disc Anti-lock Brake System (ABS) with Electronic Brake-force Distribution (EBD) and Brake Assist [8]	(S)	8	8	8	S	S
3-point seatbelts in all seating positions	S	S	S	S	S	S
Emergency Locking Retractor (ELR) on driver's seatbelt, Automatic/Emergency Locking Retractors (ALR/ELR) on all passenger seatbelts	8	8	8	8	S	(8)
Driver and front passenger seatbelt pretensioners with force limiters	S	S	S	S	S	S
Driver and front outboard passenger airbags with Advanced Airbag System [9]	S	S	S	S	S	(8)
Driver and front outboard passenger seat- mounted side airbags and front and rear roll-sensing side curtain airbags (RSCA) [9]	S	S	S	S	S	S
Front passenger airbag cutoff switch	S	-	S	-	-	-
Child-protector rear door locks	S	S	S	S	S	(8)
Child Restraint System (CRS) top tether anchors for center and passenger seats, passenger-side ISO-FIX anchor	S	-	S	-	-	-
Child Restraint System (CRS) top tether anchors for front passenger seat, passenger-side ISO-FIX anchor	-	S	-	S	S	S
Child Restraint System (CRS) top tether anchors for all rear seating positions, ISO-FIX anchors for rear outboard seating positions	S	S	S	S	S	S



<ul><li>not available</li><li>standard</li><li>optional</li><li>part of package</li></ul>	4x2 CrewMax Tundra w/4.7-Liter V8 5-Speed Auto	4x2 CrewMax SR5 w/4.7-Liter V8 5-Speed Auto	4x2 CrewMax Tundra w/5.7-Liter V8 6-Speed Auto	4x2 CrewMax SR5 w/5.7-Liter V8 6-Speed Auto	4x2 CrewMax Ltd w/4.7-Liter V8 5-Speed Auto	4x2 CrewMax Ltd w/5.7-Liter V8 6-Speed Auto
Tire Pressure Monitor System [10]	S	S	S	S	S	S
Anti-theft alarm system	-	0	-	0	S	S
Engine immobilizer	S	S	S	S	S	(S)

#### **Options\***



#### 4x2 CrewMax Options

18-in. styled steel wheels with P255/70R18 tires

18-in. alloy wheels with P275/65R18 tires

20-in. alloy wheels with P275/55R20 tires

AM/FM 6-disc in-dash CD changer, auxiliary audio jack and six speakers

**JBL**® **AM/FM** 6-disc in-dash CD changer, auxiliary audio jack, 12 speakers, 440W-peak -output amplifier, Bluetooth® [6] wireless technology capability and steering wheel audio controls

**DVD navigation system [11]** with backup camera [12], JBL® AM/FM 4-disc in-dash CD changer, auxiliary audio jack, 12 speakers, 440W-peak-output amplifier, Bluetooth® [6] wireless technology capability and steering wheel audio controls

Rear-seat DVD entertainment system with rear audio system, dual wireless headphones [13], wireless remote and 115V AC outlet

Front and rear clearance sonar

**Auto-dimming rearview mirror** with HomeLink® [5] universal transceiver, compass and maplamps

**Daytime Running Lights (DRL)** 

Anti-theft alarm system

**Cloth bucket seats** 4-way adjustable driver- and passenger-side, with adjustable headrests

Outside mirrors - power, heated, black

**Tow mirrors [1] - manual-extend, power-adjustable, heated,** with turn signals (5.7L models only)

Grille surround - chrome

Front upper bumper cover - color-keyed

Mudguards, front and rear - black

Running boards - black

Power tilt/slide moonroof with sunshade

Deck rail system with four adjustable tie-down cleats

#### 4x2 CrewMax Packages

#### **Cold Weather Package**

- Heavy-duty battery
- Heavy-duty starter
- Windshield wiper de-icer grid with timer

#### TRD Off-Road Package [30]

- Off-road-tuned suspension
- Unique 18-in. alloy wheels
- P275/65R18 BFGoodrich® tires
- Front tow hooks
- Fog lamps
- TRD Off-Road Package graphics
- Sliding rear window with privacy glass
- Rear-door privacy glass

### **Specifications**



	4x2 CrewMax Tundra w/4.7-Liter V8 5-Speed Auto	4x2 CrewMax SR5 w/4.7-Liter V8 5- Speed Auto	4x2 CrewMax Tundra w/5.7-Liter V8 6-Speed Auto	4x2 CrewMax SR5 w/5.7-Liter V8 6- Speed Auto	4x2 CrewMax Ltd w/4.7-Liter V8 5- Speed Auto	4x2 CrewMax Ltd w/5.7-Liter V8 6- Speed Auto	
MSRP**	\$27,685	\$29,675	\$28,875	\$30,935	\$37,760	\$39,010	
Model Number	8259	8260	8261	8262	8270	8272	
	MEC	HANICAL/PERFC	RMANCE				
4.7-liter DOHC 32-valve i-FORCE V8 with VVT-i 276 hp @ 5400 rpm, 313 lbft. @ 3400 rpm	Stan	dard	N	IA	Standard	NA	
5.7-liter DOHC 32-valve i-FORCE V8, with Dual VVT-i, 381 hp @ 5600 rpm, 401 lbft. @ 3600 rpm	N	A	Stan	dard	NA	Standard	
5-speed electronically controlled transmission with intelligence (ECT-i), sequential shift mode and uphill/downhill shift logic	Stan	dard	N	IA	Standard	NA	
6-speed electronically controlled transmission with intelligence (ECT-i), sequential shift mode and uphill/downhill shift logic, TOW/HAUL mode	NA		Standard		NA	Standard	
Suspension	Front independent coil-spring double-wishbone with stabilizer bar and low-pressure nitrogen gas shocks; rear live axle with trapezoidal multi-leaf rear suspension and staggered low-pressure nitrogen gas shocks						
Brakes				lectronic Brake-force D c) and Automatic Limite			
Steering			Rack-and-pinion hyd	raulic power steering			
	EXT	ERIOR DIMENSI	ONS (IN.)				
Overall height			75	5.6			
Overall width			79	9.9			
Overall length			22	8.7			
Wheelbase	145.7						
Inside bed length	66.7						
Inside bed depth	22.2						
Inside bed width at tailgate	66.4						
Inside bed width between wheelwells			5	60			
Front/rear track			67.9	/67.9			

\*\*2008 Manufacturer's Suggested Retail Price, excludes the Delivery, Processing and Handling Fee of \$660 for Cars and \$685 for Trucks, Vans and SUVs. (Historically, vehicle manufacturers and distributors have charged a separate fee for processing, handling and delivering vehicles to dealerships. Toyota's charge for these services is called the "Delivery, Processing and Handling Fee" and is based on the value of the processing, handling and delivering services Toyota provides as well as Toyota's overall pricing structure. Toyota may make a profit on the Delivery, Processing and Handling Fee). Excludes taxes, license, title and available or regionally required equipment. The Delivery, Processing and Handling Fee in AL, AR, FL, GA, LA, MS, NC, OK, SC and TX will be higher. Actual dealer price may vary. Pricing, specifications, standard features and available equipment are based on information available when this page was produced and are subject to change without notice.

## **Specifications**



Miles per gallon (city/highway) [29]	14	/17	14/	18	14/17	14/18			
	EP	A MILEAGE EST	MATES						
Spare			18-in. spare with	P255/70R18 tire					
Туре	18-in. steel wheels with P255/70R18 wheels with P255/70R18 tires P255/70R18 tires 18-in. styled steel wheels with P255/70R18 tires 18-in. styled steel wheels with P275/65R18 tires 18-in. styled steel wheels with P275/65R18 tires 18-in. styled steel wheels with P275/65R18 tires					rith P275/65R18 tires			
		TIRES AND WHE	ELS						
Fuel tank (gal.)			26	.4					
Gross Vehicle Weight Rating (GVWR) (lb.)	68	300	70	00	6800	7000			
Towing Capacity [1]	6500	8000	8400	10400	8000	10400			
Maximum payload [17] (lb.)	1545	1470	1680	1605	1450	1585			
Curb weight (lb.)	5255	5330	5320	5395	5350	5415			
	WE	IGHTS AND CAP	ACITIES						
Maximum seating capacity	6	5	6		5				
Hip room (front/rear)		63.0/62.6							
Shoulder room (front/rear)			66.6/	65.4					
Leg room (front/rear)			42.5/	44.5					
Head room (front/rear)			40.2/	38.7					
	INT	ERIOR DIMENSION	ONS (IN.)						
Maximum load height			33	.7					
Angle of approach/departure (degrees)			28/	25					
Ground clearance		10							
	4x2 CrewMax Tundra w/4.7-Liter V8 5-Speed Auto	4x2 CrewMax SR5 w/4.7-Liter V8 5- Speed Auto	4x2 CrewMax Tundra w/5.7-Liter V8 6-Speed Auto	4x2 CrewMax SR5 w/5.7-Liter V8 6- Speed Auto	4x2 CrewMax Ltd w/4.7-Liter V8 5- Speed Auto	4x2 CrewMax Ltd w/5.7-Liter V8 6- Speed Auto			

2007 Toyota Motor Sales, U.S.A., Inc. Produced 10.15.07

## 2008 TUNDRA

## EXTERIOR ACCESSORIES



Ball Mounts \$29.00 Parts Only MSRP\*\*



Bed Rug Short Bed \$409.00 Regular Bed \$419.00 Long Bed \$434.00 Parts Only MSRP\*\*



Cargo Divider \$330.00 Installed MSRP\*



Deck Rail Systems w/4 Cleats Short/Regular Bed \$210.00 Long Bed \$220.00 Installed MSRP\*



Hood Protector \$165.00 Installed MSRP\*



Bed Extender \$320.00 Installed MSRP\*



Bedliner w/o Deck Rails Short/Regular Bed \$325.00 Long Bed \$355.00 Installed MSRP\*



Cargo Net Exterior \$49.00 Installed MSRP\*



Exhaust Tip 4.7L \$69.00 5.7L \$79.00 Installed MSRP\*



Locking Bike Fork Attachment \$95.00 Installed MSRP\*



Bed Mat Short/Regular Bed \$127.00 Long Bed \$137.00 Installed MSRP\*



Bedliner w/Deck Rails Short/Regular Bed \$345.00 Long Bed \$375.00 Installed MSRP\*



Carve 20" Alloy Wheel \$2,200.00 Installed MSRP\*



Front Skid Plate \$425.00 Installed MSRP\*



Mini Tie Down w/Hook (set of two) \$45.00 Installed MSRP\*

## 2008 TUNDRA

## EXTERIOR ACCESSORIES



Spare Tire Lock \$73.00 Installed MSRP\*



Stepboards Brushed Stainless Steel Regular Cab \$475.00 Double Cab \$589.00 CrewMax \$589.00 Installed MSRP\*



Tow Hitch w/Wire Harness \$820.00 w/o Wire Harness \$485.00 Installed MSRP\*



Tube Steps Chrome \$519.00 Black \$475.00 Installed MSRP\*



Wheel Locks \$79.00 Installed MSRP\*



Convenience Package \$152.00 Installed MSRP\*

## These exterior accessories

 License Plate Frame Bracket

are also available:

## INTERIOR ACCESSORIES



All Weather Mats and Door Sill Protector Regular Cab \$94.00 Double Cab \$162.00 CrewMax \$214.00 Installed MSRP\*



All Weather Mats
Regular Cab \$55.00
Double/CrewMax \$99.00
Installed MSRP\*



Anodized Aluminum Shift Knob \$85.00 Installed MSRP\*



Auto Dimming Mirror \$280.00 Installed MSRP\*



Back-Up Camera w/Monitor \$695.00 Installed MSRP\*



Carpet Floor Mats w/Door Sill Protector Regular Cab \$111.00 Double Cab \$178.00 CrewMax \$181.00 Installed MSRP\*

2007 Toyota Motor Sales, U.S.A., Inc. Produce

## 2008 TUNDRA

## INTERIOR ACCESSORIES



Emergency Assistance Kit \$70.00 Installed MSRP\*



Molded Dash Applique by Superior Dash Regular Cab \$340.00 Double/CrewMax \$350.00 Installed MSRP\*



Sirius Satellite Radio \$449.00 Installed MSRP\*



Wireless Headphones \$82.00 Installed MSRP\*



C7 Convenience Package \$809.00 Installed MSRP\*



First Aid Kit \$29.00 Installed MSRP\*



Remote Engine Start \$529.00 Installed MSRP\*



Sport Pedal Stainless Steel \$85.00 Installed MSRP\*



XM Satellite Radio \$449.00 Installed MSRP\*



C8 Convenience Package 4.7L \$239.00 5.7L \$249.00 Installed MSRP\*



VIP Security Systems RS3200 Plus \$299.00 Installed MSRP\* Glass Breakage Sensor \$165.00 Installed MSRP\*



Seat Back Cargo Net \$64.00 Installed MSRP\*



Underseat Storage \$125.00 Installed MSRP\*



C5 Preferred Accessory Package \$828.00 Installed MSRP\*

## Z1 ACCESSORY PACKAGE Carpet Floor Mats Door Sill Protector

First Aid Kit
License Plate Bracket

Z1 Preferred Accessory Package Regular Cab \$153.00 Double Cab \$220.00 CrewMax \$233.00 Installed MSRP\*

## 2008 TUNDRA

#### INTERIOR ACCESSORIES

# Z2 ACCESSORY PACKAGE All Weather Mats Door Sill Protector First Aid Kit License Plate Bracket

Z2 Preferred Accessory Package Regular Cab \$136.00 Double Cab \$204.00 CrewMax \$256.00 Installed MSRP\*

## PERFORMANCE PRODUCTS



TRD 22"X9" 5-Spoke Polished Forged Aluminum Alloy Wheel \$4,699.00 Installed MSRP\*



TRD High Performance Brake Kit \$2,895.00 Installed MSRP\*



TRD Rear Sway Bar \$299.00 Installed MSRP\*

## TRUCK SPECIALTY PRODUCTS

- · Ready Ramp
- Reese Weight Distribution Hitch Bar
- ShurTrax All Weather Traction
- Tekonsha Prodigy Brake Control System
- WeatherTech Front Floor Liner



TRD Cat-Back Exhaust System \$1,065.00 Installed MSRP\*



TRD Performance Air Filter \$90.00 Installed MSRP\*



TRD Forged Oil Cap \$45.00 Parts Only MSRP\*\*



TRD Performance
Air Intake
\$475.00 Parts Only MSRP\*\*

#### **Warranties / Disclaimers**



#### WARRANTIES

Basic: 36 months/36,000 miles (all components other than normal wear and maintenance items).

Powertrain: 60 months/60,000 miles (engine, transmission/transaxle, front-wheel drive, rear-wheel drive, seatbelts and airhans)

Rust-Through: 60 months/unlimited miles (corrosion perforation of sheet metal).

Federal Emission Coverage: Components under the federal emission defect warranty are covered for 36 months/36,000 miles and specified major emission control components are covered for 8 years/80,000 miles. Specified major emission control components under emission performance warranty are also covered for 8 years/80,000 miles. In addition, emission performance warranty is applicable for 24 months/24,000 miles in states and local jurisdictions that require a periodic EPA-approved inspection and maintenance program.

California Emission Control Coverage: In California and any other state that adopts California emission warranty provisions, performance warranty and defect warranty coverage is applicable for 36 months/50,000 miles, and specific control devices are covered for 7 years/70,000 miles.

**Accessories:** Warranty coverage is for 12 months, regardless of mileage. If the part or accessory is installed during the New Vehicle Limited Warranty period, coverage is for 12 months or the remainder of the applicable warranty coverage, whichever is greater, with the exception of car covers, which are covered for 12 months only.

You may be eligible for transportation assistance if it's necessary that your vehicle be kept overnight for repairs covered under warranty. Please see your authorized Toyota dealership for further details.

For complete details about Toyota's warranties, please visit www.toyota.com, refer to the applicable Owner's Warranty Information booklet or see your Toyota dealer.

In addition, there may be times when we will establish a special policy adjustment that will further defray repair costs. For details about the new vehicle limited warranty, see your Toyota dealer. And for complete details of Toyota's warranties, please refer to your Owner's Warranty.

#### **DISCLAIMERS**

All information in this eBrochure is based on data available at time of posting, is subject to change without notice and pertains specifically to continental U.S.A. vehicles only.

- [1] Before towing, confirm your vehicle and trailer are compatible, hooked up and loaded properly and that you have any necessary additional equipment. Do not exceed any Weight Ratings and follow all instructions in your Owner's Manual. The maximum you can tow depends on the total weight of any cargo, occupants and available equipment.
- [2] Not available with Sport Appearance Package.
- [3] Also available on 4x2 with TRD Off-Road Package.
- [4] Not available with Maximum Payload Package.
- [5] HomeLink® is a registered trademark of Johnson Controls, Inc.
- [6] The phones on this site have been tested for Bluetooth® compatibility with Toyota vehicles. Performance will vary based on phone software version, coverage and your wireless carrier. Phones are warranted by their manufacturer, not Toyota.
- [7] Vehicle Stability Control (VSC) is an electronic system designed to help the driver maintain vehicle control under adverse conditions. It is not a substitute for safe driving practices. Factors including speed, road conditions and driver steering input can all affect whether VSC will be effective in preventing a loss of control. Please see your Owner's Manual for further details.
- [8] Brake Assist is designed to help the driver take full advantage of the benefits of ABS. It is not a substitute for safe driving practices. Braking effectiveness also depends on proper brake-system maintenance and tire and road conditions.

[9] All the airbag (AB) systems are Supplemental Restraint Systems. All ABs (if installed) are designed to inflate only under certain conditions and in certain types of severe collisions: frontal and knee ABs typically inflate in frontal collisions; side and side curtain ABs in side collisions; Roll-Sensing Curtain ABs at a severe tilt degree, roll or lateral G-force. In all other accidents, the ABs will not inflate. To decrease the risk of injury from an inflating AB, always wear seatbelts, sit upright in the middle of the seat as far back as possible and do not lean against the door. Do not put objects in front of an AB or around the seatback. Do not use a rearward-facing child seat in any front passenger seat. The force of an inflating AB may cause serious injury or death. See your Owner's Manual for further information/warnings.

- [10] The Toyota Tire Pressure Monitor alerts the driver when tire pressure is critically low. For optimal tire wear and performance, tire pressure should be checked regularly with a gauge; do not rely solely on the monitor system. See your Owner's Manual for details.
- [11] The navigation system is designed to assist in locating an address or point of interest. Discrepancies may be encountered between the system and your actual location. Road system changes may affect the accuracy of the information provided. Rely on your common sense to decide whether to follow a specified route. Detailed coverage not available in every city or roadway. Periodic updates available at an additional cost. See your Navigation System Owner's Manual for further details.
- [12] The backup camera does not provide a comprehensive view of the rear area of the vehicle. You should also look around outside your vehicle and use your mirrors to confirm rearward clearance. Cold weather will limit effectiveness and view may become cloudy.
- [13] Headphones are for passenger use only. Do not use while operating vehicle.
- [14] Long Bed models only, not available with tow equipment.
- [15] Not available on 4.0L models.
- [16] Not available on Long Bed models.
- [17] Payload is the GVWR minus curb weight and includes weight of occupants, optional equipment and cargo, limited by weight distribution. Payload is not the Vehicle Capacity Weight as defined by FMVSS 110, which will vary according to installed optional equipment.
- [18] When equipped with Sport Appearance Package, payload increases by 75 lbs.
- [19] With Maximum Payload Package.
- [20] When equipped with Sport Appearance Package, standard towing capacity decreases to 7000 lbs.
- [21] When equipped with Sport Appearance Package, standard towing capacity decreases to 6700 lbs.
- [22] When equipped with Sport Appearance Package, standard towing capacity decreases to 6400 lbs.
- [23] When equipped with Sport Appearance Package, standard towing capacity decreases to 8900 lbs.
- [24] When equipped with Sport Appearance Package, standard towing capacity decreases to 8700 lbs. [25] When equipped with Sport Appearance Package, standard towing capacity decreases to 8600 lbs.
- [26] When equipped with Sport Appearance Package, standard towing capacity decreases to 8300 lbs.
- [27] When equipped with Maximum Payload Package, standard towing capacity decreases to 8800 lbs.
- [28] When equipped with Maximum Payload Package, standard towing capacity decreases to 8600 lbs. [29] 2008 EPA-estimated mileage. For model year 2008, the EPA has revised the way the estimated fuel economy ratings are determined. Actual mileage will vary.
- [30] Not available on Tundra-grade models.

### **Helpful Links**



#### **BUYER TOOLS:**

**Competitive Comparison** 

http://www.toyota.com/compare

**Toyota Financial Services** 

www.toyotafinancial.com

**Payment Estimator** 

www.toyotafinancial.com/estimator/tfs/pe\_zip.jsp

**Find Local Specials** 

www.buyatoyota.com

Request a Quote

www.buyatoyota.com

Locate a Dealer

http://www.toyota.com/dealers

**Certified Used Vehicles** 

http://www.toyota.com/tcuv

Warranty Info.

www.toyotaownersonline.com/warranty

**OWNER TOOLS:** 

**Toyota Owner Resources** 

www.toyotaownersonline.com

**Vehicle Reference Guides** 

http://prg.toyotapartsandservice.com/

**Maintenance Guides** 

http://smg.toyotapartsandservice.com/owners.php

**Toyota Service** 

http://www.toyotaownersonline/service

**Car Care Tips** 

http://www.toyotaownersonline.com/parts-s-service/carcaretips.html

**Driver Tips** 

http://www.toyotaownersonline/tips

**Genuine Toyota Parts** 

http://www.toyotaownersonline/parts

**Do-It-Yourself Help** 

http://www.toyotaownersonline.com/diy

**GENERAL INFORMATION:** 

**Toyota News** 

http://www.toyota.com/news

**Toyota Motorsports** 

http://www.toyota.com/motorsports

**Toyota NASCAR Racing** 

http://www.toyota.com/pitpass

**Toyota Community** 

http://toyota.edmunds.com/community

**Toyota Events** 

http://www.toyota.com/events

**Future Concept Vehicles** 

http://www.toyota.com/future

**Community Care** 

http://www.toyota.com/community


QUESTIONS:

**FAQs** 

http://www.toyota.com/FAQ

**Contact Toyota** 

http://www.toyota.com/contact



### **Model Overview**









	4x4 Regular Cab w/4.7-Liter V8 5- Speed Auto	4x4 Regular Cab w/5.7-Liter V8 6- Speed Auto	4x4 Regular Cab Long Bed w/4.7- Liter V8 5-Speed Auto	4x4 Regular Cab Long Bed w/5.7- Liter V8 6-Speed Auto
MSRP**	\$26,480	\$27,440	\$26,810	\$27,770
MPG City/Highway***	13/16	13/17	13/16	13/17
Seating	3	3	3	3

#### **EXTERIOR COLOR OPTIONS\***

Super White



Blue Streak Metallic



Slate Metallic



Black



Radiant Red



Silver Sky Metallic







#### INTERIOR COLOR OPTIONS\*

Graphite Fabric



Sand Beige Fabric



\*This vehicle eBrochure is designed to identify vehicles commonly available in your area. If you would prefer to purchase a vehicle with no options or additional options, please contact your local dealer to check for current availability or the possibility of placing an order for such a vehicle

\*\*2008 Manufacturer's Suggested Retail Price, excludes the Delivery, Processing and Handling Fee of \$660 for Cars and \$685 for Trucks, Vans and SUVs. (Historically, vehicle manufacturers and distributors have charged a separate fee for processing, handling and delivering vehicles to dealerships. Toyota's charge for these services is called the "Delivery, Processing and Handling Fee" and is based on the value of the processing, handling and delivery services Toyota provides as well as Toyota's overall pricing structure. Toyota may make a profit on the Delivery, Processing and Handling Fee) Excludes taxes, license, title and available or regionally required equipment. The Delivery, Processing and Handling Fee in AL, AR, FL, GA, LA, MS, NC, OK, SC and TX will be higher. Actual dealer price may vary. Pricing, specifications, standard features and available equipment are based on information available when this page was produced and are subject to change without notice.

\*\*\* 2008 EPA-estimated mileage. For model year 2008, the EPA has revised the way the estimated fuel economy rating is determined. Actual mileage will vary.



not available     standard     optional	4x4 Regular Cab w/4.7-Liter V8 5- Speed Auto	4x4 Regular Cab w/5.7-Liter V8 6- Speed Auto	4x4 Regular Cab Long Bed w/4.7- Liter V8 5-Speed Auto	4x4 Regular Cab Long Bed w/5.7- Liter V8 6-Speed Auto
part of package  MSRP**	<b>#00.400</b>	#07.440	#00.040	007.770
	\$26,480	\$27,440	\$26,810	\$27,770
Model Number	8322	8324	8326	8328
A		EXTERIOR	I	
Automatic Limited-Slip Differential (Auto LSD)	S	S	S	S
Front bumper - chrome steel	S	(S)	S	S
Front upper bumper cover - black	S	S	S	S
Front upper bumper cover - color-keyed	P	P	P	P
Rear bumper - chrome steel	(8)	S	S	S
Grille surround - matte black	(8)	S	S	S
Grille surround - chrome	P	P	P	P
Grille - black	(8)	S	S	S
Door handles - black	S	S	S	S
Tailgate handle - black	(8)	S	S	S
Outside mirrors - black	S	S	S	S
Outside mirrors - power, black	P	P	P	P
Outside mirrors - power, heated, black	0	0	0	0
Tow mirrors [1] - manual-extend, power-adjustable, heated, with turn signals	-	0	-	0
Rear glass - fixed, High Solar Energy- Absorbing (HSEA)	S	S	S	S
Rear glass - sliding, privacy glass	0 P	O P	O P	O P
Mudguards	0	0	0	0

\*\*2008 Manufacturer's Suggested Retail Price, excludes the Delivery, Processing and Handling Fee of \$660 for Cars and \$685 for Trucks, Vans and SUVs. (Historically, vehicle manufacturers and distributors have charged a separate fee for processing, handling and delivering vehicles to dealerships. Toyota's charge for these services is called the "Delivery, Processing and Handling Fee" and is based on the value of the processing, handling and delivery services Toyota provides as well as Toyota's overall pricing structure. Toyota may make a profit on the Delivery, Processing and Handling Fee.) Excludes taxes, license, title and available or regionally required equipment. The Delivery, Processing and Handling Fee in AL, AR, FL, GA, LA, MS, NC, OK, SC and TX will be higher. Actual dealer price may vary. Pricing, specifications, standard features and available equipment are based on information available when this page was produced and are subject to change without notice.



<ul><li>not available</li><li>standard</li><li>optional</li><li>part of package</li></ul>	4x4 Regular Cab w/4.7-Liter V8 5- Speed Auto	4x4 Regular Cab w/5.7-Liter V8 6- Speed Auto	4x4 Regular Cab Long Bed w/4.7- Liter V8 5-Speed Auto	4x4 Regular Cab Long Bed w/5.7- Liter V8 6-Speed Auto
Fog lamps	0	0	0	0
Easy Lower and Lift Tailgate	S	S	S	8
Deck Rail System with four adjustable tie- down cleats	0	0	0	0
Rail caps	S	S	S	S
Front tow hooks [1] [3]	S	S	S	(S)
V8 Tow Package [1] - Heavy-duty tow hitch receiver, 7-pin connector, trailer brake controller prewire, supplemental transmission cooler, 4.100 rear axle ratio	<b>S</b> [4]	-	<b>S</b> [4]	-
V8 Tow Package [1] - Heavy-duty tow hitch receiver, 7-pin connector, trailer brake controller prewire, supplemental transmission cooler, TOW/HAUL mode, transmission temperature gauge, 4.300 rear axle ratio	-	<b>S</b> [4]	-	<b>S</b> [4]
		INTERIOR		
Front 40/20/40 split-and-fold bench seat with 4-way adjustable driver and passenger seats	S	S	S	S
Bucket seats with passenger-side fold-flat	0	0	-	-
Driver-side and passenger-side 4-way adjustable seats	S	S	S	S
Headrests - all positions, 2-way adjustable	S	S	S	S
Fabric - Tundra Graphite	S	S	S	S
Fabric - SR5	P	P	P	P
Tilt steering wheel with column shifter (bench seat)	S	S	S	S
Tilt/telescopic steering wheel with console shifter (bucket seats)	0	0	-	-
Center-console box	0	0	0	0



<ul><li>not available</li><li>standard</li><li>optional</li><li>part of package</li></ul>	4x4 Regular Cab w/4.7-Liter V8 5- Speed Auto	4x4 Regular Cab w/5.7-Liter V8 6- Speed Auto	4x4 Regular Cab Long Bed w/4.7- Liter V8 5-Speed Auto	4x4 Regular Cab Long Bed w/5.7- Liter V8 6-Speed Auto
Windshield wipers - 2-speed	S	S	S	S
Windshield wipers - variable intermittent	P	P	P	P
Rearview mirror - manual	S	S	S	S
Rearview mirror - multifunction (autodimming, compass, HomeLink® [5] universal transceiver, personal lamp)	0	0	0	0
Sun visors - fabric	S	S	S	S
Flooring - vinyl	S	S	S	S
Flooring - carpet	P	P	P	P
Cup holders - four front	S	S	S	S
Power points - two front	S	S	S	(S)
Speedometer, tripmeter, digital clock	S	S	S	S
Outside temperature gauge (available on Regular Cab with SR5 upgrade)	P	P	P	P
AM/FM CD with auxiliary audio jack and four speakers	S	(S)	S	(8)
AM/FM 6-CD changer with auxiliary audio jack and six speakers	0	0	0	0
Driver and passenger dual zone climate control with sync mode	S	S	S	S
Power windows, door locks and remote keyless entry system	P	P	P	P
Cruise control	P	P	P	P
Ashtray and cigarette lighter	S	S	S	S
		SAFETY	'	

007 Toyota Motor Sales, U.S.A., Inc. Produced 10.15.0



not available				
standard optional part of package	4x4 Regular Cab w/4.7-Liter V8 5- Speed Auto	4x4 Regular Cab w/5.7-Liter V8 6- Speed Auto	4x4 Regular Cab Long Bed w/4.7- Liter V8 5-Speed Auto	4x4 Regular Cab Long Bed w/5.7- Liter V8 6-Speed Auto
Star Safety System <sup>™</sup> - Vehicle Stability Control (VSC) [7] + Traction Control (TRAC), 4-wheel disc Anti-lock Brake System (ABS) with Electronic Brake-force Distribution (EBD) and Brake Assist [8]	S	S	S	S
3-point seatbelts in all seating positions	S	S	S	S
Emergency Locking Retractor (ELR) on driver's seatbelt, Automatic/Emergency Locking Retractors (ALR/ELR) on all passenger seatbelts	8	8	(S)	(8)
Driver and front passenger seatbelt pretensioners with force limiters	S	S	S	S
Driver and front outboard passenger airbags with Advanced Airbag System [9]	S	S	S	S
Driver and front outboard passenger seat- mounted side airbags and front and rear roll- sensing side curtain airbags (RSCA) [9]	8	8	8	(S)
Front passenger airbag cutoff switch	S	S	S	S
Child Restraint System (CRS) top tether anchors for center and passenger seats, passenger-side ISO-FIX anchor	S	S	S	8
Tire Pressure Monitor System [10]	S	S	S	S
Engine immobilizer	S	S	S	8

#### Options\*



#### 4x4 Regular Cab Options

18-in. styled steel wheels with P255/70R18 tires

18-in. alloy wheels with P275/65R18 tires

AM/FM 6-disc in-dash CD changer and audio input point, four speakers

Auto-dimming rearview mirror with HomeLink® [5] universal transceiver, compass and maplights

**Daytime Running Lights (DRL)** 

Anti-theft alarm system

Cloth bucket seats - 4-way adjustable driver- and passenger-side, with adjustable

Cloth bucket seats - 8-way power-adjustable driver-side and 4-way adjustable passenger-side, with adjustable headrests

Outside mirrors - power, heated, black

Tow mirrors [1] - manual-extend, power-adjustable, heated, with turn signals (5.7L models only)

Mudguards, front and rear - black

Sliding rear window with privacy glass

Deck rail system with four adjustable tie-down cleats

Fog lamps [16]

#### 4x4 Regular Cab Packages

#### **Cold Weather Package**

- Heavy-duty battery
- Heavy-duty starter

#### SR5 Package

- Color-keved upper and chrome lower front bumper with chrome grille surround and rear bumper
- Engine skid plate
- Power widows and door locks
- Cruise control
- Remote keyless entry system
- Windshield wipers—variable intermittent
- Flooring—carpet Fabric—SR5
- SR5 badges

#### Sport Appearance Package [15]

- Color-keyed front and rear bumpers and grille surround
- Fog lamps
- Sliding rear window with privacy glass
- Power windows, door locks and black outside mirrors
- Cruise control
- Remote keyless entry system
- Windshield wipers variable intermittent
- Flooring carpet
- Fabric SR5
- SR5 badges

#### TRD Off-Road Package [16]

- Off-road-tuned suspension
- Unique 18-in. alloy wheels with P275/65R18 BFGoodrich® tires
- Front tow hooks
- TRD Off-Road Package graphics
- Sliding rear window with privacy glass
- Rear-door privacy glass
- Fog lamps
- Chrome steel front and rear bumpers with color-keyed upper bumper cover
- Grille surround chrome
- Engine skid plate
- Power windows, door locks and black outside mirrors
- Cruise control
- Remote keyless entry system
- Windshield wipers variable intermittent
- Flooring carpet
- Fabric SR5
- SR5 badges

### **Specifications**



	4x4 Regular Cab w/4.7-Liter V8 5-Speed Auto	4x4 Regular Cab w/5.7-Liter V8 6-Speed Auto	4x4 Regular Cab Long Bed w/4.7-Liter V8 5-Speed Auto	4x4 Regular Cab Long Bed w/5.7-Liter V8 6-Speed Auto				
MSRP**	\$26,480	\$27,440	\$26,810	\$27,770				
Model Number	8322	8324	8326	8328				
	MECHANICAL/	PERFORMANCE						
4.7-liter DOHC 32-valve i-FORCE V8 with VVT-i, 276 hp @ 5400 rpm, 313 lbft. @ 3400 rpm	Standard	NA	Standard	NA				
5.7-liter DOHC 32-valve i-FORCE V8, with Dual VVT-i, 381 hp @ 5600 rpm, 401 lbft. @ 3600 rpm	NA	Standard	NA	Standard				
5-speed electronically controlled transmission with intelligence (ECT-i), sequential shift mode and uphill/downhill shift logic	Standard	NA	Standard	NA				
6-speed electronically controlled transmission with intelligence (ECT-i), sequential shift mode and uphill/downhill shift logic, TOW/HAUL mode	NA	Standard	NA	Standard				
Drivetrain	4WDemand system with electronically controlled 2-speed transfer case							
Suspension	Front independent coil-spring double-wishbone with stabilizer bar and low-pressure nitrogen gas shocks; rear live axle with trapezoidal multi-leaf rear suspension and staggered low-pressure nitrogen gas shocks							
Brakes	Power-assisted four-wheel Anti- Stability Control (VSC) [7] + Tra	lock Brake System (ABS) with Eleaction Control (TRAC) and Autom (A-TR	atic Limited-Slip Differential (Aut	(EBD), Brake Assist [8], Vehicle o LSD); Active Traction Control				
Steering		Rack-and-pinion hydr	aulic power steering					
	EXTERIOR DI	MENSIONS (IN.)						
Overall height		76.	.2					
Overall width		79.	.9					
Overall length	20	9.8	228	3.7				
Wheelbase	12	6.8	14	5.7				
Inside bed length	78	3.7	97	97.6				
Inside bed depth		22.	.2					
Inside bed width at tailgate		66.	.4					
Inside bed width between wheelwells		50	)					

\*\*2008 Manufacturer's Suggested Retail Price, excludes the Delivery, Processing and Handling Fee of \$660 for Cars and \$685 for Trucks, Vans and SUVs. (Historically, vehicle manufacturers and distributors have charged a separate fee for processing, handling and delivering vehicles to dealerships. Toyota's charge for these services is called the "Delivery, Processing and Handling Fee" and is based on the value of the processing, handling and delivery services Toyota provides as well as Toyota's overall pricing structure. Toyota may make a profit on the Delivery, Processing and Handling Fee.) Excludes taxes, license, title and available or regionally required equipment. The Delivery, Processing and Handling Fee.) Excludes taxes, license, title and available or regionally required equipment. The Delivery Processing and Handling Fee.) Excludes taxes, license, title and available or regionally required equipment. The Delivery brocessing and Handling Fee.) Excludes taxes, license, title and available or regionally required equipment of the processing and Handling and delivering and Handling Fee.) Excludes taxes, license, title and available or regionally required equipment of the processing and Handling and Excludes taxes, license, title and available or regionally required equipment are better the processing and Handling Fee.) Excludes taxes, license, title and available to the processing and Handling Fee.) Excludes taxes, license, title and available equipment are better the processing and Handling Fee.) Excludes taxes, license, title and available and such as the processing and Handling Fee.) Excludes taxes, license, title and available to the processing and Handling Fee.) Excludes taxes, license, title and available taxes are taxed to the processing and Handling Fee.) Excludes taxed to the processing and Handl

## **Specifications**



	4x4 Regular Cab w/4.7-Liter V8 5-Speed Auto	4x4 Regular Cab w/5.7-Liter V8 6-Speed Auto	4x4 Regular Cab Long Bed w/4.7-Liter V8 5-Speed Auto	4x4 Regular Cab Long Bed w/5.7-Liter V8 6-Speed Auto							
Front/rear track		67.9/67.9									
Ground clearance		10.8									
Angle of approach/departure (degrees)		28/27									
Maximum load height		35.4									
INTERIOR DIMENSIONS (IN.)											
Head room		40.	2								
Leg room		42.	5								
Shoulder room		66.7									
Hip room		63									
Maximum seating capacity	3										
	WEIGHTS AN	D CAPACITIES									
Curb weight (lb.)	5120	5175	5220	5275							
Gross vehicle weight rating (GVWR) (lb.)	68	00	7000	7200							
Maximum payload [17] (lb.)	1680	1625 [18]	1780	1925 [18] [19]							
Towing capacity [1] (lb.)	8200	10100 [24]	8100	10500 [28]							
Fuel tank (gal.)		26.	.4								
	TIRES AN	D WHEELS									
Туре		18-in. steel wheels wi	th P255/70R18 tires								
Spare		18-in. spare with	P255/70R18 tire								
	EPA MILEAG	E ESTIMATES									
Miles Per Gallon (city/highway) [29]	13/16	13/17	13/16	13/17							

## 2008 TUNDRA

## EXTERIOR ACCESSORIES



Ball Mounts \$29.00 Parts Only MSRP\*\*



Bed Rug Short Bed \$409.00 Regular Bed \$419.00 Long Bed \$434.00 Parts Only MSRP\*\*



Cargo Divider \$330.00 Installed MSRP\*



Deck Rail Systems w/4 Cleats Short/Regular Bed \$210.00 Long Bed \$220.00 Installed MSRP\*



Hood Protector \$165.00 Installed MSRP\*



Bed Extender \$320.00 Installed MSRP\*



Bedliner w/o Deck Rails Short/Regular Bed \$325.00 Long Bed \$355.00 Installed MSRP\*



Cargo Net Exterior \$49.00 Installed MSRP\*



Exhaust Tip 4.7L \$69.00 5.7L \$79.00 Installed MSRP\*



Locking Bike Fork Attachment \$95.00 Installed MSRP\*



Bed Mat Short/Regular Bed \$127.00 Long Bed \$137.00 Installed MSRP\*



Bedliner w/Deck Rails Short/Regular Bed \$345.00 Long Bed \$375.00 Installed MSRP\*



Carve 20" Alloy Wheel \$2,200.00 Installed MSRP\*



Front Skid Plate \$425.00 Installed MSRP\*



Mini Tie Down w/Hook (set of two) \$45.00 Installed MSRP\*

## 2008 TUNDRA

## EXTERIOR ACCESSORIES



Spare Tire Lock \$73.00 Installed MSRP\*



Stepboards Brushed Stainless Steel Regular Cab \$475.00 Double Cab \$589.00 CrewMax \$589.00 Installed MSRP\*



Tow Hitch w/Wire Harness \$820.00 w/o Wire Harness \$485.00 Installed MSRP\*



Tube Steps Chrome \$519.00 Black \$475.00 Installed MSRP\*



Wheel Locks \$79.00 Installed MSRP\*



Convenience Package \$152.00 Installed MSRP\*

## These exterior accessories are also available:

 License Plate Frame Bracket

## INTERIOR ACCESSORIES



All Weather Mats and Door Sill Protector Regular Cab \$94.00 Double Cab \$162.00 CrewMax \$214.00 Installed MSRP\*



All Weather Mats Regular Cab \$55.00 Double/CrewMax \$99.00 Installed MSRP\*



Anodized Aluminum Shift Knob \$85.00 Installed MSRP\*



Auto Dimming Mirror \$280.00 Installed MSRP\*



Back-Up Camera w/Monitor \$695.00 Installed MSRP\*



Carpet Floor Mats w/Door Sill Protector Regular Cab \$111.00 Double Cab \$178.00 CrewMax \$181.00 Installed MSRP\*

2007 Toyota Motor Sales, U.S.A., Inc. Produce

## 2008 TUNDRA

## INTERIOR ACCESSORIES



Emergency Assistance Kit \$70.00 Installed MSRP\*



Molded Dash Applique by Superior Dash Regular Cab \$340.00 Double/CrewMax \$350.00 Installed MSRP\*



Sirius Satellite Radio \$449.00 Installed MSRP\*



Wireless Headphones \$82.00 Installed MSRP\*



C7 Convenience Package \$809.00 Installed MSRP\*



First Aid Kit \$29.00 Installed MSRP\*



Remote Engine Start \$529.00 Installed MSRP\*



Sport Pedal Stainless Steel \$85.00 Installed MSRP\*



XM Satellite Radio \$449.00 Installed MSRP\*



C8 Convenience Package 4.7L \$239.00 5.7L \$249.00 Installed MSRP\*



VIP Security Systems RS3200 Plus \$299.00 Installed MSRP\* Glass Breakage Sensor \$165.00 Installed MSRP\*



Seat Back Cargo Net \$64.00 Installed MSRP\*



Underseat Storage \$125.00 Installed MSRP\*



C5 Preferred Accessory Package \$828.00 Installed MSRP\*

## Z1 ACCESSORY PACKAGE Carpet Floor Mats

Door Sill Protector
First Aid Kit

▶ License Plate Bracket

Z1 Preferred Accessory Package Regular Cab \$153.00 Double Cab \$220.00 CrewMax \$233.00 Installed MSRP\* 2007 Toyota Motor Sales, U.S.A., Inc. Produced 10.15.07

## 2008 TUNDRA

## INTERIOR ACCESSORIES

# Z2 ACCESSORY PACKAGE All Weather Mats Door Sill Protector First Aid Kit License Plate Bracket

Z2 Preferred Accessory Package Regular Cab \$136.00 Double Cab \$204.00 CrewMax \$256.00 Installed MSRP\*

## PERFORMANCE PRODUCTS



TRD 22"X9" 5-Spoke Polished Forged Aluminum Alloy Wheel \$4,699.00 Installed MSRP\*



TRD High Performance Brake Kit \$2,895.00 Installed MSRP\*



TRD Rear Sway Bar \$299.00 Installed MSRP\*

## TRUCK SPECIALTY PRODUCTS

- · Ready Ramp
- Reese Weight Distribution Hitch Bar
- ShurTrax All Weather Traction
- Tekonsha Prodigy Brake Control System
- WeatherTech Front Floor Liner



TRD Cat-Back Exhaust System \$1,065.00 Installed MSRP\*



TRD Performance Air Filter \$90.00 Installed MSRP\*



TRD Forged Oil Cap \$45.00 Parts Only MSRP\*\*



TRD Performance
Air Intake
\$475.00 Parts Only MSRP\*\*

#### **Warranties / Disclaimers**



#### **WARRANTIES**

Basic: 36 months/36,000 miles (all components other than normal wear and maintenance items).

Powertrain: 60 months/60,000 miles (engine, transmission/transaxle, front-wheel drive, rear-wheel drive, seatbelts and

Rust-Through: 60 months/unlimited miles (corrosion perforation of sheet metal).

Federal Emission Coverage: Components under the federal emission defect warranty are covered for 36 months/36,000 miles and specified major emission control components are covered for 8 years/80,000 miles. Specified major emission control components under emission performance warranty are also covered for 8 years/80,000 miles. In addition, emission performance warranty is applicable for 24 months/24,000 miles in states and local jurisdictions that require a periodic EPA-approved inspection and maintenance program.

California Emission Control Coverage: In California and any other state that adopts California emission warranty provisions, performance warranty and defect warranty coverage is applicable for 36 months/50,000 miles, and specific control devices are covered for 7 years/70,000 miles.

Accessories: Warranty coverage is for 12 months, regardless of mileage. If the part or accessory is installed during the New Vehicle Limited Warranty period, coverage is for 12 months or the remainder of the applicable warranty coverage, whichever is greater, with the exception of car covers, which are covered for 12 months only.

You may be eligible for transportation assistance if it's necessary that your vehicle be kept overnight for repairs covered under warranty. Please see your authorized Toyota dealership for further details.

For complete details about Toyota's warranties, please visit www.toyota.com, refer to the applicable Owner's Warranty Information booklet or see your Toyota dealer.

In addition, there may be times when we will establish a special policy adjustment that will further defray repair costs. For details about the new vehicle limited warranty, see your Toyota dealer. And for complete details of Toyota's warranties, please refer to your Owner's Warranty.

#### **DISCLAIMERS**

All information in this eBrochure is based on data available at time of posting, is subject to change without notice and pertains specifically to continental U.S.A. vehicles only

- [1] Before towing, confirm your vehicle and trailer are compatible, hooked up and loaded properly and that you have any necessary additional equipment. Do not exceed any Weight Ratings and follow all instructions in your Owner's Manual. The maximum you can tow depends on the total weight of any cargo, occupants and available equipment.
- [2] Not available with Sport Appearance Package.
- [3] Also available on 4x2 with TRD Off-Road Package. [4] Not available with Maximum Payload Package.
- [5] HomeLink® is a registered trademark of Johnson Controls, Inc.
- [6] The phones on this site have been tested for Bluetooth® compatibility with Toyota vehicles. Performance will vary based on phone software version, coverage and your wireless carrier. Phones are warranted by their manufacturer, not
- [7] Vehicle Stability Control (VSC) is an electronic system designed to help the driver maintain vehicle control under adverse conditions. It is not a substitute for safe driving practices. Factors including speed, road conditions and driver steering input can all affect whether VSC will be effective in preventing a loss of control. Please see your Owner's Manual for further details.
- [8] Brake Assist is designed to help the driver take full advantage of the benefits of ABS. It is not a substitute for safe driving practices. Braking effectiveness also depends on proper brake-system maintenance and tire and road conditions.

[9] All the airbag (AB) systems are Supplemental Restraint Systems. All ABs (if installed) are designed to inflate only under certain conditions and in certain types of severe collisions; frontal and knee ABs typically inflate in frontal collisions; side and side curtain ABs in side collisions; Roll-Sensing Curtain ABs at a severe tilt degree, roll or lateral G-force. In all other accidents, the ABs will not inflate. To decrease the risk of injury from an inflating AB, always wear seatbelts, sit upright in the middle of the seat as far back as possible and do not lean against the door. Do not put objects in front of an AB or around the seatback. Do not use a rearward-facing child seat in any front passenger seat. The force of an inflating AB may cause serious injury or death. See your Owner's Manual for further information/warnings.

- [10] The Toyota Tire Pressure Monitor alerts the driver when tire pressure is critically low. For optimal tire wear and performance, tire pressure should be checked regularly with a gauge; do not rely solely on the monitor system. See your Owner's Manual for details.
- [11] The navigation system is designed to assist in locating an address or point of interest. Discrepancies may be encountered between the system and your actual location. Road system changes may affect the accuracy of the information provided. Rely on your common sense to decide whether to follow a specified route. Detailed coverage not available in every city or roadway. Periodic updates available at an additional cost. See your Navigation System Owner's Manual for further details.
- [12] The backup camera does not provide a comprehensive view of the rear area of the vehicle. You should also look around outside your vehicle and use your mirrors to confirm rearward clearance. Cold weather will limit effectiveness and view may become cloudy.
- [13] Headphones are for passenger use only. Do not use while operating vehicle.
- [14] Long Bed models only, not available with tow equipment.
- [15] Not available on 4.0L models.
- [16] Not available on Long Bed models.
- [17] Payload is the GVWR minus curb weight and includes weight of occupants, optional equipment and cargo, limited by weight distribution. Payload is not the Vehicle Capacity Weight as defined by FMVSS 110, which will vary according to installed optional equipment.
- [18] When equipped with Sport Appearance Package, payload increases by 75 lbs.
- [19] With Maximum Payload Package.
- [20] When equipped with Sport Appearance Package, standard towing capacity decreases to 7000 lbs.
- [21] When equipped with Sport Appearance Package, standard towing capacity decreases to 6700 lbs.
- [22] When equipped with Sport Appearance Package, standard towing capacity decreases to 6400 lbs.
- [23] When equipped with Sport Appearance Package, standard towing capacity decreases to 8900 lbs.
- [24] When equipped with Sport Appearance Package, standard towing capacity decreases to 8700 lbs.
- [25] When equipped with Sport Appearance Package, standard towing capacity decreases to 8600 lbs.
- [26] When equipped with Sport Appearance Package, standard towing capacity decreases to 8300 lbs. [27] When equipped with Maximum Payload Package, standard towing capacity decreases to 8800 lbs.
- [28] When equipped with Maximum Payload Package, standard towing capacity decreases to 8600 lbs.
- [29] 2008 EPA-estimated mileage. For model year 2008, the EPA has revised the way the estimated fuel economy ratings are determined. Actual mileage will vary.
- [30] Not available on Tundra-grade models.

### **Helpful Links**



#### **BUYER TOOLS:**

**Competitive Comparison** 

http://www.toyota.com/compare

**Toyota Financial Services** 

www.toyotafinancial.com

**Payment Estimator** 

www.toyotafinancial.com/estimator/tfs/pe\_zip.jsp

**Find Local Specials** 

www.buyatoyota.com

Request a Quote

www.buyatoyota.com

Locate a Dealer

http://www.toyota.com/dealers

**Certified Used Vehicles** 

http://www.toyota.com/tcuv

Warranty Info.

www.toyotaownersonline.com/warranty

**OWNER TOOLS:** 

**Toyota Owner Resources** 

www.toyotaownersonline.com

**Vehicle Reference Guides** 

http://prg.toyotapartsandservice.com/

**Maintenance Guides** 

http://smg.toyotapartsandservice.com/owners.php

**Toyota Service** 

http://www.toyotaownersonline/service

**Car Care Tips** 

http://www.toyotaownersonline.com/parts-s-service/carcaretips.html

**Driver Tips** 

http://www.toyotaownersonline/tips

**Genuine Toyota Parts** 

http://www.toyotaownersonline/parts

**Do-It-Yourself Help** 

http://www.toyotaownersonline.com/diy

**GENERAL INFORMATION:** 

**Toyota News** 

http://www.toyota.com/news

**Toyota Motorsports** 

http://www.toyota.com/motorsports

**Toyota NASCAR Racing** 

http://www.toyota.com/pitpass

**Toyota Community** 

http://toyota.edmunds.com/community

**Toyota Events** 

http://www.toyota.com/events

**Future Concept Vehicles** 

http://www.toyota.com/future

**Community Care** 

http://www.toyota.com/community


QUESTIONS:

**FAQs** 

http://www.toyota.com/FAQ

**Contact Toyota** 

http://www.toyota.com/contact



### **Model Overview**









	,	4x4 Double Cab SR5 w/4.7-Liter V8 5-Speed Auto	,	,	4x4 Double Cab Long Bed Tundra w/4.7- Liter V8 5- Speed Auto	4x4 Double Cab Long Bed SR5 w/4.7- Liter V8 5- Speed Auto	4x4 Double Cab Long Bed Tundra w/5.7- Liter V8 6- Speed Auto	4x4 Double Cab Long Bed SR5 w/5.7- Liter V8 6- Speed Auto	4x4 Double Cab Ltd w/4.7- Liter V8 5- Speed Auto	4x4 Double Cab Ltd w/5.7- Liter V8 6- Speed Auto
MSRP**	\$27,910	\$29,900	\$29,110	\$31,160	\$28,840	\$30,230	\$30,100	\$31,490	\$37,510	\$38,770
MPG City/Highway***	13/16	13/16	13/17	13/17	13/16	13/16	13/17	13/17	13/16	13/17
Seating	6	5	6	5	6	5	6	5	5	5

#### **EXTERIOR COLOR OPTIONS\***

Super White		Blue Streak Metallic	
Slate Metallic		Nautical Blue Metallic	
Radiant Red		Silver Sky Metallic	
Desert Sand Mica		Black	
Timberland Mica	_	Salsa Red Pearl	

Pyrite Mica



#### INTERIOR COLOR OPTIONS\*

Graphite Fabric	1 1
Black Fabric	
Sand Beige Fabric	
Graphite Leather	
Red Rock Leather	

Sand Beige Leather



\*This vehicle eBrochure is designed to identify vehicles commonly available in your area. If you would prefer to purchase a vehicle with no options or additional options, please contact your local dealer to check for current availability or the possibility of placing an order for such a vehicle.

\*\*2008 Manufacturer's Suggested Retail Price, excludes the Delivery, Processing and Handling Fee of \$660 for Cars and \$685 for Trucks, Vans and SUVs. (Historically, vehicle manufacturers and distributors have charged a separate fee for processing, handling and delivering vehicles to dealerships. Toyota's charge for these services is called the "Delivery, Processing and Handling Fee" and is based on the value of the processing, handling and delivery services Toyota provides as well as Toyota's overall pricing structure. Toyota may make a profit on the Delivery, Processing and Handling Fee) Excludes taxes, license, title and available or regionally required equipment. The Delivery, Processing and Handling Fee in AL, AR, FL, GA, LA, MS, NC, OK, SC and TX will be higher. Actual dealer price may vary. Pricing, specifications, standard features and available equipment are based on information available when this page was produced and are subject to change without notice.

\*\*\* 2008 EPA-estimated mileage. For model year 2008, the EPA has revised the way the estimated fuel economy rating is determined. Actual mileage will vary.



		1		T	T			1	T	T
<ul><li>not available</li><li>standard</li><li>optional</li><li>part of package</li></ul>	4x4 Double Cab Tundra w/4.7-Liter V8 5-Speed Auto	4x4 Double Cab SR5 w/4.7-Liter V8 5-Speed Auto	4x4 Double Cab Tundra w/5.7-Liter V8 6-Speed Auto	4x4 Double Cab SR5 w/5.7-Liter V8 6-Speed Auto		4x4 Double Cab Long Bed SR5 w/4.7-Liter V8 5-Speed Auto				4x4 Double Cab Ltd w/5.7-Liter V8 6-Speed Auto
MSRP**	\$27,910	\$29,900	\$29,110	\$31,160	\$28,840	\$30,230	\$30,100	\$31,490	\$37,510	\$38,770
Model Number	8339	8340	8341	8342	8343	8344	8345	8346	8350	8352
				EXTERIOR	?					
Automatic Limited-Slip Differential (Auto LSD)	S	S	S	S	S	S	S	S	S	S
Front bumper - chrome steel	S	S	S	S	S	S	S	S	-	-
Front bumper - color-keyed resin	-	-	-	-	-	-	-	-	S	S
Rear bumper - chrome steel	S	S	S	S	S	S	S	S	S	S
Grille surround - matte black	S	-	S	-	S	-	S	-	-	-
Grille surround - chrome	0	S	0	S	0	S	0	S	S	S
Grille - black	S	S	S	S	S	S	S	S	-	-
Grille - silver matte finish	-	-	-	-	-	-	-	-	S	S
Front upper bumper cover - black	S	-	S	-	S	-	S	-	-	-
Front upper bumper cover - color-keyed	S	S	0	S	0	S	0	S	S	S
Door handles - black	S	S	S	S	S	S	S	S	-	-
Door handles - chrome	-	-	-	-	-	-	-	-	S	S
Tailgate handle - black	S	S	S	S	S	S	S	S	S	S
Outside mirrors - power, black	S	-	S	-	S	-	-	-	-	-
Outside mirrors - power, heated, black	0	S	0	S	0	S	0	S	-	-
Outside mirrors - power, retractable, heated, auto-dimming with turn signal, chrome, and puddle lamps	-	-	-	-	-	-	-	-	S	S

\*\*2008 Manufacturer's Suggested Retail Price, excludes the Delivery, Processing and Handling Fee of \$660 for Cars and \$685 for Trucks, Vans and SUVs. (Historically, vehicle manufacturers and distributors have charged a separate fee for processing, handling and delivering vehicles to dealerships. Toyota's charge for these services is called the "Delivery, Processing and Handling Fee" and is based on the value of the processing, handling and delivery services Toyota provides as well as Toyota's overall pricing structure. Toyota may make a profit on the Delivery, Processing and Handling Fee i) Excludes taxes, license, title and available or regionally required equipment. The Delivery, Processing and Handling Fee in AL, AR, FL, GA, LA, MS, NC, OK, SC and TX will be higher. Actual dealer price may vary. Pricing, specifications, standard features and available equipment are based on information available when this page was produced and are subject to change without notice.



not available     standard	4x4 Double	4x4 Double Cab SR5	4x4 Double	4x4 Double Cab SR5	4x4 Double Cab Long	4x4 Double Cab Long	4x4 Double Cab Long	4x4 Double Cab Long	4x4 Double Cab Ltd	4x4 Double
O optional	Cab Tundra w/4.7-Liter V8	w/4.7-Liter V8	Cab Tundra w/5.7-Liter V8		Bed Tundra	Bed SR5	Bed Tundra	Bed SR5	w/4 7 Litor \/0	Cab Ltd w/5.7-Liter V8
P part of package		5-Speed Auto				w/4.7-Liter V8 5-Speed Auto				6-Speed Auto
Tow mirrors [1] - manual-extend, power-adjustable, heated, with turn signals	-	-	0	0	0	-	0	0	-	-
Rear glass - fixed, High Solar Energy- Absorbing (HSEA)	S	S	S	S	S	S	S	S	-	-
Rear glass - sliding, privacy glass	O P	OP	O P	O P	O P	OP	OP	O P	S	S
Rear door - privacy glass	0	S	0	S	0	S	S	S	S	S
Mudguards	0	S	0	0	0	S	0	S	S	S
Fog lamps	0	OP	0	O P	-	-	-	-	S	S
Easy Lower and Lift Tailgate	S	S	S	S	S	S	S	S	S	S
Deck Rail System with four adjustable tie- down cleats	0	0	0	0	0	0	0	0	S	S
Rail caps	S	S	S	S	S	S	S	S	S	S
Front tow hooks [1] [3]	S	S	S	S	S	S	S	S	S	S
V8 Tow Package [1] - Heavy-duty tow hitch receiver, 7-pin connector, trailer brake controller prewire, supplemental transmission cooler, 4.100 rear axle ratio	0	<b>S</b> [2]	-	-	S	S	-	-	S	-
V8 Tow Package [1] - Heavy-duty tow hitch receiver, 7-pin connector, trailer brake controller prewire, supplemental transmission cooler, TOW/HAUL mode, transmission temperature gauge, 4.300 rear axle ratio	-	-	0	<b>S</b> [2]	•	-	8	89	-	S
				INTERIOR						
Front 40/20/40 split-and-fold bench seat with 4-way adjustable driver and passenger seats	S	-	S	-	S	-	S	-	-	-
Bucket seats with passenger-side fold-flat	0	S	0	S	0	S	0	S	S	S
Driver-side and passenger-side 4-way adjustable seats	S	-	S	-	S	-	S	-	-	-
Driver-side power 8-way adjustable, passenger-side 4-way adjustable seats	-	S	-	S	-	S	-	S	-	-



<ul><li>not available</li><li>standard</li><li>optional</li><li>part of package</li></ul>		4x4 Double Cab SR5 w/4.7-Liter V8 5-Speed Auto				4x4 Double Cab Long Bed SR5 w/4.7-Liter V8 5-Speed Auto			4x4 Double Cab Ltd w/4.7-Liter V8 5-Speed Auto	4x4 Double Cab Ltd w/5.7-Liter V8 6-Speed Auto
Fabric - SR5	S	S	S	S	S	S	S	S	-	-
Leather-trimmed and heated bucket seats with 10-way power-adjustable driver and 4-way power-adjustable passenger seats	-	-	-	-	-	-	-	-	S	S
Driver and passenger power lumbar with power thigh support	-	-	-	-	-	-	-	-	S	S
Memory Package: power driver seat memory, outside mirrors memory, power tilt/telescopic steering wheel with memory (not available with tow mirrors)	-	-	-	-	-	-	-	-	0	0
Headrests - all positions, 2-way adjustable	S	S	S	S	S	S	S	S	S	S
Driver and front passenger seatback pocket	S	S	S	S	S	S	S	S	S	S
Armrest - rear	S	-	S	-	S	-	S	-	-	-
Tilt steering wheel with column shifter (bench seat)	S	-	S	-	S	-	S	-	-	-
Tilt/telescopic steering wheel with console shifter (bucket seats)	0	S	0	S	0	S	0	S	S	S
Center-console box	0	S	0	S	0	S	0	S	S	S
Windshield wipers - 2-speed	S	-	S	-	S	-	S	-	-	-
Windshield wipers - variable intermittent	-	S	-	S	-	S	-	S	S	S
Rearview mirror - manual	S	S	S	S	S	S	S	S	-	-
Rearview mirror - multifunction (auto- dimming, compass, HomeLink® [5] universal transceiver, personal lamp)	0	0	0	0	0	0	0	0	S	S
Sun visors - fabric	S	-	S	-	S	-	S	-	S	S
Sun visors - extenders, mirrors	(S)	S	S	S	S	S	S	S	-	-
Sun visors - double, extenders, illuminated mirrors	-	-	-	-	-	-	-	-	S	S
Flooring - vinyl	-	S	-	-	-	S	S	-	-	-



<ul><li>not available</li><li>standard</li><li>optional</li><li>part of package</li></ul>		4x4 Double Cab SR5 w/4.7-Liter V8 5-Speed Auto			4x4 Double Cab Long Bed Tundra w/4.7-Liter V8 5-Speed Auto	4x4 Double Cab Long Bed SR5 w/4.7-Liter V8 5-Speed Auto	4x4 Double Cab Long Bed Tundra w/5.7-Liter V8 6-Speed Auto	4x4 Double Cab Long Bed SR5 w/5.7-Liter V8 6-Speed Auto	4x4 Double Cab Ltd w/4.7-Liter V8 5-Speed Auto	4x4 Double Cab Ltd w/5.7-Liter V8 6-Speed Auto
Flooring - carpet	S	S	S	S	S	S	S	S	S	S
Cup holders - four front	-	-	-	-	-	-	-	-	S	S
Cup holders - four front and two rear	S	S	S	S	S	S	S	S	-	-
Overhead console	S	S	S	S	S	S	S	S	S	S
Power points - two front	S	S	S	S	S	S	S	S	S	S
Rear power points	S	S	S	S	S	S	S	S	S	S
Optitron gauges	-	-	-	-	-	-	-	-	S	S
Speedometer, tripmeter, digital clock	S	S	S	S	S	S	S	S	S	S
Tachometer	S	S	S	S	S	S	S	S	S	S
Outside temperature gauge	S	-	-	-	-	-	-	-	-	-
Outside temperature gauge (available on Regular Cab with SR5 upgrade)	-	S	S	S	S	S	S	S	S	S
Multi-information display with feature customization (current/average mpg, range, average speed, remote keyless entry system, power door locks, headlamp and illuminated-entry timer)	-	-	-	-	-	-	-	-	S	S
AM/FM CD with auxiliary audio jack and six speakers	S	-	-	-	-	-	-	-	-	-
AM/FM CD with auxiliary audio jack and four speakers	-	-	S	-	S	-	S	-	-	-
AM/FM 6-CD changer with auxiliary audio jack and six speakers	0	S	0	S	0	S	0	S	-	-
JBL® AM/FM 6-disc in-dash CD changer with auxiliary audio jack, 10 speakers including subwoofer, 440W amplifier, Blupabolity and steering wheel audio controls	-	0	-	0	-	0	-	0	S	(8)
Driver and passenger dual zone climate control with sync mode	S	S	S	S	S	S	S	S	-	-



<ul><li>not available</li><li>standard</li><li>optional</li><li>part of package</li></ul>		4x4 Double Cab SR5 w/4.7-Liter V8 5-Speed Auto				4x4 Double Cab Long Bed SR5 w/4.7-Liter V8 5-Speed Auto			4x4 Double Cab Ltd w/4.7-Liter V8 5-Speed Auto	4x4 Double Cab Ltd w/5.7-Liter V8 6-Speed Auto
Driver and passenger automatic dual zone climate control with sync mode	-	-	-	-	-	-	-	-	S	S
Second-row cooling/heating air ducts	(S)	S	S	S	S	(S)	S	S	S	S
Power windows, door locks and remote keyless entry system	S	S	S	S	S	S	S	S	S	S
Illuminated entry system	S	S	S	S	S	S	S	S	S	S
Cruise control	(S)	S	S	S	S	(S)	S	S	S	S
Front and rear maplamps	(8)	S	S	8	S	S	S	S	S	S
Glove box/ashtray illumination	(S)	S	S	S	S	S	S	S	S	S
Ashtray and cigarette lighter	(S)	S	S	S	S	S	S	S	S	S
				SAFETY						
Star Safety System <sup>™</sup> - Vehicle Stability Control (VSC) [7] + Traction Control (TRAC), 4-wheel disc Anti-lock Brake System (ABS) with Electronic Brake-force Distribution (EBD) and Brake Assist [8]	S	S	S	S	S	S	S	S	89	S
3-point seatbelts in all seating positions	(S)	S	S	8	S	S	S	S	S	S
Emergency Locking Retractor (ELR) on driver's seatbelt, Automatic/Emergency Locking Retractors (ALR/ELR) on all passenger seatbelts	S	S	S	S	S	S	S	S	89	S
Driver and front passenger seatbelt pretensioners with force limiters	S	S	S	S	S	S	S	S	S	S
Driver and front outboard passenger airbags with Advanced Airbag System [9]	(S)	S	S	S	S	S	S	S	S	S
Driver and front outboard passenger seat-mounted side airbags and front and rear roll-sensing side curtain airbags (RSCA) [9]	S	S	S	S	S	S	S	S	S	S
Front passenger airbag cutoff switch	S	-	S	-	S	-	S	-	-	-
Child-protector rear door locks	S	S	S	S	S	S	S	S	S	S



<ul><li>not available</li><li>standard</li><li>optional</li><li>part of package</li></ul>		4x4 Double Cab SR5 w/4.7-Liter V8 5-Speed Auto				4x4 Double Cab Long Bed SR5 w/4.7-Liter V8 5-Speed Auto		w/5.7-Liter V8		4x4 Double Cab Ltd w/5.7-Liter V8 6-Speed Auto
Child Restraint System (CRS) top tether anchors for center and passenger seats, passenger-side ISO-FIX anchor	S	-	S	-	S	-	S	-	-	-
Child Restraint System (CRS) top tether anchors for front passenger seat, passenger-side ISO-FIX anchor	-	S	-	S	-	S	-	S	S	(8)
Child Restraint System (CRS) top tether anchors for all rear seating positions, ISO-FIX anchors for rear outboard seating positions	S	S	S	S	S	S	S	S	S	S
Tire Pressure Monitor System [10]	S	(S)	S	S	S	S	(S)	S	S	S
Anti-theft alarm system	-	-	-	-	-	-	-	-	S	S
Engine immobilizer	S	S	S	S	S	S	S	S	S	S

### **Options\***



#### 4x4 Double Cab Options

18-in. styled steel wheels with P255/70R18 tires

18-in. alloy wheels with P275/65R18 tires

20-in. alloy wheels with P275/55R20 tires

AM/FM 6-disc in-dash CD changer, auxiliary audio jack and four speakers

**JBL**® **AM/FM 6-disc in-dash CD changer** with auxiliary audio jack, 10 speakers including subwoofer, 440W amplifier, Bluetooth® [6] wireless technology capability and steering wheel audio controls

**DVD navigation system [11]** with backup camera [12], JBL® AM/FM 4-disc in-dash CD changer, auxiliary audio jack, 12 speakers, 440W-peak-output amplifier, Bluetooth® [6] wireless technology capability and steering wheel audio controls

Front and rear clearance sonar

**Auto-dimming rearview mirror** with HomeLink® [5] universal transceiver, compass and maplamps

**Daytime Running Lights (DRL)** 

Anti-theft alarm system

**Cloth bucket seats -** 4-way adjustable driver- and passenger-side with adjustable headrests

Outside mirrors-power, heated, black

**Tow mirrors** manual-extend, power-adjustable, heated, with turn signals (5.7L models only)

**Grille surround-chrome** 

Front upper bumper cover-color-keyed

Mudguards, front and rear-black

Sliding rear window with privacy glass

Running boards-black

Deck rail system with four adjustable tie-down cleats

Rear under-seat storage box (not available with JBL audio)

#### **Cold Weather Package**

- Heavy-duty battery
- Heavy-duty starter
- Windshield wiper de-icer grid with timer

#### Sport Appearance Package (excludes tow equipment) [15] [16] [30]

- Color-keyed front and rear bumpers and grille surround
- Fog lamps
- Sliding rear window with privacy glass

#### TRD Off-Road Package [15] [16] [30]]

- Off-road-tuned suspension
- Unique 18-in. alloy wheels with P275/65R18 BFGoodrich® tires
- Front tow hooks
- TRD Off-Road Package graphics
- Sliding rear window with privacy glass
- Rear-door privacy glass
- Fog lamps

#### **Memory Package**

- Power driver seat memory
- Outside mirrors memory
- Power tilt/telescopic steering wheel with memory (not available with tow mirrors)



MSRP**  Model Number	4x4 Double Cab Tundra w/4.7-Liter V8 5-Speed Auto \$27,910 8339	Cab SR5 w/4.7-Liter	4x4 Double Cab Tundra w/5.7-Liter V8 6-Speed Auto \$29,110 8341	4x4 Double Cab SR5 w/5.7-Liter V8 6-Speed Auto \$31,160 8342	4x4 Double Cab Long Bed Tundra w/4.7-Liter V8 5-Speed Auto \$28,840	4x4 Double Cab Long Bed SR5 w/4.7-Liter V8 5-Speed Auto \$30,230	4x4 Double Cab Long Bed Tundra w/5.7-Liter V8 6-Speed Auto \$30,100	4x4 Double Cab Long Bed SR5 w/5.7-Liter V8 6-Speed Auto \$31,490 8346	4x4 Double Cab Ltd w/4.7-Liter V8 5-Speed Auto \$37,510	4x4 Double Cab Ltd w/5.7-Liter V8 6-Speed Auto \$38,770
	<b>'</b>	MECHAI	VICAL/PER	RFORMAN	CE					
4.7-liter DOHC 32-valve i-FORCE V8 with VVT-i, 276 hp @ 5400 rpm, 313 lbft. @ 3400 rpm	Standard N/A			Standard	N/A		Standard	N/A		
5.7-liter DOHC 32-valve i-FORCE V8 with VVT-i, 381 hp @ 5600 rpm, 401 lbft. @ 3600 rpm	N/A Standard			N/A	Stan	dard	N/A	Standard		
5-speed electronically controlled transmission with intelligence (ECT-i), sequential shift mode and uphill/downhill shift logic	Standard N/A		Standard	N/A		Standard	N/A			
6-speed electronically controlled transmission with intelligence (ECT-i), sequential shift mode and uphill/downhill shift logic, TOW/HAUL mode	N/A		Standard		N/A	Stan	dard	N/A	Standard	
Drivetrain			4WDema	and system w	ith electronica	Illy controlled	2-speed trans	sfer case		
Suspension	Front in		oil-spring doub ezoidal multi-							xle with
Brakes			eel Anti-lock B ] + Traction C			tic Limited-Sli				
Steering				Rack-a	nd-pinion hyd	raulic power s	steering			
		EXTER	OR DIMEN	ISIONS (II	٧.)					
Overall height					76	.2				
Overall width					79	.9	I	T	T	
Overall length	228.7				247.6	228.7	247.6	228	3.7	
Wheelbase		14	5.7		164	4.6	145.7	164.6	145	5.7
Inside bed length	78.7				97.6	78.7	97.6	78	.7	
Inside bed depth					22	.2				

<sup>\*\*2008</sup> Manufacturer's Suggested Retail Price, excludes the Delivery, Processing and Handling Fee of \$660 for Cars and \$685 for Trucks, Vans and SUVs. (Historically, vehicle manufacturers and distributors have charged a separate fee for processing, handling and delivering vehicles to dealerships. Toyota's charge for these services is called the "Delivery, Processing and Handling Fee" and is based on the value of the processing, handling and delivering services Toyota provides as well as Toyota's overall pricing structure. Toyota may make a profit on the Delivery, Processing and Handling Fee). Excludes taxes, license, title and available or regionally required equipment. The Delivery, Processing and Handling Fee in AL, AR, FL, GA, LA, MS, NC, OK, SC and TX will be higher. Actual dealer price may vary. Pricing, specifications, standard features and available equipment are based on information available when this page was produced and are subject to change without notice.



					_					
	4x4 Double Cab Tundra w/4.7-Liter V8 5-Speed Auto	Cab SR5 w/4.7-Liter	4x4 Double Cab Tundra w/5.7-Liter V8 6-Speed Auto	Cab SR5 w/5.7-Liter	4x4 Double Cab Long Bed Tundra w/4.7-Liter V8 5-Speed Auto	Cab Long	4x4 Double Cab Long Bed Tundra w/5.7-Liter V8 6-Speed Auto	Cab Long Bed SR5 w/5.7-Liter	4x4 Double Cab Ltd w/4.7-Liter V8 5-Speed Auto	4x4 Double Cab Ltd w/5.7-Liter V8 6-Speed Auto
Inside bed width at tailgate					66	.4				
Inside bed width between wheelwells		50								
Front/rear track					67.9/	67.9				
Ground clearance					10	.8				
Angle of approach/departure (degrees)		29/	′25		29/	20	29/25	29/20	29/	25
Maximum load height		34.3								
		INTERI	OR DIMEN	ISIONS (IN	l.)					
Head room (front/rear)		40.2/38.7								
Leg room (front/rear)		42.5/34.7								
Shoulder room (front/rear)		66.6/65.7								
Hip room (front/rear)					63.0/	62.6				
Maximum seating capacity	6	5	6	5	6	5	6		5	
		WEIGH	ITS AND C	APACITIE	S					
Curb weight (lb.)	5390	5465	5445	5520	55	85	56	45	5485	5540
Maximum payload [17] (lb.)	1510	1435 [18]	1655	1580 [18]	14	15	15	55	1415	1560
Towing capacity [1] (lb.)	6400	7800 [22]	8300	10300 [26]	77	00	102	200	7800	10300
Gross vehicle weight rating (GVWR) (lb.)	690	00	710	00	70	00	72	00	6900	7100
Fuel tank (gal.)					26	.4				
		TIR	ES AND W	/HEELS						
Туре	18-in. steel wheels with P255/ 70R18 tires	18-in. styled steel wheels with P255/ 70R18	wheels with	18-in. styled steel wheels with P255/ 70R18	wheels with	18-in. styled steel wheels with P255/ 70R18	18-in. steel wheels with P255/ 70R18 tires	P255/ wheels with		
Spare				18-i	n. spare with	P255/ 70R18	tire			



	4x4 Double Cab Tundra w/4.7-Liter V8 5-Speed Auto	Cab SR5 v/4.7-Liter	Cab Tundra w/5.7-Liter	Cab SR5 w/5.7-Liter		Cab Long Bed SR5 w/4.7-Liter	Cab Long Bed Tundra	Cab Long Bed SR5 w/5.7-Liter	4x4 Double Cab Ltd w/4.7-Liter V8 5-Speed Auto	Cab Ltd w/5.7-Liter
EPA MILEAGE ESTIMATES										
Miles per gallon (city/highway) [29]	13/16		13/	17	13/	16	13/	17	13/16	13/17

## 2008 TUNDRA

## EXTERIOR ACCESSORIES



Ball Mounts \$29.00 Parts Only MSRP\*\*



Bed Rug Short Bed \$409.00 Regular Bed \$419.00 Long Bed \$434.00 Parts Only MSRP\*\*



Cargo Divider \$330.00 Installed MSRP\*



Deck Rail Systems w/4 Cleats Short/Regular Bed \$210.00 Long Bed \$220.00 Installed MSRP\*



Hood Protector \$165.00 Installed MSRP\*



Bed Extender \$320.00 Installed MSRP\*



Bedliner w/o Deck Rails Short/Regular Bed \$325.00 Long Bed \$355.00 Installed MSRP\*



Cargo Net Exterior \$49.00 Installed MSRP\*



Exhaust Tip 4.7L \$69.00 5.7L \$79.00 Installed MSRP\*



Locking Bike Fork Attachment \$95.00 Installed MSRP\*



Bed Mat Short/Regular Bed \$127.00 Long Bed \$137.00 Installed MSRP\*



Bedliner w/Deck Rails Short/Regular Bed \$345.00 Long Bed \$375.00 Installed MSRP\*



Carve 20" Alloy Wheel \$2,200.00 Installed MSRP\*



Front Skid Plate \$425.00 Installed MSRP\*



Mini Tie Down w/Hook (set of two)
\$45.00 Installed MSRP\*

## 2008 TUNDRA

## EXTERIOR ACCESSORIES



Spare Tire Lock \$73.00 Installed MSRP\*



Stepboards Brushed Stainless Steel Regular Cab \$475.00 Double Cab \$589.00 CrewMax \$589.00 Installed MSRP\*



Tow Hitch w/Wire Harness \$820.00 w/o Wire Harness \$485.00 Installed MSRP\*



Tube Steps Chrome \$519.00 Black \$475.00 Installed MSRP\*



Wheel Locks \$79.00 Installed MSRP\*



Convenience Package \$152.00 Installed MSRP\*

## These exterior accessories

 License Plate Frame Bracket

are also available:

## INTERIOR ACCESSORIES



All Weather Mats and Door Sill Protector Regular Cab \$94.00 Double Cab \$162.00 CrewMax \$214.00 Installed MSRP\*



Auto Dimming Mirror \$280.00 Installed MSRP\*



All Weather Mats Regular Cab \$55.00 Double/CrewMax \$99.00 Installed MSRP\*



Anodized Aluminum Shift Knob \$85.00 Installed MSRP\*



Back-Up Camera w/Monitor \$695.00 Installed MSRP\*



Carpet Floor Mats w/Door Sill Protector Regular Cab \$111.00 Double Cab \$178.00 CrewMax \$181.00 Installed MSRP\*

2007 Toyota Motor Sales, U.S.A., Inc. Produce

## 2008 TUNDRA

## INTERIOR ACCESSORIES



Emergency Assistance Kit \$70.00 Installed MSRP\*



Molded Dash Applique by Superior Dash Regular Cab \$340.00 Double/CrewMax \$350.00 Installed MSRP\*



Sirius Satellite Radio \$449.00 Installed MSRP\*



Wireless Headphones \$82.00 Installed MSRP\*



C7 Convenience Package \$809.00 Installed MSRP\*



First Aid Kit \$29.00 Installed MSRP\*



Remote Engine Start \$529.00 Installed MSRP\*



Sport Pedal Stainless Steel \$85.00 Installed MSRP\*



XM Satellite Radio \$449.00 Installed MSRP\*



C8 Convenience Package 4.7L \$239.00 5.7L \$249.00 Installed MSRP\*



VIP Security Systems RS3200 Plus \$299.00 Installed MSRP\* Glass Breakage Sensor \$165.00 Installed MSRP\*



Seat Back Cargo Net \$64.00 Installed MSRP\*



Underseat Storage \$125.00 Installed MSRP\*



C5 Preferred Accessory Package \$828.00 Installed MSRP\*

## Z1 ACCESSORY PACKAGE Carpet Floor Mats Door Sill Protector

First Aid Kit
 License Plate Bracket

Z1 Preferred Accessory Package Regular Cab \$153.00 Double Cab \$220.00 CrewMax \$233.00 Installed MSRP\*

## 2008 TUNDRA

#### INTERIOR ACCESSORIES

# Z2 ACCESSORY PACKAGE All Weather Mats Door Sill Protector First Aid Kit License Plate Bracket

Z2 Preferred Accessory Package Regular Cab \$136.00 Double Cab \$204.00 CrewMax \$256.00 Installed MSRP\*

## PERFORMANCE PRODUCTS



TRD 22"X9" 5-Spoke Polished Forged Aluminum Alloy Wheel \$4,699.00 Installed MSRP\*



TRD High Performance Brake Kit \$2,895.00 Installed MSRP\*



TRD Rear Sway Bar \$299.00 Installed MSRP\*

## TRUCK SPECIALTY PRODUCTS

- · Ready Ramp
- Reese Weight Distribution Hitch Bar
- ShurTrax All Weather Traction
- Tekonsha Prodigy Brake Control System
- WeatherTech Front Floor Liner



TRD Cat-Back Exhaust System \$1,065.00 Installed MSRP\*



TRD Performance Air Filter \$90.00 Installed MSRP\*



TRD Forged Oil Cap \$45.00 Parts Only MSRP\*\*



TRD Performance
Air Intake
\$475.00 Parts Only MSRP\*\*

### **Warranties / Disclaimers**



#### **WARRANTIES**

Basic: 36 months/36,000 miles (all components other than normal wear and maintenance items).

Powertrain: 60 months/60,000 miles (engine, transmission/transaxle, front-wheel drive, rear-wheel drive, seatbelts and

Rust-Through: 60 months/unlimited miles (corrosion perforation of sheet metal).

Federal Emission Coverage: Components under the federal emission defect warranty are covered for 36 months/36,000 miles and specified major emission control components are covered for 8 years/80,000 miles. Specified major emission control components under emission performance warranty are also covered for 8 years/80,000 miles. In addition, emission performance warranty is applicable for 24 months/24,000 miles in states and local jurisdictions that require a periodic EPA-approved inspection and maintenance program.

California Emission Control Coverage: In California and any other state that adopts California emission warranty provisions, performance warranty and defect warranty coverage is applicable for 36 months/50,000 miles, and specific control devices are covered for 7 years/70,000 miles.

Accessories: Warranty coverage is for 12 months, regardless of mileage. If the part or accessory is installed during the New Vehicle Limited Warranty period, coverage is for 12 months or the remainder of the applicable warranty coverage, whichever is greater, with the exception of car covers, which are covered for 12 months only.

You may be eligible for transportation assistance if it's necessary that your vehicle be kept overnight for repairs covered under warranty. Please see your authorized Toyota dealership for further details.

For complete details about Toyota's warranties, please visit www.toyota.com, refer to the applicable Owner's Warranty Information booklet or see your Toyota dealer.

In addition, there may be times when we will establish a special policy adjustment that will further defray repair costs. For details about the new vehicle limited warranty, see your Toyota dealer. And for complete details of Toyota's warranties, please refer to your Owner's Warranty.

#### **DISCLAIMERS**

All information in this eBrochure is based on data available at time of posting, is subject to change without notice and pertains specifically to continental U.S.A. vehicles only

- [1] Before towing, confirm your vehicle and trailer are compatible, hooked up and loaded properly and that you have any necessary additional equipment. Do not exceed any Weight Ratings and follow all instructions in your Owner's Manual. The maximum you can tow depends on the total weight of any cargo, occupants and available equipment.
- [2] Not available with Sport Appearance Package.
- [3] Also available on 4x2 with TRD Off-Road Package. [4] Not available with Maximum Payload Package.
- [5] HomeLink® is a registered trademark of Johnson Controls, Inc.
- [6] The phones on this site have been tested for Bluetooth® compatibility with Toyota vehicles. Performance will vary based on phone software version, coverage and your wireless carrier. Phones are warranted by their manufacturer, not
- [7] Vehicle Stability Control (VSC) is an electronic system designed to help the driver maintain vehicle control under adverse conditions. It is not a substitute for safe driving practices. Factors including speed, road conditions and driver steering input can all affect whether VSC will be effective in preventing a loss of control. Please see your Owner's Manual for further details.
- [8] Brake Assist is designed to help the driver take full advantage of the benefits of ABS. It is not a substitute for safe driving practices. Braking effectiveness also depends on proper brake-system maintenance and tire and road conditions.

[9] All the airbag (AB) systems are Supplemental Restraint Systems. All ABs (if installed) are designed to inflate only under certain conditions and in certain types of severe collisions; frontal and knee ABs typically inflate in frontal collisions; side and side curtain ABs in side collisions; Roll-Sensing Curtain ABs at a severe tilt degree, roll or lateral G-force. In all other accidents, the ABs will not inflate. To decrease the risk of injury from an inflating AB, always wear seatbelts, sit upright in the middle of the seat as far back as possible and do not lean against the door. Do not put objects in front of an AB or around the seatback. Do not use a rearward-facing child seat in any front passenger seat. The force of an inflating AB may cause serious injury or death. See your Owner's Manual for further information/warnings.

- [10] The Toyota Tire Pressure Monitor alerts the driver when tire pressure is critically low. For optimal tire wear and performance, tire pressure should be checked regularly with a gauge; do not rely solely on the monitor system. See your Owner's Manual for details.
- [11] The navigation system is designed to assist in locating an address or point of interest. Discrepancies may be encountered between the system and your actual location. Road system changes may affect the accuracy of the information provided. Rely on your common sense to decide whether to follow a specified route. Detailed coverage not available in every city or roadway. Periodic updates available at an additional cost. See your Navigation System Owner's Manual for further details.
- [12] The backup camera does not provide a comprehensive view of the rear area of the vehicle. You should also look around outside your vehicle and use your mirrors to confirm rearward clearance. Cold weather will limit effectiveness and view may become cloudy.
- [13] Headphones are for passenger use only. Do not use while operating vehicle.
- [14] Long Bed models only, not available with tow equipment.
- [15] Not available on 4.0L models.
- [16] Not available on Long Bed models.
- [17] Payload is the GVWR minus curb weight and includes weight of occupants, optional equipment and cargo, limited by weight distribution. Payload is not the Vehicle Capacity Weight as defined by FMVSS 110, which will vary according to installed optional equipment.
- [18] When equipped with Sport Appearance Package, payload increases by 75 lbs.
- [19] With Maximum Payload Package.
- [20] When equipped with Sport Appearance Package, standard towing capacity decreases to 7000 lbs.
- [21] When equipped with Sport Appearance Package, standard towing capacity decreases to 6700 lbs.
- [22] When equipped with Sport Appearance Package, standard towing capacity decreases to 6400 lbs.
- [23] When equipped with Sport Appearance Package, standard towing capacity decreases to 8900 lbs.
- [24] When equipped with Sport Appearance Package, standard towing capacity decreases to 8700 lbs.
- [25] When equipped with Sport Appearance Package, standard towing capacity decreases to 8600 lbs.
- [26] When equipped with Sport Appearance Package, standard towing capacity decreases to 8300 lbs. [27] When equipped with Maximum Payload Package, standard towing capacity decreases to 8800 lbs.
- [28] When equipped with Maximum Payload Package, standard towing capacity decreases to 8600 lbs.
- [29] 2008 EPA-estimated mileage. For model year 2008, the EPA has revised the way the estimated fuel economy ratings are determined. Actual mileage will vary.
- [30] Not available on Tundra-grade models.

## **Helpful Links**



#### **BUYER TOOLS:**

**Competitive Comparison** 

http://www.toyota.com/compare

**Toyota Financial Services** 

www.toyotafinancial.com

**Payment Estimator** 

www.toyotafinancial.com/estimator/tfs/pe\_zip.jsp

**Find Local Specials** 

www.buyatoyota.com

Request a Quote

www.buyatoyota.com

Locate a Dealer

http://www.toyota.com/dealers

**Certified Used Vehicles** 

http://www.toyota.com/tcuv

Warranty Info.

www.toyotaownersonline.com/warranty

**OWNER TOOLS:** 

**Toyota Owner Resources** 

www.toyotaownersonline.com

**Vehicle Reference Guides** 

http://prg.toyotapartsandservice.com/

**Maintenance Guides** 

http://smg.toyotapartsandservice.com/owners.php

**Toyota Service** 

http://www.toyotaownersonline/service

**Car Care Tips** 

http://www.toyotaownersonline.com/parts-s-service/carcaretips.html

**Driver Tips** 

http://www.toyotaownersonline/tips

**Genuine Toyota Parts** 

http://www.toyotaownersonline/parts

**Do-It-Yourself Help** 

http://www.toyotaownersonline.com/diy

**GENERAL INFORMATION:** 

**Toyota News** 

http://www.toyota.com/news

**Toyota Motorsports** 

http://www.toyota.com/motorsports

**Toyota NASCAR Racing** 

http://www.toyota.com/pitpass

**Toyota Community** 

http://toyota.edmunds.com/community

**Toyota Events** 

http://www.toyota.com/events

**Future Concept Vehicles** 

http://www.toyota.com/future

**Community Care** 

http://www.toyota.com/community


QUESTIONS:

**FAQs** 

http://www.toyota.com/FAQ

**Contact Toyota** 

http://www.toyota.com/contact



### **Model Overview**









Sand Beige

Leather

	4x4 CrewMax Tundra 4.7-Liter V8 5-Speed Auto	4x4 CrewMax SR5 w/4.7-Liter V8 5-Speed Auto	4x4 CrewMax Tundra 5.7-Liter V8 6-Speed Auto	4x4 CrewMax SR5 w/5.7-Liter V8 6-Speed Auto	4x4 CrewMax Ltd w/4.7- Liter V8 5-Speed Auto	4x4 CrewMax Ltd w/5.7- Liter V8 6-Speed Auto
MSRP**	\$30,735	\$32,725	\$31,935	\$33,985	\$40,810	\$42,070
MPG City/Highway***	13/16	13/16	13/17	13/17	13/16	13/17
Seating	6	5	6	5	5	5

#### **EXTERIOR COLOR OPTIONS\***

Silver Sky Metallic	Super White	
Black	Slate Metallic	
Salsa Red Pearl	Radiant Red	
Pyrite Mica	Desert Sand Mica	
Nautical Blue Metallic	Timberland Mica	





#### INTERIOR COLOR OPTIONS\*

Graphite Fabric	H
Black Fabric	
Sand Beige Fabric	
Graphite Leather	





\*This vehicle eBrochure is designed to identify vehicles commonly available in your area. If you would prefer to purchase a vehicle with no options or additional options, please contact your local dealer to check for current availability or the possibility of placing an order for such a vehicle.

\*\*2008 Manufacturer's Suggested Retail Price, excludes the Delivery, Processing and Handling Fee of \$660 for Cars and \$685 for Trucks, Vans and SUVs. (Historically, vehicle manufacturers and distributors have charged a separate fee for processing, handling and delivering vehicles to dealerships. Toyota's charge for these services is called the "Delivery, Processing and Handling Fee" and is based on the value of the processing, handling and delivery services Toyota provides as well as Toyota's overall pricing structure. Toyota may make a profit on the Delivery, Processing and Handling Fee) Excludes taxes, license, title and available or regionally required equipment. The Delivery, Processing and Handling Fee in AL, AR, FL, GA, LA, MS, NC, OK, SC and TX will be higher. Actual dealer price may vary. Pricing, specifications, standard features and available equipment are based on information available when this page was produced and are subject to change without notice.

\*\*\* 2008 EPA-estimated mileage. For model year 2008, the EPA has revised the way the estimated fuel economy rating is determined. Actual mileage will vary.



<ul><li>not available</li><li>standard</li><li>optional</li><li>part of package</li></ul>	4x4 CrewMax Tundra 4.7-Liter V8 5-Speed Auto	4x4 CrewMax SR5 w/4.7-Liter V8 5-Speed Auto	Auto	4x4 CrewMax SR5 w/5.7-Liter V8 6-Speed Auto	4x4 CrewMax Ltd w/4.7-Liter V8 5-Speed Auto	Auto					
MSRP**	\$30,735	\$32,725	\$31,935	\$33,985	\$40,810	\$42,070					
Model Number	8359	8360	8361	8362	8370	8372					
	EXTERIOR										
Automatic Limited-Slip Differential (Auto LSD)	S	S	S	S	S	S					
Front bumper - chrome steel	S	S	S	S	-	-					
Front bumper - color-keyed resin	-	-	-	-	S	S					
Rear bumper - chrome steel	S	S	S	S	S	S					
Grille surround - matte black	S	-	S	-	-	-					
Grille surround - chrome	S	0	S	0	S	S					
Grille - black	S	S	S	S	-	-					
Grille - silver matte finish	-	-	-	-	S	S					
Front upper bumper cover - color-keyed	0	S	0	S	S	S					
Door handles - black	S	S	S	S	-	-					
Door handles - chrome	-	-	-	-	S	S					
Tailgate handle - black	S	S	S	S	S	S					
Outside mirrors - power, black	S	-	S	-	-	-					
Outside mirrors - power, heated, black	0	S	0	S	-	-					
Outside mirrors - power, retractable, heated, auto-dimming with turn signal, chrome, and puddle lamps	-	-	-	-	S	S					
Tow mirrors [1] - manual-extend, power-adjustable, heated, with turn signals	-	-	0	0	-	0					

\*\*2008 Manufacturer's Suggested Retail Price, excludes the Delivery, Processing and Handling Fee of \$660 for Cars and \$685 for Trucks, Vans and SUVs. (Historically, vehicle manufacturers and distributors have charged a separate fee for processing, handling and delivering vehicles to dealerships. Toyota's charge for these services is called the "Delivery, Processing and Handling Fee" and is based on the value of the processing, handling and delivery services Toyota provides as well as Toyota's overall pricing structure. Toyota may make a profit on the Delivery, Processing and Handling Fee i) Excludes taxes, license, title and available or regionally required equipment. The Delivery, Processing and Handling Fee in AL, AR, FL, GA, LA, MS, NC, OK, SC and TX will be higher. Actual dealer price may vary. Pricing, specifications, standard features and available equipment are based on information available when this page was produced and are subject to change without notice.



not available						
S standard O optional P part of package	4x4 CrewMax Tundra 4.7-Liter V8 5-Speed Auto	4x4 CrewMax SR5 w/4.7-Liter V8 5-Speed Auto	4x4 CrewMax Tundra 5.7-Liter V8 6-Speed Auto	4x4 CrewMax SR5 w/5.7-Liter V8 6-Speed Auto	4x4 CrewMax Ltd w/4.7-Liter V8 5-Speed Auto	4x4 CrewMax Ltd w/5.7-Liter V8 6-Speed Auto
Rear glass - fixed, High Solar Energy- Absorbing (HSEA)	S	-	S	-	-	-
Rear glass - vertical power, sliding, privacy glass, defroster	S	S	S	S	S	S
Rear door - privacy glass	S	S	S	S	S	S
Mudguards	0	S	0	S	S	S
Fog lamps	0	O P	0	O P	S	S
Easy Lower and Lift Tailgate	S	S	S	S	S	S
Deck Rail System with four adjustable tie- down cleats	0	0	0	0	S	S
Rail caps	S	S	S	S	S	S
Front tow hooks [1] [3]	S	S	S	S	S	S
V8 Tow Package [1] - Heavy-duty tow hitch receiver, 7-pin connector, trailer brake controller prewire, supplemental transmission cooler, 4.100 rear axle ratio	0	<b>S</b> [2]	-	-	(S)	-
V8 Tow Package [1] - Heavy-duty tow hitch receiver, 7-pin connector, trailer brake controller prewire, supplemental transmission cooler, TOW/HAUL mode, transmission temperature gauge, 4.300 rear axle ratio	-	-	0	<b>S</b> [2]	-	(8)
		INT	ERIOR			
Front 40/20/40 split-and-fold bench seat with 4-way adjustable driver and passenger seats	S	-	S	-	-	-
Bucket seats with passenger-side fold-flat	0	S	0	S	S	S
Driver-side and passenger-side 4-way adjustable seats	S	-	S	-	-	-
Driver-side power 8-way adjustable, passenger-side 4-way adjustable seats	-	S	-	S	-	-
Fabric - SR5	S	S	S	S	-	-



not available						
standard o optional part of package	4x4 CrewMax Tundra 4.7-Liter V8 5-Speed Auto	4x4 CrewMax SR5 w/4.7-Liter V8 5-Speed Auto	4x4 CrewMax Tundra 5.7-Liter V8 6-Speed Auto	4x4 CrewMax SR5 w/5.7-Liter V8 6-Speed Auto	4x4 CrewMax Ltd w/4.7-Liter V8 5-Speed Auto	4x4 CrewMax Ltd w/5.7-Liter V8 6-Speed Auto
Leather-trimmed and heated bucket seats with 10-way power-adjustable driver and 4-way power-adjustable passenger seats	-	-	-	-	S	S
Driver and passenger power lumbar with power thigh support	-	-	-	-	S	S
Memory Package: power driver seat memory, outside mirrors memory, power tilt/telescopic steering wheel with memory (not available with tow mirrors)	-	-	-	-	[S]	(S)
Headrests - all positions, 2-way adjustable	S	S	S	S	S	S
Driver and front passenger seatback pocket	-	S	-	S	S	S
Rear sliding, reclining, fold-flat seats	S	S	S	S	S	S
Armrest - rear	S	S	S	S	S	S
Tilt steering wheel with column shifter (bench seat)	S	-	S	-	-	-
Tilt/telescopic steering wheel with console shifter (bucket seats)	0	S	0	S	S	S
Center-console box	0	S	0	S	S	S
Windshield wipers - 2-speed	S	-	S	-	-	-
Windshield wipers - variable intermittent	-	S	-	S	S	S
Rearview mirror - manual	S	S	S	S	-	-
Rearview mirror - multifunction (auto- dimming, compass, HomeLink® [5] universal transceiver, personal lamp)	0	0	0	0	S	S
Sun visors - fabric	S	-	S	-	-	-
Sun visors - extenders, mirrors	S	S	S	S	-	-
Sun visors - double, extenders, illuminated mirrors	S	S	S	S	S	S
Flooring - carpet	S	S	S	S	S	S



<ul><li>not available</li><li>standard</li><li>optional</li><li>part of package</li></ul>	4x4 CrewMax Tundra 4.7-Liter V8 5-Speed Auto	4x4 CrewMax SR5 w/4.7-Liter V8 5-Speed Auto	4x4 CrewMax Tundra 5.7-Liter V8 6-Speed Auto	4x4 CrewMax SR5 w/5.7-Liter V8 6-Speed Auto	4x4 CrewMax Ltd w/4.7-Liter V8 5-Speed Auto	4x4 CrewMax Ltd w/5.7-Liter V8 6-Speed Auto
Cup holders - four front and two rear	S	S	S	S	S	S
Overhead console	S	S	S	S	S	S
Power points - two front	S	S	S	S	S	S
Rear power points	S	S	S	S	S	S
Optitron gauges	-	-	-	-	S	S
Speedometer, tripmeter, digital clock	S	S	S	S	S	S
Tachometer	S	S	S	S	S	S
Outside temperature gauge	S	-	S	-	-	-
Outside temperature gauge (available on Regular Cab with SR5 upgrade)	-	S	-	S	S	S
Multi-information display with feature customization (current/average mpg, range, average speed, remote keyless entry system, power door locks, headlamp and illuminated-entry timer)	-	-	-	-	S	S
AM/FM CD with auxiliary audio jack and six speakers	S	-	S	-	-	-
AM/FM 6-CD changer with auxiliary audio jack and six speakers	-	S	-	S	-	-
JBL® AM/FM 6-disc in-dash CD changer with auxiliary audio jack, 12 speakers including subwoofer, 440W amplifier, Bluetooth® [6] wireless technology capability and steering wheel audio controls	0	0	0	0	8	8
Driver and passenger dual zone climate control with sync mode	S	S	S	S	-	-
Driver and passenger automatic dual zone climate control with sync mode	-	-	-	-	S	S
Second-row cooling/heating air ducts	S	S	S	S	S	S
Power windows, door locks and remote keyless entry system	S	S	S	S	S	S



<ul><li>not available</li><li>standard</li><li>optional</li><li>part of package</li></ul>	4x4 CrewMax Tundra 4.7-Liter V8 5-Speed Auto	4x4 CrewMax SR5 w/4.7-Liter V8 5-Speed Auto	4x4 CrewMax Tundra 5.7-Liter V8 6-Speed Auto	4x4 CrewMax SR5 w/5.7-Liter V8 6-Speed Auto	4x4 CrewMax Ltd w/4.7-Liter V8 5-Speed Auto	4x4 CrewMax Ltd w/5.7-Liter V8 6-Speed Auto
Illuminated entry system	S	S	S	S	S	S
Cruise control	S	S	S	S	S	S
Front maplamp and rear maplamp	S	S	S	S	S	S
Glove box/ashtray illumination	S	S	S	S	S	S
Ashtray and cigarette lighter	S	S	S	S	S	S
		SA	FETY			
Star Safety System TM - Vehicle Stability Control (VSC) [7] + Traction Control (TRAC), 4-wheel disc Anti-lock Brake System (ABS) with Electronic Brake-force Distribution (EBD) and Brake Assist [8]	(8)	8	8	8	8	8
3-point seatbelts in all seating positions	S	S	S	S	S	S
Emergency Locking Retractor (ELR) on driver's seatbelt, Automatic/Emergency Locking Retractors (ALR/ELR) on all passenger seatbelts	S	(S)	8	(S)	(8)	(8)
Driver and front passenger seatbelt pretensioners with force limiters	S	S	S	S	S	S
Driver and front outboard passenger airbags with Advanced Airbag System [9]	S	S	S	S	S	S
Driver and front outboard passenger seat- mounted side airbags and front and rear roll-sensing side curtain airbags (RSCA) [9]	S	S	S	S	S	S
Front passenger airbag cutoff switch	S	-	S	-	-	-
Child-protector rear door locks	S	S	S	S	S	S
Child Restraint System (CRS) top tether anchors for center and passenger seats, passenger-side ISO-FIX anchor	S	-	S	-	-	-
Child Restraint System (CRS) top tether anchors for front passenger seat, passenger-side ISO-FIX anchor	-	S	-	S	S	S

:007 Toyota Motor Sales, U.S.A., Inc. Produced 10.15.



<ul><li>not available</li><li>s standard</li><li>o optional</li><li>p part of package</li></ul>	4x4 CrewMax Tundra 4.7-Liter V8 5-Speed Auto	4x4 CrewMax SR5 w/4.7-Liter V8 5-Speed Auto	4x4 CrewMax Tundra 5.7-Liter V8 6-Speed Auto	4x4 CrewMax SR5 w/5.7-Liter V8 6-Speed Auto	4x4 CrewMax Ltd w/4.7-Liter V8 5-Speed Auto	4x4 CrewMax Ltd w/5.7-Liter V8 6-Speed Auto
Child Restraint System (CRS) top tether anchors for all rear seating positions, ISO-FIX anchors for rear outboard seating positions	8	[S]	8	8	(S)	S
Tire Pressure Monitor System [10]	S	S	S	S	S	S
Anti-theft alarm system	-	0	-	0	S	S
Engine immobilizer	S	S	S	S	S	(S)

### **Options\***



#### 4x4 CrewMax Options

18-in. styled steel wheels with P255/70R18 tires

18-in. alloy wheels with P275/65R18 tires

20-in. alloy wheels with P275/55R20 tires

AM/FM 6-disc in-dash CD changer auxiliary audio jack and six speakers

**JBL**® **AM/FM** 6-disc in-dash CD changer, auxiliary audio jack, 12 speakers, 440W-peak -output amplifier, Bluetooth® [6] wireless technology capability and steering wheel audio controls

**DVD navigation system [11]** with backup camera [12], JBL® AM/FM 4-disc in-dash CD changer, auxiliary audio jack, 12 speakers, 440W-peak-output amplifier, Bluetooth® [6] wireless technology capability and steering wheel audio controls

Rear-seat DVD entertainment system with rear audio system, dual wireless headphones [13], wireless remote and 115V AC outlet

Front and rear clearance sonar

**Auto-dimming rearview mirror** with HomeLink® [5] universal transceiver, compass and maplamps

**Daytime Running Lights (DRL)** 

Anti-theft alarm system

**Cloth bucket seats** 4-way adjustable driver- and passenger-side, with adjustable headrests

Outside mirrors - power, heated, black

**Tow mirrors [1] - manual-extend, power-adjustable, heated** with turn signals (5.7L models only)

Grille surround - chrome

Front upper bumper cover - color-keyed

Mudguards, front and rear - black

Running boards - black

Power tilt/slide moonroof with sunshade

Deck rail system with four adjustable tie-down cleats

Fog lamps

#### 4x4 CrewMax Packages

#### **Cold Weather Package**

- Heavy-duty battery
- Heavy-duty starter
- Windshield wiper de-icer grid with timer

#### TRD Off-Road Package [30]

- Off-road-tuned suspension
- Unique 18-in. alloy wheels with P275/65R18 BFGoodrich® tires
- Front tow hooks
- TRD Off-Road Package graphics
- Sliding rear window with privacy glass
- Rear-door privacy glass
- Fog lamps



	4x4 CrewMax Tundra 4.7-Liter V8 5-Speed Auto	4x4 CrewMax SR5 w/4.7-Liter V8 5- Speed Auto	4x4 CrewMax Tundra 5.7-Liter V8 6-Speed Auto	4x4 CrewMax SR5 w/5.7-Liter V8 6- Speed Auto	4x4 CrewMax Ltd w/4.7-Liter V8 5- Speed Auto	4x4 CrewMax Ltd w/5.7-Liter V8 6- Speed Auto	
MSRP**	\$30,735	\$32,725	\$31,935	\$33,985	\$40,810	\$42,070	
Model Number	8359	8360	8361	8362	8370	8372	
	MEC	HANICAL/PERFO	RMANCE				
4.7-liter DOHC 32-valve i-FORCE V8 with VVT-i, 276 hp @ 5400 rpm, 313 lbft. @ 3400 rpm	Standard		NA		Standard	NA	
5.7-liter DOHC 32-valve i-FORCE V8 with VVT-i, 381 hp @ 5600 rpm, 401 lbft. @ 3600 rpm	NA		Standard		NA	Standard	
5-speed electronically controlled transmission with intelligence (ECT-i), sequential shift mode and uphill/downhill shift logic	Standard		NA		Standard	NA	
6-speed electronically controlled transmission with intelligence (ECT-i), sequential shift mode and uphill/downhill shift logic, TOW/HAUL mode	NA		Standard		NA	Standard	
Drivetrain	4WDemand system with electronically controlled 2-speed transfer case						
Suspension	Front independent coil-spring double-wishbone with stabilizer bar and low-pressure nitrogen gas shocks; rear live axle with trapezoidal multi-leaf rear suspension and staggered low-pressure nitrogen gas shocks						
Brakes	Power-assisted four-wheel Anti-lock Brake System (ABS) with Electronic Brake-force Distribution (EBD), Brake Assist [8], Vehicle Stability Control (VSC) [7] + Traction Control (TRAC) and Automatic Limited-Slip Differential (Auto LSD); Active Traction Control (ATRAC)						
Steering	Rack-and-pinion hydraulic power steering						
	EXT	ERIOR DIMENSI	ONS (IN.)				
Overall height	76						
Overall width	79.9						
Overall length	228.7						
Wheelbase	145.7						
Inside bed length	66.7						
Inside bed depth	22.2						
Inside bed width at tailgate	66.4						
Inside bed width between wheelwells	50						

\*\*2008 Manufacturer's Suggested Retail Price, excludes the Delivery, Processing and Handling Fee of \$660 for Cars and \$685 for Trucks, Vans and SUVs. (Historically, vehicle manufacturers and distributors have charged a separate fee for processing, handling and delivering vehicles to dealerships. Toyota's charge for these services is called the "Delivery, Processing and Handling Fee" and is based on the value of the processing, handling and delivery services Toyota provides as well as Toyota's overall pricing structure. Toyota may make a profit on the Delivery, Processing and Handling Fee.) Excludes taxes, license, title and available or regionally required equipment. The Delivery, Processing and Handling Fee.) Excludes taxes, license, title and available or regionally required equipment. The Delivery Processing and Handling Fee.) Excludes taxes, license, title and available or regionally required equipment. The Delivery brocessing and Handling Fee.) Excludes taxes, license, title and available or regionally required equipment of the processing and Handling and delivering and Handling Fee.) Excludes taxes, license, title and available or regionally required equipment of the processing and Handling and Excludes taxes, license, title and available or regionally required equipment are better the processing and Handling Fee.) Excludes taxes, license, title and available and the processing and Handling Fee.) Excludes taxes, license, title and available are the processing and Handling Fee.) Excludes taxes, license, title and available and the processing and Handling Fee.) Excludes taxes, license, title and available and the processing and Handling Fee.) Excludes taxes, license, title and available and the processing and Handling Fee.) Excludes taxes and the processing and Handling Fee.) Excludes taxes are the



	T							
4x4 CrewMax Tundra 4.7-Liter V8 5-Speed Auto	4x4 CrewMax SR5 w/4.7-Liter V8 5- Speed Auto	4x4 CrewMax Tundra 5.7-Liter V8 6-Speed Auto	4x4 CrewMax SR5 w/5.7-Liter V8 6- Speed Auto	4x4 CrewMax Ltd w/4.7-Liter V8 5- Speed Auto	4x4 CrewMax Ltd w/5.7-Liter V8 6- Speed Auto			
67.9/67.9								
10.4								
29/24								
33.7								
INT	ERIOR DIMENSION	ONS (IN.)						
40.2/38.7								
42.5/44.5								
66.6/65.4								
63.0/62.6								
6 5 6 5								
WE	IGHTS AND CAP	ACITIES						
5555	5630	5610	5685	5650	5705			
1445	1370	1590	1515	1350	1495			
6200	7700	8100	10100	7700	10100			
70	00	7200		7000	7200			
26.4								
	TIRES AND WHE	ELS						
18-in. steel wheels with P255/70R18 tires	18-in. styled steel wheels with P255/70R18 tires	18-in. steel wheels with P255/70R18 tires	18-in. styled steel wheels with P255/70R18 tires	18-in. alloy wheels with P275/65R18 tires				
18-in. spare with P255/70R18 tire								
EP	A MILEAGE EST	MATES						
13/	/16	13/17		13/16	13/17			
	6  WE  5555 1445 6200 70  18-in. steel wheels with P255/70R18 tires	NTERIOR DIMENSION   W/4.7-Liter V8 5-Speed Auto   W/4.7-Liter V8 5-Speed Auto	Tundra 4.7-Liter V8 5-Speed Auto  67.9/  67.9/  10  29/  33  INTERIOR DIMENSIONS (IN.)  40.2/  42.5/  66.6/  63.0/  6 5 6  WEIGHTS AND CAPACITIES  5555 5630 5610  1445 1370 1590  6200 7700 8100  7000 720  26  TIRES AND WHEELS  18-in. steel wheels with P255/70R18 tires  18-in. spare with  EPA MILEAGE ESTIMATES	Tundra 4.7-Liter V8 5-Speed Auto    Speed Auto	Tundra 4.7-Liter V8 5-Speed Auto    Speed Auto   Speed Au			

## 2008 TUNDRA

## EXTERIOR ACCESSORIES



Ball Mounts \$29.00 Parts Only MSRP\*\*



Bed Rug Short Bed \$409.00 Regular Bed \$419.00 Long Bed \$434.00 Parts Only MSRP\*\*



Cargo Divider \$330.00 Installed MSRP\*



Deck Rail Systems w/4 Cleats Short/Regular Bed \$210.00 Long Bed \$220.00 Installed MSRP\*



Hood Protector \$165.00 Installed MSRP\*



Bed Extender \$320.00 Installed MSRP\*



Bedliner w/o Deck Rails Short/Regular Bed \$325.00 Long Bed \$355.00 Installed MSRP\*



Cargo Net Exterior \$49.00 Installed MSRP\*



Exhaust Tip 4.7L \$69.00 5.7L \$79.00 Installed MSRP\*



Locking Bike Fork Attachment \$95.00 Installed MSRP\*



Bed Mat Short/Regular Bed \$127.00 Long Bed \$137.00 Installed MSRP\*



Bedliner w/Deck Rails Short/Regular Bed \$345.00 Long Bed \$375.00 Installed MSRP\*



Carve 20" Alloy Wheel \$2,200.00 Installed MSRP\*



Front Skid Plate \$425.00 Installed MSRP\*



Mini Tie Down w/Hook (set of two) \$45.00 Installed MSRP\*

## 2008 TUNDRA

#### **EXTERIOR ACCESSORIES**



Spare Tire Lock \$73.00 Installed MSRP\*



Stepboards Brushed Stainless Steel Regular Cab \$475.00 Double Cab \$589.00 CrewMax \$589.00 Installed MSRP\*



Tow Hitch w/Wire Harness \$820.00 w/o Wire Harness \$485.00 Installed MSRP\*



**Tube Steps** Chrome \$519.00 Black \$475.00 Installed MSRP\*



Wheel Locks \$79.00 Installed MSRP\*



Convenience Package \$152.00 Installed MSRP\*

## These exterior accessories

 License Plate Frame Bracket

are also available:

#### **INTERIOR ACCESSORIES**



All Weather Mats and Door Sill Protector Regular Cab \$94.00 Double Cab \$162.00 CrewMax \$214.00 Installed MSRP\*



**Auto Dimming Mirror** \$280.00 Installed MSRP\*



All Weather Mats Regular Cab \$55.00 Double/CrewMax \$99.00 Installed MSRP\*



Anodized Aluminum Shift Knob \$85.00 Installed MSRP\*



Back-Up Camera w/Monitor \$695.00 Installed MSRP\*



Carpet Floor Mats w/Door Sill Protector Regular Cab \$111.00 Double Cab \$178.00 CrewMax \$181.00 Installed MSRP\*

## 2008 TUNDRA

## INTERIOR ACCESSORIES



Emergency Assistance Kit \$70.00 Installed MSRP\*



Molded Dash Applique by Superior Dash Regular Cab \$340.00 Double/CrewMax \$350.00 Installed MSRP\*



Sirius Satellite Radio \$449.00 Installed MSRP\*



Wireless Headphones \$82.00 Installed MSRP\*



C7 Convenience Package \$809.00 Installed MSRP\*



First Aid Kit \$29.00 Installed MSRP\*



Remote Engine Start \$529.00 Installed MSRP\*



Sport Pedal Stainless Steel \$85.00 Installed MSRP\*



XM Satellite Radio \$449.00 Installed MSRP\*



C8 Convenience Package 4.7L \$239.00 5.7L \$249.00 Installed MSRP\*



VIP Security Systems RS3200 Plus \$299.00 Installed MSRP\* Glass Breakage Sensor \$165.00 Installed MSRP\*



Seat Back Cargo Net \$64.00 Installed MSRP\*



Underseat Storage \$125.00 Installed MSRP\*



C5 Preferred Accessory Package \$828.00 Installed MSRP\*

## Z1 ACCESSORY PACKAGE Carpet Floor Mats Door Sill Protector

First Aid Kit
License Plate Bracket

Z1 Preferred Accessory Package Regular Cab \$153.00 Double Cab \$220.00 CrewMax \$233.00 Installed MSRP\*

## 2008 TUNDRA

#### INTERIOR ACCESSORIES

# Z2 ACCESSORY PACKAGE All Weather Mats Door Sill Protector First Aid Kit License Plate Bracket

Z2 Preferred Accessory Package Regular Cab \$136.00 Double Cab \$204.00 CrewMax \$256.00 Installed MSRP\*

## PERFORMANCE PRODUCTS



TRD 22"X9" 5-Spoke Polished Forged Aluminum Alloy Wheel \$4,699.00 Installed MSRP\*



TRD High Performance Brake Kit \$2,895.00 Installed MSRP\*



TRD Rear Sway Bar \$299.00 Installed MSRP\*

## TRUCK SPECIALTY PRODUCTS

- · Ready Ramp
- Reese Weight Distribution Hitch Bar
- ShurTrax All Weather Traction
- Tekonsha Prodigy Brake Control System
- WeatherTech Front Floor Liner



TRD Cat-Back Exhaust System \$1,065.00 Installed MSRP\*



TRD Performance Air Filter \$90.00 Installed MSRP\*



TRD Forged Oil Cap \$45.00 Parts Only MSRP\*\*



TRD Performance
Air Intake
\$475.00 Parts Only MSRP\*\*

### **Warranties / Disclaimers**



#### **WARRANTIES**

Basic: 36 months/36,000 miles (all components other than normal wear and maintenance items).

Powertrain: 60 months/60,000 miles (engine, transmission/transaxle, front-wheel drive, rear-wheel drive, seatbelts and airbage)

Rust-Through: 60 months/unlimited miles (corrosion perforation of sheet metal).

Federal Emission Coverage: Components under the federal emission defect warranty are covered for 36 months/36,000 miles and specified major emission control components are covered for 8 years/80,000 miles. Specified major emission control components under emission performance warranty are also covered for 8 years/80,000 miles. In addition, emission performance warranty is applicable for 24 months/24,000 miles in states and local jurisdictions that require a periodic EPA-approved inspection and maintenance program.

California Emission Control Coverage: In California and any other state that adopts California emission warranty provisions, performance warranty and defect warranty coverage is applicable for 36 months/50,000 miles, and specific control devices are covered for 7 years/70,000 miles.

**Accessories:** Warranty coverage is for 12 months, regardless of mileage. If the part or accessory is installed during the New Vehicle Limited Warranty period, coverage is for 12 months or the remainder of the applicable warranty coverage, whichever is greater, with the exception of car covers, which are covered for 12 months only.

You may be eligible for transportation assistance if it's necessary that your vehicle be kept overnight for repairs covered under warranty. Please see your authorized Toyota dealership for further details.

For complete details about Toyota's warranties, please visit www.toyota.com, refer to the applicable Owner's Warranty Information booklet or see your Toyota dealer.

In addition, there may be times when we will establish a special policy adjustment that will further defray repair costs. For details about the new vehicle limited warranty, see your Toyota dealer. And for complete details of Toyota's warranties, please refer to your Owner's Warranty.

#### **DISCLAIMERS**

All information in this eBrochure is based on data available at time of posting, is subject to change without notice and pertains specifically to continental U.S.A. vehicles only.

- [1] Before towing, confirm your vehicle and trailer are compatible, hooked up and loaded properly and that you have any necessary additional equipment. Do not exceed any Weight Ratings and follow all instructions in your Owner's Manual. The maximum you can tow depends on the total weight of any cargo, occupants and available equipment.
- [2] Not available with Sport Appearance Package.
- [3] Also available on 4x2 with TRD Off-Road Package.
- [4] Not available with Maximum Payload Package.
- [5] HomeLink® is a registered trademark of Johnson Controls, Inc.
- [6] The phones on this site have been tested for Bluetooth® compatibility with Toyota vehicles. Performance will vary based on phone software version, coverage and your wireless carrier. Phones are warranted by their manufacturer, not Toyota.
- [7] Vehicle Stability Control (VSC) is an electronic system designed to help the driver maintain vehicle control under adverse conditions. It is not a substitute for safe driving practices. Factors including speed, road conditions and driver steering input can all affect whether VSC will be effective in preventing a loss of control. Please see your Owner's Manual for further details.
- [8] Brake Assist is designed to help the driver take full advantage of the benefits of ABS. It is not a substitute for safe driving practices. Braking effectiveness also depends on proper brake-system maintenance and tire and road conditions.

[9] All the airbag (AB) systems are Supplemental Restraint Systems. All ABs (if installed) are designed to inflate only under certain conditions and in certain types of severe collisions: frontal and knee ABs typically inflate in frontal collisions; side and side curtain ABs in side collisions; Roll-Sensing Curtain ABs at a severe tilt degree, roll or lateral G-force. In all other accidents, the ABs will not inflate. To decrease the risk of injury from an inflating AB, always wear seatbelts, sit upright in the middle of the seat as far back as possible and do not lean against the door. Do not put objects in front of an AB or around the seatback. Do not use a rearward-facing child seat in any front passenger seat. The force of an inflating AB may cause serious injury or death. See your Owner's Manual for further information/warnings.

- [10] The Toyota Tire Pressure Monitor alerts the driver when tire pressure is critically low. For optimal tire wear and performance, tire pressure should be checked regularly with a gauge; do not rely solely on the monitor system. See your Owner's Manual for details.
- [11] The navigation system is designed to assist in locating an address or point of interest. Discrepancies may be encountered between the system and your actual location. Road system changes may affect the accuracy of the information provided. Rely on your common sense to decide whether to follow a specified route. Detailed coverage not available in every city or roadway. Periodic updates available at an additional cost. See your Navigation System Owner's Manual for further details.
- [12] The backup camera does not provide a comprehensive view of the rear area of the vehicle. You should also look around outside your vehicle and use your mirrors to confirm rearward clearance. Cold weather will limit effectiveness and view may become cloudy.
- [13] Headphones are for passenger use only. Do not use while operating vehicle.
- [14] Long Bed models only, not available with tow equipment.
- [15] Not available on 4.0L models.
- [16] Not available on Long Bed models.
- [17] Payload is the GVWR minus curb weight and includes weight of occupants, optional equipment and cargo, limited by weight distribution. Payload is not the Vehicle Capacity Weight as defined by FMVSS 110, which will vary according to installed optional equipment.
- [18] When equipped with Sport Appearance Package, payload increases by 75 lbs.
- [19] With Maximum Payload Package.
- [20] When equipped with Sport Appearance Package, standard towing capacity decreases to 7000 lbs.
- [21] When equipped with Sport Appearance Package, standard towing capacity decreases to 6700 lbs.
- [22] When equipped with Sport Appearance Package, standard towing capacity decreases to 6400 lbs.
- [23] When equipped with Sport Appearance Package, standard towing capacity decreases to 8900 lbs.
- [24] When equipped with Sport Appearance Package, standard towing capacity decreases to 8700 lbs.
- [25] When equipped with Sport Appearance Package, standard towing capacity decreases to 8600 lbs.
- [26] When equipped with Sport Appearance Package, standard towing capacity decreases to 8300 lbs. [27] When equipped with Maximum Payload Package, standard towing capacity decreases to 8800 lbs.
- [28] When equipped with Maximum Payload Package, standard towing capacity decreases to 8600 lbs.
- [29] 2008 EPA-estimated mileage. For model year 2008, the EPA has revised the way the estimated fuel economy ratings are determined. Actual mileage will vary.
- [30] Not available on Tundra-grade models.

## **Helpful Links**



#### **BUYER TOOLS:**

**Competitive Comparison** 

http://www.toyota.com/compare

**Toyota Financial Services** 

www.toyotafinancial.com

**Payment Estimator** 

www.toyotafinancial.com/estimator/tfs/pe\_zip.jsp

**Find Local Specials** 

www.buyatoyota.com

Request a Quote

www.buyatoyota.com

Locate a Dealer

http://www.toyota.com/dealers

**Certified Used Vehicles** 

http://www.toyota.com/tcuv

Warranty Info.

www.toyotaownersonline.com/warranty

**OWNER TOOLS:** 

**Toyota Owner Resources** 

www.toyotaownersonline.com

**Vehicle Reference Guides** 

http://prg.toyotapartsandservice.com/

**Maintenance Guides** 

http://smg.toyotapartsandservice.com/owners.php

**Toyota Service** 

http://www.toyotaownersonline/service

**Car Care Tips** 

http://www.toyotaownersonline.com/parts-s-service/carcaretips.html

**Driver Tips** 

http://www.toyotaownersonline/tips

**Genuine Toyota Parts** 

http://www.toyotaownersonline/parts

**Do-It-Yourself Help** 

http://www.toyotaownersonline.com/diy

**GENERAL INFORMATION:** 

**Toyota News** 

http://www.toyota.com/news

**Toyota Motorsports** 

http://www.toyota.com/motorsports

**Toyota NASCAR Racing** 

http://www.toyota.com/pitpass

**Toyota Community** 

http://toyota.edmunds.com/community

**Toyota Events** 

http://www.toyota.com/events

**Future Concept Vehicles** 

http://www.toyota.com/future

**Community Care** 

http://www.toyota.com/community

QUESTIONS:

**FAQs** 

http://www.toyota.com/FAQ

**Contact Toyota** 

http://www.toyota.com/contact