

Model Overview







Tacoma Double Cab interior shown in Graphite with available TRD Off-Road Package



PreRunner Access Cab V6 shown in Impulse Red Pearl with available TRD Sport Package

			4x2 Access Cab 5-Speed Manual	4x2 Access Cab 4-Speed Auto	4x2 Regular Cab PreRunner 5-Speed Manual	4x2 X- Runner V6 6- Speed Manual	4x2 Access Cab PreRunner 5-Speed Manual	4x2 Access Cab PreRunner V6 6-Speed Manual	4x2 Access Cab PreRunner V6 5-Speed Auto	4x2 Double Cab PreRunner V6 5-Speed Auto	4x2 Double Cab PreRunner Long Bed V6 5-Speed Auto
MSRP**	\$14,280	\$15,180	\$17,720	\$18,620	\$15,150	\$24,045	\$18,480	\$19,935	\$20,815	\$22,540	\$23,040
MPG City/Highway***	20/25	19/25	20/25	19/25	20/25	15/19	20/25	15/19	16/20	16/20	16/20
Seating	3	3	4	4	3	4	4	4	4	5	5

EXTERIOR COLOR OPTIONS*



INTERIOR COLOR OPTIONS*

Graphite Fabric	
Taupe Fabric	223

*This vehicle eBrochure is designed to identify vehicles commonly available in your area. If you would prefer to purchase a vehicle with no options or additional options, please contact your local dealer to check for current availability or the possibility of placing an order for such a vehicle.

**2008 Manufacturer's Suggested Retail Price, excludes the Delivery, Processing and Handling Fee of \$660 for Cars and \$685 for Trucks, Vans and SUVs. (Historically, vehicle manufacturers and distributors have charged a separate fee for processing, handling and delivering vehicles to dealerships. Toyota's charge for these services is called the "Delivery, Processing and Handling Fee" and is based on the value of the processing, handling and delivery services Toyota provides as well as Toyota's overall pricing structure. Toyota may make a profit on the Delivery, Processing and Handling Fee", Excludes taxes, license, title and available or regionally required equipment. The Delivery, Processing and Handling Fee, I, GA, LA, MS, NC, OK, SC and TX will be higher. Actual dealer price may vary. Pricing, specifications, standard features and available equipment are based on information available when this page was produced and are subject to change without notice.

*** 2008 EPA-estimated mileage. For model year 2008, the EPA has revised the way the estimated fuel economy rating is determined. Actual mileage will vary

		1	[I			I	[1	1	[
 not available standard optional part of package 	4x2 Regular Cab 5- Speed Manual	4x2 Regular Cab 4- Speed Auto	4x2 Access Cab 5- Speed Manual	4x2 Access Cab 4- Speed Auto	4x2 Regular Cab PreRunner 5-Speed Manual	4x2 X- Runner V6 6-Speed Manual	4x2 Access Cab PreRunner 5-Speed Manual	4x2 Access Cab PreRunner V6 6-Speed Manual	4x2 Access Cab PreRunner V6 5-Speed Auto	4x2 Double Cab PreRunner V6 5-Speed Auto	4x2 Double Cab PreRunner Long Bed V6 5-Speed Auto
MSRP**	\$14,280	\$15,180	\$17,720	\$18,620	\$15,150	\$24,045	\$18,480	\$19,935	\$20,815	\$22,540	\$23,040
Model Number	7103	7104	7113	7114	7131	7153	7161	7163	7164	7188	7190
				EXTER	IOR						
Fiber-reinforced Sheet-Molded Composite (SMC) inner bed with steel outer panels, storage compartments, rail caps and removable tailgate	S	S	S	S	S	S	S	S	S	S	S
Deck rail system with four adjustable tie- down cleats	S	S	S	S	S	S	S	S	S	S	S
115V/400-watt deck-mounted power outlet	-	-	-	-	-	S	Р	P	Р	Р	Р
Dual rear-hinged access doors	-	-	S	S	-	S	S	S	S	-	-
Black grille, bumpers, handles and outside mirrors; argent grille surround	S	S	S	S	S	-	S	S	S	S	S
Black overfenders	-	-	-	-	S [1]	-	S [1]	S [1]	S [1]	S [1]	S [1]
Front skid plate	-	-	-	-	S	-	S	S	S	S	S
Engine skid plate	-	-	-	-	S	-	Р	P	Р	Р	Р
Fog lamps	-	-	-	-	-	S	-	P	Р	Р	Р
Color-keyed hood scoop	-	-	-	-	-	S	-	P	Р	Р	Р
Color-keyed front bumper and chrome rear bumper	-	-	Р	Р	Р	-	Р	P	Р	Р	Р
Rear mudguards	S	S	S	S	S	-	S	S	S	S	S
Color-keyed bumpers, overfenders, grille surround, door handles, power mirrors and body kit	-	-	-	-	-	S	Р	Ρ	Р	Р	Р
Limited-slip rear differential	-	-	-	-	-	S	-	0 [2]	0 [2]	0	0
Electronic locking limited-slip differential	-	-	-	-	-	-	Р	P	Р	Р	Р
Automatic Limited-Slip Differential (Auto LSD)	Р	Р	Р	Р	Р	-	Р	P	Р	Р	Р

**2008 Manufacturer's Suggested Retail Price, excludes the Delivery, Processing and Handling Fee of \$660 for Cars and \$665 for Trucks, Vans and SUVs. (Historically, vehicle manufacturers and distributors have charged a separate fee for processing, handling and delivering vehicles to dealerships. Toyota's charge for these services is called the "Delivery, Processing and Handling Fee" and is based on the value of the processing, handling and delivery services Toyota royota's coverall pricing structure. Toyota may make a profit on the Delivery, Processing and Handling Fee". Excludes taxes, license, title and available or regionally required equipment. The Delivery, Processing and Handling Fee.) Excludes taxes and is based on information available when this page was produced and are subject to change without notice.

*This vehicle eBrochure is designed to identify vehicles commonly available in your area. If you would prefer to purchase a vehicle with no options or additional options, please contact your local dealer to check for current availability or the possibility of placing an order for such a vehicle.

© 2007 Toyota Motor Sales, U.S.A., Inc. Produced 09.11.07



 not available standard optional part of package 	4x2 Regular Cab 5- Speed Manual	4x2 Regular Cab 4- Speed Auto	4x2 Access Cab 5- Speed Manual	4x2 Access Cab 4- Speed Auto	4x2 Regular Cab PreRunner 5-Speed Manual	4x2 X- Runner V6 6-Speed Manual	4x2 Access Cab PreRunner 5-Speed Manual	4x2 Access Cab PreRunner V6 6-Speed Manual	4x2 Access Cab PreRunner V6 5-Speed Auto	4x2 Double Cab PreRunner V6 5-Speed Auto	4x2 Double Cab PreRunner Long Bed V6 5-Speed Auto
X-brace tuned suspension with gas-filled Bilstein [®] shock absorbers and rear stabilizer bar	-	-	-	-	-	S	-	-	-	-	-
Two-speed windshield wipers	S	S	S	S	S	-	S	S	S	S	S
Variable speed windshield wipers	-	-	P	Р	Р	S	P	P	Р	P	P
Sliding rear window	0	0	-	-	0	-	0	0	0	-	-
Sliding rear window with privacy glass	[7]	[7]	O P	O P	O P	S	OP	OP	OP	OP	<mark>o</mark> P
Fixed cargo bed tie-down points (2)	S	S	S	S	S	S	S	S	S	S	S
15-in. steel wheels with P215/70R15 tires	S	S	-	-	-	-	-	-	-	-	-
15-in. styled steel wheels with P215/70R15 tires	Р	Р	S	S	-	-	-	-	-	-	-
16-in. styled steel wheels with P245/75R16 tires	-	-	-	-	S	-	S	S	S	S	S
16-in. alloy wheels with P245/75R16 tires [3]	-	-	-	-	-	-	0	0	0	0	0
16-in. alloy wheels with P265/70R16 tires [4]	-	-	-	-	-	-	P	P	Р	P	P
17-in. alloy wheels with P265/65R17 tires [5]	-	-	-	-	-	-	<mark>0</mark> P	<mark>0</mark> P	<mark>o</mark> P	<mark>o</mark> P	<mark>0</mark> P
18-in. alloy wheels with P255/45R18 Bridgestone Potenza RE 050A tires [6]	-	-	-	-	-	S	-	-	-	-	-
Full-size spare tire	S	S	S	S	S	S	S	S	S	S	S
				INTER	OR						
Defroster-linked air conditioning	Р	Р	S	S	Р	S	S	S	S	S	S
Cruise control	-	-	P	Р	-	S	Р	P	Р	Р	P
Cloth-faced tilt-forward bench seat with adjustable headrests	S	S	-	-	S	-	-	-	-	-	-
Fabric-trimmed front bucket seats with passenger-side fold-flat seat, adjustable headrests and center console	-	-	S	S	Р	-	S	S	S	S	S

2007 Toyota Motor Sales, U.S.A., Inc. Produced 09.11.07

0

*This vehicle eBrochure is designed to identify vehicles commonly available in your area. If you would prefer to purchase a vehicle with no options or additional options, please contact your local dealer to check for current availability or the possibility of placing an order for such a vehicle.

			[[
 not available standard optional part of package 	4x2 Regular Cab 5- Speed Manual	4x2 Regular Cab 4- Speed Auto	4x2 Access Cab 5- Speed Manual	4x2 Access Cab 4- Speed Auto	4x2 Regular Cab PreRunner 5-Speed Manual	4x2 X- Runner V6 6-Speed Manual	4x2 Access Cab PreRunner 5-Speed Manual	4x2 Access Cab PreRunner V6 6-Speed Manual	4x2 Access Cab PreRunner V6 5-Speed Auto	4x2 Double Cab PreRunner V6 5-Speed Auto	4x2 Double Cab PreRunner Long Bed V6 5-Speed Auto
Driver's seat with adjustable lumbar support	-	-	P	Р	-	-	Р	P	P	S	S
Sport seats with sport fabric trim and driver's-seat adjustable lumbar support	-	-	-	-	-	S	Р	P	Р	Р	Р
Tumble-flat rear seats with under-seat storage	-	-	S	S	-	S	S	S	S	-	-
60/40 split rear bench seat with adjustable headrests and under-seat storage	-	-	-	-	-	-	-	-	-	S	S
Rear bulkhead storage	-	-	-	-	-	-	-	-	-	S	S
Overhead console with maplights, garage door opener bin and sunglasses storage	-	-	S	S	-	S	S	S	S	S	S
Full carpeting	S	S	S	S	S	S	S	S	S	S	S
Power windows, door locks and outside mirrors	-	-	P	Р	-	S	Р	P	P	S	S
Remote keyless entry system	-	-	P	Р	-	S	Р	P	P	Р	Р
Leather-wrapped steering wheel and shift lever	-	-	Р	Р	-	S	Р	P	P	Р	P
LED-illuminated gauges with speedometer, tachometer, coolant temperature/fuel level gauges and warning light, digital clock and tripmeter	S	S	S	S	S	S	S	S	S	S	S
Tilt/telescopic steering wheel	S	S	S	S	S	S	S	S	S	S	S
AM/FM/CD with six speakers (four speakers on Regular Cab)	S	S	S	S	S	-	S	S	S	S	S
AM/FM/CD with 6-disc changer, six speakers and steering wheel audio controls	-	-	0	0	-	S	0	0	0	0	0
BL [®] AM/FM/CD with 6-disc changer, six speakers and subwoofer, amplifier and steering wheel audio controls	-	-	-	-	-	-	-	-	-	0	0
Rear-seat heater ducts	-	-	-	-	-	-	-	-	-	S	S
Dual 12V auxiliary power outlets (one, plus cigarette lighter)	S	S	S	S	S	S	S	S	S	S	S
Sun visors with passenger-side vanity mirror	S	S	S	S	S	-	S	S	S	S	S



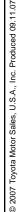
*This vehicle eBrochure is designed to identify vehicles commonly available in your area. If you would prefer to purchase a vehicle with no options or additional options, please contact your local dealer to check for current availability or the possibility of placing an order for such a vehicle.

0



 not available standard optional part of package 	4x2 Regular Cab 5- Speed Manual	4x2 Regular Cab 4- Speed Auto	4x2 Access Cab 5- Speed Manual	4x2 Access Cab 4- Speed Auto	4x2 Regular Cab PreRunner 5-Speed Manual	4x2 X- Runner V6 6-Speed Manual	4x2 Access Cab PreRunner 5-Speed Manual	4x2 Access Cab PreRunner V6 6-Speed Manual	Cab PreRunner	4x2 Double Cab PreRunner V6 5-Speed Auto	4x2 Doub Cab PreRunne Long Bee V6 5-Spee Auto
Fabric-trimmed sun visors with sliding extensions and vanity mirror	-	-	Ρ	Р	-	S	Р	Ρ	Ρ	Р	Р
Sculpted door trim with fabric insert, map bocket and two bottle holders	S	S	S	S	S	S	S	S	S	S	S
Three front cup holders	S	S	S	S	S	S	S	S	S	S	S
Dual rear cup holders	-	-	S	S	-	S	S	S	S	S	S
				SAFE	ТΥ						
Driver and front passenger airbags with Advanced Airbag System [8]	S	S	S	S	S	S	S	S	S	S	S
Front passenger airbag cutoff switch [9]	-	-	S	S	-	S	S	S	S	-	-
Driver and front passenger seat-mounted ide airbags, front and rear side curtain airbags [8]	-	-	-	-	-	-	-	-	-	0	0
4-wheel Anti-lock Brake System (ABS) with Electronic Brake-force Distribution (EBD) and Brake Assist [10]	S	S	S	S	S	S	S	S	S	S	S
Driver and front passenger seatbelts with pretensioner, force limiters and adjustable shoulder anchors	S	S	S	S	S	S	S	S	S	S	S
B-point seatbelts in all front seating positions with driver-side Emergency Locking Retractor (ELR) and front passenger Automatic/Emergency Locking Retractor (ALR/ELR)	S	S	S	S	S	S	S	S	S	S	S
3-point seatbelts with ELR and ALR in all ear seating positions	-	-	S	S	-	S	S	S	S	S	S
Side-impact door beams in all doors	S	S	S	S	S	S	S	S	S	S	S
Child Restraint System (CRS) lower anchors - front passenger seat on Regular Cab and Access Cab and rear outboard seats on Double Cab	S	S	S	S	S	S	S	S	S	S	S
Child Restraint System (CRS) top tether inchors - passenger and center front seat in Regular Cab with bench seat, assenger seat on Regular Cab with bucket eats, front passenger seat on Access Cab ind all rear seating positions on Double ab	S	S	S	S	S	S	S	S	S	S	S







 not available standard optional part of package 	4x2 Regular Cab 5- Speed Manual	4x2 Regular Cab 4- Speed Auto	4x2 Access Cab 5- Speed Manual	4x2 Access Cab 4- Speed Auto	4x2 Regular Cab PreRunner 5-Speed Manual	4x2 X- Runner V6 6-Speed Manual	4x2 Access Cab PreRunner 5-Speed Manual	4x2 Access Cab PreRunner V6 6-Speed Manual	Cab PreRunner	4x2 Double Cab PreRunner V6 5-Speed Auto	4x2 Double Cab PreRunner Long Bed V6 5-Speed Auto
Child-protector rear door locks	-	-	-	-	-	-	-	-	-	S	S
Power window lockout	-	-	-	-	-	-	-	-	-	S	S
Daytime Running Lights (DRL)	0	0	0	0	0	0	0	0	0	0	0
Rear center high-mount stop lamp (CHMSL)	S	S	S	S	S	S	S	S	S	S	S
Engine immobilizer	-	-	-	-	-	S	-	S	S	S	S





Options*

2008 TACOMA

Tacoma Packages

Enhancement Package (HE):

- Defroster-linked air conditioning
- 15-in. styled steel wheels with P215/70R15 tires

Standard Package #1 (BZ):

- Defroster-linked air conditioning
- Sliding rear window

Standard Package #2 (BY):

- Defroster-linked air conditioning
- Bucket seats with center console
- Sliding rear window

Convenience Package (CP):

- Power windows/door locks/outside mirrors
- Remote keyless entry system
- Cruise control
- Sliding rear window with privacy glass [7]

SR5 Package #1 (SE):

- Standard Package #2
- Chrome grille surround and rear bumper
- Color-keyed front bumper and overfenders
- Metallic-tone instrument panel trim
- Variable intermittent windshield wipers
- Sun visors with sliding extensions and vanity mirror
- SR5 badging
- Upgraded seat fabric

SR5 Package #2 (SL):

- Convenience Package
- Chrome grille surround and rear bumper
- Color-keyed front bumper and color-keyed overfenders (PreRunner models only)
- Metallic-tone instrument panel trim
- Leather-wrapped steering wheel and shift lever •
- Variable intermittent windshield wipers .
- Sun visors with sliding extensions and vanity mirror •
- SR5 badging •
- Upgraded seat fabric •
- Driver's seat with lumbar support
- Fog lamps (V6 models only)

TRD Off-Road Package (OC):

- SR5 Package #2
- Off-road tuned suspension with Bilstein® shocks •
- 16-in. alloy wheels with P265/70R16 BFGoodrich® Rugged Trail T/A tires
- Locking rear differential .
- Engine skid plate and fuel tank protector ٠
- Front tow hook •
- 115V/400-watt deck-mounted power outlet ٠
- Multi-function overhead console with compass and temperature gauge ٠
- Sport seats with sport fabric and driver's lumbar support ٠
- TRD Off-Road graphics (V6 models only) •

TRD Off-Road Rugged Trail Package (SF):

- TRD Off-Road Package
- 16-in. black Baja alloy wheels with P265/70R16 BFGoodrich® Rugged Trail T/A tires •
- Black off-road overfenders
- Unique TRD Off-Road graphics
- Accessory front skid plate
- Unique all-weather floor mats

TRD Sport Package #1 (PY):

- Sport suspension with Bilstein® shocks •
- 17-in. alloy wheels with P265/65R17 tires .
- Limited-slip rear differential
- 115V/400-watt deck-mounted power outlet •
- Fog lamps ٠
- Power windows/door locks/outside mirrors ٠
- Remote keyless entry system •
- Cruise control .

.

- Variable intermittent windshield wipers
- Multi-function overhead console with compass and outside temperature gauge .
 - Color-keyed grille surround/bumpers/mirrors/door handles/overfenders
- Sliding rear window with privacy glass ٠
- Sport seats with driver's lumbar support and sport fabric trim ride
- Metallic-tone instrument panel trim

Leather-wrapped steering wheel and shifter

Options*



- Sun visors with sliding extensions and vanity mirror
 TRD Sport graphics (V6 models only)

TRD Sport Package #2 (PM):

- TRD Sport Package #1
 Auto-dimming electrochromic rearview mirror

V6 Towing Package [11]:

- •
- Class-4 towing hitch Transmission oil cooler (automatic transmission models) Supplemental engine oil cooler Heavy-duty battery 130-amp alternator •
- ٠
- •
- ٠
- 7-pin connector with converter



Specifications

	4x2 Regular Cab 5- Speed Manual	4x2 Regular Cab 4- Speed Auto	4x2 Access Cab 5- Speed Manual	4x2 Access Cab 4- Speed Auto	4x2 Regular Cab PreRunner 5-Speed Manual	4x2 X- Runner V6 6-Speed Manual	4x2 Access Cab PreRunner 5-Speed Manual	4x2 Access Cab PreRunner V6 6- Speed Manual	4x2 Access Cab PreRunner V6 5- Speed Auto	4x2 Double Cab PreRunner V6 5- Speed Auto	4x2 Double Cab PreRunner Long Bed V6 5- Speed Auto
MSRP**	\$14,280	\$15,180	\$17,720	\$18,620	\$15,150	\$24,045	\$18,480	\$19,935	\$20,815	\$22,540	\$23,040
Model Number	7103	7104	7113	7114	7131	7153	7161	7163	7164	7188	7190
		MEC	CHANICAL	_/PERFOF	MANCE						
Engine	2.7-liter DO	HC EFI 4-cyl 180 ll	linder with V bft. @ 3800		֎ 5200 rpm	4.0-liter DOHC EFI V6 with VVT-i 236 hp @ 5200 rpm 266 lbft. @ 4000 rpm	2.7-liter DOHC EFI 4-cylinder with VVT-i 159 hp @ 5200 rpm 180 lbft. @ 3800 rpm		DOHC EFI Vé 0 rpm 266 lb.		
			TRAN	SMISSION	N						
5-speed manual transmission	Standard	NA	Standard	NA	Standard	NA	Standard		N	A	
6-speed manual transmission			NA			Standard	NA	Standard		NA	
4-speed electronically controlled automatic overdrive transmission with intelligence (ECT-i)	NA	Standard	NA	Standard				NA			
5-speed electronically controlled automatic overdrive transmission with intelligence (ECT-i)				N	A					Standard	
Final axle ratio	3.31	3.58	3.31	3.58	4.10	3.15	4.10		3.7	73	
		BOI	DY/SUSPE	ENSION/C	HASSIS						
Body construction			One-piec	e frame rails	with seven c	cross membe	rs and fully t	boxed front s	ub-frame		
Front suspension				С	oil-spring do	uble wishbon	ie suspensio	'n			
Rear suspension			Leaf spri	ing suspensi	on with stage	gered outboa	rd-mounted	gas shock at	osorbers		
Front stabilizer bar (dia., in.)			1.18			1.18 (0.98 rear)			1.18		
	ļ					ieai)	l				

**2008 Manufacturer's Suggested Retail Price, excludes the Delivery, Processing and Handling Fee of \$660 for Cars and \$665 for Trucks, Vanis and SUVs. (Historically, vehicle manufacturers and distributors have charged a separate fee for processing, handling and delivering vehicles to dealerships. Toyota's charge for these services is called the "Delivery, Processing and Handling Fee" and is based on the value of the processing, handling and delivery services Toyota royota's overall pricing structure. Toyota may make a profit on the Delivery, Processing and Handling Fee", Excludes taxes, license, title and available or regionally required equipment. The Delivery, Processing and Handling Fee.) Excludes taxes, license, title and available or regionally required equipment. The Delivery, Processing and Handling Fee.) Excludes taxes, license, title and available or regionally required equipment. The Delivery, Processing and Handling Fee.) Excludes taxes, license, title and available or regionally required equipment. The Delivery, Processing and Handling Fee.) Excludes taxes, license, title and available or regionally required equipment. The Delivery, Processing and Handling Fee.) Excludes taxes, license, title and available or regionally required equipment. The Delivery, Processing and Handling Fee.) Excludes taxes, license, title and available when this page was produced and are subject to change without notice.

Specification	าร							2008	TACO	MA	P
50.7										1	
	4x2 Regular Cab 5- Speed Manual	4x2 Regular Cab 4- Speed Auto	4x2 Access Cab 5- Speed Manual	4x2 Access Cab 4- Speed Auto	4x2 Regular Cab PreRunner 5-Speed Manual	4x2 X- Runner V6 6-Speed Manual	4x2 Access Cab PreRunner 5-Speed Manual	4x2 Access Cab PreRunner V6 6- Speed Manual	4x2 Access Cab PreRunner V6 5- Speed Auto	4x2 Double Cab PreRunner V6 5- Speed Auto	4x2 Double Cab PreRunnel Long Bed V6 5- Speed Auto
Steering wheel turns, lock-to-lock		3.4	13		3.64	3.43			3.64		
Power-assisted ventilated front disc brakes (dia., in.)		10.	83		12.56	10.83			12.56		
Rear brakes				Rea	ır 10-in. drum	brakes with	tandem boo	oster			
4-wheel Anti-lock Brake System (ABS) with Electronic Brake-force Distribution (EBD) and Brake Assist [10]						Standard					
		EX		IEASURE	MENTS		-				
Overall height (in.)		65	.7		69.9	65.2		69.9		70).1
Overall width (in.)		72	.2		74.6	74.0			74.6		
Overall length (in.)	190).4	208	3.1	190.4			208.1			221.3
Wheelbase (in.)	109	9.4	12	7.2	110.0	127.2		12	7.8		140.9
Bed length (in.)					73.5					60.3	73.5
Bed height (in.)						18.0					
Bed width (in., total/between wheelwells)						56.7/41.5	-				
Track (in., front/rear)		61.0/	61.0		63.0/63.4	62.2/62.2			63.0/63.4		
Turning circle diameter, curb-to-curb (ft.)	36	.7	42	.3	36.1	42.0		42.3		40.7	44.0
		INT		EASURE	MENTS					1	
Head room (in., front/rear)	40.0	/NA	39.9/	35.2	40.0/NA		39.9/	/35.2		40.1	/38.5
Hip room (in., front/rear)	53.6	/NA	53.6/	53.6	53.6/NA		53.6/	/53.6		53.6	/55.2
Leg room (in., front/rear)	41.7	/NA	41.7/	28.2	41.7/NA		41.7/	/28.2		41.7	/32.6
Shoulder room (in., front/rear)	58.1	/NA	57.7/	57.7	58.1/NA		57.7/	/57.7		57.7	/59.3
Interior passenger volume (cu. ft., front/rear)	56.1	/NA	55.6/	33.1	56.1/NA		55.6/	/33.1		55.8	/43.1
Maximum seating capacity	3		2	Ļ	3		4	4		Į	5
				HIGHWA	/						
		6									

© 2007 Toyota Motor Sales, U.S.A., Inc. Produced 09.11.07

Specifications

	4x2 Regular Cab 5- Speed Manual	4x2 Regular Cab 4- Speed Auto	4x2 Access Cab 5- Speed Manual	4x2 Access Cab 4- Speed Auto	4x2 Regular Cab PreRunner 5-Speed Manual	4x2 X- Runner V6 6-Speed Manual	4x2 Access Cab PreRunner 5-Speed Manual	4x2 Access Cab PreRunner V6 6- Speed Manual	4x2 Access Cab PreRunner V6 5- Speed Auto	4x2 Double Cab PreRunner V6 5- Speed Auto	4x2 Double Cab PreRunner Long Bed V6 5- Speed Auto
Approach/departure angle (degrees)		27/2	20		35/26	19/19		35/	26		35/25
Ramp breakover angle (degrees)	21		20)	27	15		21	1		20
Minimum running ground clearance		8.	1		9.5	7.5			9.5		
	WEI	GHTS AN	ID PAYLC	AD/TOW	ING CAP	CITIES					I
Curb weight (lb.)	3200	3220	3490	3510	3380	3735	3670	3730	3755	3855	3910
Gross Vehicle Weight Rating (GVWR) (lb.)	455	0	485	50	5000	4600		5250		53	50
Payload [12] (lb.)	1350	1380	1360	1340	1620	865	1580	1520	149	95	1440
Tongue load (lb., standard/maximum)						350					
Standard towing capacity (lb.) [11]						3500					
Maximum towing capacity (lb.) [11] [13]			350	00					6500		
Gross Combined Weight Rating (GCWR) (lb.) (with Towing Package)		750	00		8000	NA	8000		8100 (1	1,100)	
		1	Т	IRES	i						
Wheels	15-in. s	steel	15-in. sty	ed steel	16-in. styled steel	18-in. alloy		16-	in. styled ste	el	
Standard tire size		P215/7	0R15		P245/75R1 6	P255/45R1 8 [6]		I	P245/75R16		
Tire type		All-Se	ason		Mud-and- Snow	Bridgeston e Potenza [6]		М	ud-and-Snov	v	
	EF	A MILEA	GE ESTIN	ATES/C	APACITIE	S [14]					
Miles Per Gallon (City/Highway)	20/25	19/25	20/25	19/25	20/25	15/19	20/25	15/19		16/20	
Fuel tank (gal.)						21					

© 2007 Toyota Motor Sales, U.S.A., Inc. Produced 09.11.07

EXTERIOR ACCESSORIES



7 Pin to 4 Pin Adaptor \$13.00 Installed MSRP*



Bed Mat \$119.00 Installed MSRP*



Cargo Divider \$279.00 Parts Only MSRP**



Exhaust Tip by Valor \$69.00 Installed MSRP*



2008 TACOMA

Hood Protector \$119.00 Installed MSRP*



Baja 16 Alloy Wheels \$695.00 Installed MSRP*



Bedrug Carpet Bedliner by Wise Industries \$379.00 Parts Only MSRP**



Cargo Net \$49.00 Installed MSRP*



Fork Mount Bike Attachment \$49.00 Parts Only MSRP**



Mini Tie Down \$40.00 Installed MSRP*



Bed Extender \$282.00 Installed MSRP*



Cargo Cross Bars \$124.00 Parts Only MSRP**



Cleat Tie Down \$25.00 Parts Only MSRP**



Front Skid Plate \$205.00 Installed MSRP*



Roof Rack \$339.00 Installed MSRP*



Installed MSRP is the Manufacturer's Suggested Retail Price for accessories installed by the manufacturer. Actual prices for dealer installed accessories may vary. Please see your local Toyota dealer for pricing. Prices and product availability are subject to change without notice.
 Installation not included. See your local Toyota dealer for installed pricing. Prices and product availability are subject to change without notice.

EXTERIOR ACCESSORIES



Running Boards C Cab \$369.00 Installed MSRP* D Cab \$399.00 Installed MSRP*



Spare Tire Lock \$64.00 Installed MSRP*



Super Sport Shell by SnugTop C & D Cab Long Bed \$1799.00 Installed MSRP* D Cab Short Bed \$1699.00 Installed MSRP*



Tow Hitch \$455.00 Installed MSRP*



Storage Boxes Small \$275.00 Parts Only MSRP** Large \$599.00 Parts Only MSRP**



Tube Steps Reg. Cab \$379.00 Installed MSRP* C/D Cab Short Bed \$439.00 Installed MSRP* D Cab Long Bed \$449.00 Installed MSRP*



Wheel Locks \$65.00 Installed MSRP*

INTERIOR ACCESSORIES



All Weather Mats Reg. Cab \$55.00 Parts Only MSRP** Access & D Cab \$99.00 Parts Only MSRP**



Ashtray/Retainer \$18.00 Parts Only MSRP**



2008 TACOMA

Carpet Floor Mats (4pc) & Door Sill Reg. Cab \$115.00 Installed MSRP* C Cab \$179.00 Installed MSRP* D Cab \$199.00 Installed MSRP*



Door Sill Protector Reg. & C Cab \$27.00 Parts Only MSRP** D Cab \$30.00 Parts Only MSRP**



Auto Dimming Mirror \$269.00 Installed MSRP*



Emergency Assistance Kit \$70.00 Installed MSRP*

PAGE 14 of 17

Installed MSRP is the Manufacturer's Suggested Retail Price for accessories installed by the manufacturer. Actual prices for dealer installed accessories may vary. Please see your local Toyota dealer for pricing. Prices and product availability are subject to change without notice.

DEAI

** Installation not included. See your local Toyota dealer for installed pricing. Prices and product availability are subject to change without notice.

INTERIOR ACCESSORIES



First Aid Kit \$29.00 Installed MSRP*



Seat Covers \$199.00 Parts Only MSRP**



Shifter Knob by OBX Racing \$49.00 Installed MSRP*



Sport Pedals by OBX Racing \$79.00 Parts Only MSRP**



RS3200 + Security System \$479.00 Installed MSRP*




PERFORMANCE

ACCESSORIES


TRD Cat-Back Exhaust System V6 C & D Cab \$520.00 Installed MSRP* V6 D Cab Long Bed \$535.00 Installed MSRP*

These interior accessories are also available:

- TRD 16" 5-Spoke Silver Finish
- TRD Cold Air Intake
- TRD High Performance Brake Kit
- TRD Performance Air Filter
- TRD Performance Shocks
- TRD Quickshifter



2008 TACOMA



PAGE 15 of 17 * Installed MSRP is the Manufacturer's Suggested Retail Price for accessories installed by the manufacturer. Actual prices for dealer installed accessories may vary. Please see your local Toyota dealer for pricing. Prices and product availability are subject to change without notice.

** Installation not included. See your local Toyota dealer for installed pricing. Prices and product availability are subject to change without notice.

Warranties / Disclaimers

WARRANTIES

Basic: 36 months/36,000 miles (all components other than normal wear and maintenance items).

Powertrain: 60 months/60,000 miles (engine, transmission/transaxle, front-wheel drive, rear-wheel drive, seatbelts and airbags).

Rust-Through: 60 months/unlimited miles (corrosion perforation of sheet metal).

Federal Emission Coverage: Components under the federal emission defect warranty are covered for 36 months/36,000 miles and specified major emission control components are covered for 8 years/80,000 miles. Specified major emission control components under emission performance warranty are also covered for 8 years/80,000 miles. In addition, emission performance warranty is applicable for 24 months/24,000 miles in states and local jurisdictions that require a periodic EPA-approved inspection and maintenance program.

California Emission Control Coverage: In California and any other state that adopts California emission warranty provisions, performance warranty and defect warranty coverage is applicable for 36 months/50,000 miles, and specific control devices are covered for 7 years/70,000 miles.

Accessories: Warranty coverage is for 12 months, regardless of mileage. If the part or accessory is installed during the New Vehicle Limited Warranty period, coverage is for 12 months or the remainder of the applicable warranty coverage, whichever is greater, with the exception of car covers, which are covered for 12 months only.

You may be eligible for transportation assistance if it's necessary that your vehicle be kept overnight for repairs covered under warranty. Please see your authorized Toyota dealership for further details.

For complete details about Toyota's warranties, please visit www.toyota.com, refer to the applicable Owner's Warranty Information booklet or see your Toyota dealer.

In addition, there may be times when we will establish a special policy adjustment that will further defray repair costs. For details about the new vehicle limited warranty, see your Toyota dealer. And for complete details of Toyota's warranties, please refer to your Owner's Warranty.

DISCLAIMERS

All information in this eBrochure is based on data available at time of posting, is subject to change without notice and pertains specifically to continental U.S.A. vehicles only.

[1] Overfenders on SR5 Package, TRD Sport Package and Off-Road Package are color-keyed. [2] Requires Convenience Package.

[3] Requires SR5 Package (SE or SL).

[4] Requires TRD Off-Road Package.

[5] Requires TRD Sport Package.

[6] 18-in. tires are expected to experience greater tire wear than conventional tires. Tire life may be substantially less than 24,000 miles, depending on driving conditions.

[7] Privacy glass not available on Regular Cab.

[8] All the airbag (AB) systems are Supplemental Restraint Systems. All ABs (if installed) are designed to inflate only under certain conditions and in certain types of severe collisions: frontal and knee ABs typically inflate in frontal collisions; side and side curtain ABs in side collisions; Roll-Sensing Curtain ABs at a severe tilt degree, roll or lateral G-force. In all other accidents, the ABs will not inflate. To decrease the risk of injury from an inflating AB, always wear seatbelts, sit upright in the middle of the seat as far back as possible and do not lean against the door. Do not put objects in front of an AB or around the seatback. Do not use a rearward-facing child seat in any front passenger seat. The force of an inflating AB may cause serious injury or death. See your Owner's Manual for further information/warnings.

[9] Do not use a rearward-facing child seat in any front passenger seat without switching off the passenger-side airbag.

[10] Brake Assist is designed to help the driver take full advantage of the benefits of ABS. It is not a substitute for safe driving practices. Braking effectiveness also depends on proper brake-system maintenance and tire and road conditions.

[11] Before towing, confirm your vehicle and trailer are compatible, hooked up properly and that you have any necessary additional equipment. Do not exceed any Weight Ratings and follow all instructions in your Owner's Manual. The maximum you can tow depends on the total weight of any cargo, occupants and available equipment.

2008 TACOMA

[12] Payload is the GVWR minus curb weight and includes weight of occupants, optional equipment and cargo, limited by weight distribution. Payload is not the Vehicle Capacity Weight as defined by FMVSS 110, which will vary according to installed optional equipment.

[13] Maximum towing capacity and tongue capacity requires V6 engine with available Towing Package. See Owner's Manual for details.

[14] 2008 EPA-estimated mileage. For Model Year 2008, the EPA has revised the way the estimated fuel economy rating is determined. Actual mileage will vary.

Helpful Links

BUYER TOOLS:

Competitive Comparison http://www.toyota.com/compare

Toyota Financial Services www.toyotafinancial.com

Payment Estimator www.toyotafinancial.com/estimator/tfs/p e_zip.jsp

Find Local Specials www.buyatoyota.com

Request a Quote www.buyatoyota.com

Locate a Dealer http://www.toyota.com/dealers

Certified Used Vehicles http://www.toyota.com/tcuv

Warranty Info. www.toyotaownersonline.com/warranty

OWNER TOOLS:

Toyota Owner Resources www.toyotaownersonline.com

Vehicle Reference Guides http://prg.toyotapartsandservice.com/

Maintenance Guides http://smg.toyotapartsandservice.com/o wners.php

Toyota Service http://www.toyotaownersonline/service

Care Care Tips http://www.toyotaownersonline/carecare

Driver Tips http://www.toyotaownersonline/tips

Genuine Toyota Parts http://www.toyotaownersonline/parts

Do-It-Yourself Help http://www.toyotaownersonline.com/diy

GENERAL INFORMATION:

Toyota News http://www.toyota.com/news

Toyota Motorsports http://www.toyota.com/motorsports

Toyota NASCAR Racing http://www.toyota.com/pitpass

Toyota Community http://toyota.edmunds.com/community

Toyota Events http://www.toyota.com/events

Future Concept Vehicles http://www.toyota.com/future

Community Care http://www.toyota.com/community

QUESTIONS:

FAQs http://www.toyota.com/FAQ

Contact Toyota http://www.toyota.com/contact





Model Overview



4x4 Double Cab shown in Silver Streak Mica with available TRD Off-Road Package and Towing Package



Access Cab 4x4 V6 shown in Impulse Red with available TRD Off-Road Package



2008 TACOMA

4x4 Access Cab V6 interior shown in Graphite with available TRD Off-Road Package

	4x4 Regular Cab 5- Speed Manual	4x4 Access Cab 5- Speed Manual	4x4 Access Cab V6 6-Speed Manual	4x4 Access Cab V6 5-Speed Auto	4x4 Double Cab V6 6-Speed Manual	4x4 Double Cab V6 5-Speed Auto	4x4 Double cab V6 Longbed 5-Speed Auto
MSRP**	\$18,225	\$21,555	\$23,110	\$23,990	\$24,735	\$25,615	\$26,115
MPG City/Highway***	17/22	17/22	15/18	16/20	15/18	16/20	16/20
Seating	3	4	4	4	5	5	5

EXTERIOR COLOR OPTIONS*



INTERIOR COLOR OPTIONS*



*This vehicle eBrochure is designed to identify vehicles commonly available in your area. If you would prefer to purchase a vehicle with no options or additional options, please contact your local dealer to check for current availability or the possibility of placing an order for such a vehicle.

**2008 Manufacturer's Suggested Retail Price, excludes the Delivery, Processing and Handling Fee of \$660 for Cars and \$685 for Trucks, Vans and SUVs. (Historically, vehicle manufacturers and distributors have charged a separate fee for processing, handling and delivering vehicles to dealerships. Toyota's charge for these services is called the "Delivery, Processing and Handling Fee" and is based on the value of the processing, handling and delivery services Toyota provides as well as Toyota's overall pricing structure. Toyota may make a profit on the Delivery, Processing and Handling Fee", Excludes taxes, license, title and available or regionally required equipment. The Delivery, Processing and Handling Fee, I, GA, LA, MS, NC, OK, SC and TX will be higher. Actual dealer price may vary. Pricing, specifications, standard features and available equipment are based on information available when this page was produced and are subject to change without notice.

*** 2008 EPA-estimated mileage. For model year 2008, the EPA has revised the way the estimated fuel economy rating is determined. Actual mileage will vary.

 not available standard optional part of package MSRP** Model Number 	4x4 Regular Cab 5- Speed Manual \$18,225 7503	4x4 Access Cab 5- Speed Manual \$21,555 7513	4x4 Access Cab V6 6-Speed Manual \$23,110 7553	4x4 Access Cab V6 5-Speed Auto \$23,990 7554	4x4 Double Cab V6 6-Speed Manual \$24,735 7593	4x4 Double Cab V6 5-Speed Auto \$25,615 7594	4x4 Double cab V6 Longbed 5-Speed Auto \$26,115 7596
			EXTERIOR				
Fiber-reinforced Sheet-Molded Composite (SMC) inner bed with steel outer panels, storage compartments, rail caps and removable tailgate	S	S	S	S	8	S	S
Deck rail system with four adjustable tie- down cleats	S	S	S	0	S	S	S
115V/400-watt deck-mounted power outlet	-	P	Р	P	P	Р	-
Dual rear-hinged access doors	-	S	S	8	-	-	-
Black grille, bumpers, handles and outside mirrors; argent grille surround	S	S	S	S	S	S	S
Black overfenders	S [1]	S [1]	S [1]	S [1]	S [1]	<mark>(1</mark>)	<mark>S</mark> [1]
Front skid plate	S	S	S	S	S	S	S
Engine skid plate	S	P	Р	Ρ	P	Р	Р
Fog lamps	-	-	Р	P	P	Р	Р
Color-keyed hood scoop	-	-	Р	P	P	P	Р
Color-keyed front bumper and chrome rear bumper	Р	P	Р	Р	P	Р	Р
Front and rear mudguards	S	S	S	S	S	S	S
Color-keyed bumpers, overfenders, grille surround, door handles, power mirrors and body kit	-	P	P	P	P	P	Р
Limited-slip rear differential	-	-	0 [2]	0 [2]	0	0	0
Electronic locking limited-slip differential	-	P	Р	Р	P	Р	Р
Automatic Limited-slip Rear Differential (Auto LSD)	Р	P	Р	Р	P	Р	Р

**2008 Manufacturer's Suggested Retail Price, excludes the Delivery, Processing and Handling Fee of \$660 for Cars and \$665 for Trucks, Vans and SUVs. (Historically, vehicle manufacturers and distributors have charged a separate fee for processing, handling and delivering vehicles to dealerships. Toyota's charge for these services is called the "Delivery, Processing and Handling Fee" and is based on the value of the processing, handling and delivery services Toyota royota's coverall pricing structure. Toyota may make a profit on the Delivery, Processing and Handling Fee". Excludes taxes, license, title and available or regionally required equipment. The Delivery, Processing and Handling Fee.) Excludes taxes and is based on information available when this page was produced and are subject to change without notice.

*This vehicle eBrochure is designed to identify vehicles commonly available in your area. If you would prefer to purchase a vehicle with no options or additional options, please contact your local dealer to check for current availability or the possibility of placing an order for such a vehicle.



 not available standard optional part of package 	4x4 Regular Cab 5- Speed Manual	4x4 Access Cab 5- Speed Manual	4x4 Access Cab V6 6-Speed Manual	4x4 Access Cab V6 5-Speed Auto	4x4 Double Cab V6 6-Speed Manual	4x4 Double Cab V6 5-Speed Auto	4x4 Double cab V6 Longbed 5-Speed Auto
Two-speed windshield wipers	S	S	S	S	S	S	S
Variable speed windshield wipers	Р	Р	Р	Р	P	P	Р
Sliding rear window	O P	-	-	-	-	-	-
Sliding rear window with privacy glass	OP	O P	O P	O P	OP	O P	OP
Fixed cargo bed tie-down points (1)	S	S	S	S	S	S	S
16-in. styled steel wheels with P245/75R16 tires	S	S	S	S	S	S	S
16-in. alloy wheels with P245/75R16 tires [3]	-	0	0	0	0	0	0
16-in. alloy wheels with P265/70R16 tires [4]	-	P	Р	P	P	P	Р
17-in. alloy wheels with P265/65R17 tires [5]	-	<mark>o</mark> P	O P	<mark>o</mark> P	<mark>0</mark> P	<mark>o</mark> P	<u>o</u> P
Full-size spare tire	S	S	S	S	S	S	S
	•		INTERIOR				
Defroster-linked air conditioning	Р	S	S	S	S	S	S
Cruise control	-	P	Р	Р	P	P	Р
Cloth-faced tilt-forward bench seat with adjustable headrests	S	-	-	-	-	-	-
Fabric-trimmed front bucket seats with passenger-side fold-flat seat, adjustable headrests and center console	Р	S	S	S	S	S	S
Driver's seat with adjustable lumbar support	-	P	Р	Р	S	S	S
Sport seats with sport fabric trim and driver's-seat adjustable lumbar support	-	P	Р	Р	P	P	Р
Tumble-flat rear seats with under-seat storage	-	S	S	S	-	-	-
60/40 split rear bench seat with adjustable headrests and under-seat storage	-	-	-	-	S	S	S
60/40 split rear bench seat with adjustable headrests and under-seat	-		_	-	S	S	S

*This vehicle eBrochure is designed to identify vehicles commonly available in your area. If you would prefer to purchase a vehicle with no options or additional options, please contact your local dealer to check for current availability or the possibility of placing an order for such a vehicle.



 not available standard optional part of package 	4x4 Regular Cab 5- Speed Manual	4x4 Access Cab 5- Speed Manual	4x4 Access Cab V6 6-Speed Manual	4x4 Access Cab V6 5-Speed Auto	4x4 Double Cab V6 6-Speed Manual	4x4 Double Cab V6 5-Speed Auto	4x4 Double cab V6 Longbed 5-Speed Auto
Rear bulkhead storage	-	-	-	-	S	S	S
Overhead console with maplights, garage door opener bin and sunglasses storage	-	S	S	S	S	S	S
Full carpeting	S	S	S	S	S	S	S
Power windows, door locks and outside mirrors	-	P	Р	P	S	S	S
Remote keyless entry system	-	P	Р	Р	Р	P	Р
Leather-wrapped steering wheel and shift lever	-	P	Р	Р	Р	P	P
LED-illuminated gauges with speedometer, tachometer, coolant temperature/fuel level gauges and warning light, digital clock and tripmeter	S	S	S	S	S	S	S
Tilt/telescopic steering wheel	S	S	S	S	S	S	S
AM/FM/CD with six speakers (four speakers on Regular Cab)	S	S	S	S	S	S	S
AM/FM/CD with 6-disc changer, six speakers and steering wheel audio controls	-	0	0	0	0	0	0
JBL [®] AM/FM/CD with 6-disc changer, six speakers and subwoofer, amplifier and steering wheel audio controls	-	-	-	-	0	0	0
Rear-seat heater ducts	-	-	-	-	S	S	S
Dual 12V auxiliary power outlets (one, plus cigarette lighter)	S	S	S	S	S	S	S
Sun visors with passenger-side vanity mirror	S	S	S	S	S	S	S
Fabric-trimmed sun visors with sliding extensions and vanity mirror	-	P	Р	Р	Р	P	P
Sculpted door trim with fabric insert, map pocket and two bottle holders	S	S	S	S	S	S	S
Three front cup holders	S	S	S	S	S	S	S
Dual rear cup holders	-	S	S	S	S	S	S



*This vehicle eBrochure is designed to identify vehicles commonly available in your area. If you would prefer to purchase a vehicle with no options or additional options, please contact your local dealer to check for current availability or the possibility of placing an order for such a vehicle.

0



 not available standard optional part of package 	4x4 Regular Cab 5- Speed Manual	4x4 Access Cab 5- Speed Manual	4x4 Access Cab V6 6-Speed Manual	4x4 Access Cab V6 5-Speed Auto	4x4 Double Cab V6 6-Speed Manual	4x4 Double Cab V6 5-Speed Auto	4x4 Double cab V6 Longbed 5-Speed Auto
			SAFETY				
Driver and front passenger airbags with Advanced Airbag System [8]	S	S	S	S	S	S	S
Front passenger airbag cutoff switch [9]	-	S	S	S	-	-	-
Driver and front passenger seat-mounted side airbags, front and rear side curtain airbags [8]	-	-	-	-	0	0	0
I-wheel Anti-lock Brake System (ABS) vith Electronic Brake-force Distribution EBD) and Brake Assist [10]	S	S	S	8	S	S	S
Driver and front passenger seatbelts with pretensioner, force limiters and adjustable shoulder anchors	S	S	S	S	S	S	S
B-point seatbelts in all front seating positions with driver-side Emergency ocking Retractor (ELR) and front passenger Automatic/Emergency Locking Retractor (ALR/ELR)	S	S	S	S	S	S	S
B-point seatbelts with ELR and ALR in all ear seating positions	-	S	S	S	S	S	S
Side-impact door beams in all doors	S	S	S	S	S	S	S
Child Restraint System (CRS) lower Inchors front passenger seat on Regular Cab and Access cab and rear Putboard seats on Double Cab	S	S	S	S	S	S	S
Child Restraint System (CRS) top tether anchors passenger and center front seat on Regular Cab with bench seat, bassenger seat on Regular Cab with pucket seats, front passenger seat on Access Cab and all rear seating positions on Double Cab	S	S	S	S	S	S	S
Child-protector rear door locks	-	-	-	-	S	S	S
Power window lockout	-	-	-	-	S	S	S
Daytime Running Lights (DRL)	0	0	0	0	0	0	0
Rear center high-mount stop lamp CHMSL)	S	S	S	S	S	S	S

*This vehicle eBrochure is designed to identify vehicles commonly available in your area. If you would prefer to purchase a vehicle with no options or additional options, please contact your local dealer to check for current availability or the possibility of placing an order for such a vehicle.

2007 Toyota Motor Sales, U.S.A., Inc. Produced 09.11.07

0

 not available standard optional part of package 	4x4 Regular Cab 5- Speed Manual	4x4 Access Cab 5- Speed Manual	4x4 Access Cab V6 6-Speed Manual	4x4 Access Cab V6 5-Speed Auto	4x4 Double Cab V6 6-Speed Manual	4x4 Double Cab V6 5-Speed Auto	4x4 Double cab V6 Longbed 5-Speed Auto
Engine immobilizer	-	-	S	S	S	S	S





Options*

2008 TACOMA

Tacoma Packages

Standard Package #1 (BZ):

- Defroster-linked air conditioning
- Sliding rear window

Standard Package #2 (BY):

- Defroster-linked air conditioning
- Bucket seats with center console
- Sliding rear window

Convenience Package (CP):

- Power windows/door locks/outside mirrors
- Remote keyless entry system
- Cruise control
- Sliding rear window with privacy glass [7]

SR5 Package #1 (SE):

- Standard Package #2 •
- Chrome grille surround and rear bumper
- Color-keyed front bumper and overfenders
- Metallic-tone instrument panel trim
- Variable intermittent windshield wipers
- Sun visors with sliding extensions and vanity mirrors
- SR5 badging
- Upgraded seat fabric

SR5 Package #2 (SL):

- Convenience Package
- Chrome grille surround and rear bumper
- Color-keyed front bumper and color-keyed overfenders
- Metallic-tone instrument panel trim
- Leather-wrapped steering wheel and shift lever
- Variable intermittent windshield wipers
- Sun visors with sliding extensions and vanity mirrors
- SR5 badging
- Upgraded seat fabric
- Driver's seat with lumbar support
- Fog lamps (V6 models only)

TRD Off-Road Package (OC):

- SR5 Package #2
- Off-road tuned suspension with Bilstein[®] shocks
 16-in. alloy wheels with P265/70R16 BFGoodrich[®] Rugged Trail T/A tires
- Locking rear differential
- Engine skid plate and fuel tank protector
- Front tow hook
- 115V/400-watt deck-mounted power outlet
- Multi-function overhead console with compass and temperature gauge
- Sport seats with sport fabric and driver's lumbar support •
- TRD Off-Road graphics (V6 models only)

TRD Off-Road Rugged Trail Package (SF):

- TRD Off-Road Package
- 16-in. black Baja alloy wheels with P265/70R16 BFGoodrich® Rugged Trail T/A tires ٠
- Black off-road overfenders •
- Unique TRD Off-Road graphics
- Accessory front skid plate
- Unique all-weather floor mats

TRD Sport Package #1 (PY):

- Sport suspension with Bilstein[®] shocks
- 17-in. alloy wheels with P265/65R17 tires •
- Limited-slip rear differential
- 115V/400-watt deck-mounted power outlet
- Fog lamps •
- Power windows/door locks/outside mirrors •
- Remote keyless entry system
- Cruise control •
- Variable intermittent windshield wipers .
- Multi-function overhead console with compass and outside temperature gauge ٠
- Color-keyed grille surround/bumpers/mirrors/door handles/overfenders ٠
- •
- Sliding rear window with privacy glass Sport seats with driver's lumbar support and sport fabric trim ٠
- Metallic-tone instrument panel trim ٠
- Leather-wrapped steering wheel and shifter .
- Sun visors with sliding extensions and vanity mirror .
- TRD Sport graphics (V6 models only)



Options*



TRD Sport Package #2 (PM):

- TRD Sport Package #1
 Auto-dimming electrochromic rearview mirror

V6 Towing Package [11]:

- Class-4 towing hitch
- Transmission oil cooler (automatic transmission models only) ٠
- Supplemental engine oil cooler
 Heavy-duty battery

- 130-amp alternator
 7-pin connector with converter

Specifications

	4x4 Regular Cab 5-Speed Manual	4x4 Access Cab 5-Speed Manual	4x4 Access Cab V6 6-Speed Manual	4x4 Access Cab V6 5-Speed Auto	4x4 Double Cab V6 6-Speed Manual	4x4 Double Cab V6 5-Speed Auto	4x4 Double cab V6 Longbed 5- Speed Auto	
MSRP**	\$18,225	\$21,555	\$23,110	\$23,990	\$24,735	\$25,615	\$26,115	
Model Number	7503	7513	7553	7554	7593	7594	7596	
	N	IECHANICAL/F	PERFORMANC	E				
Engine		FI 4-cylinder with 200 rpm 180 lbft. 00 rpm	4.0-liter D	OOHC EFI V6 with V	VT-i 236 hp @ 520	0 rpm 266 lbft. @ 4	4000 rpm	
4WDemand: Part-time 4-wheel-drive system with 2- speed electronically controlled transfer case		Standard						
5-speed manual transmission	Stan	dard			N/A			
6-speed manual transmission	N/	Ά	Standard	N/A	Standard	N/	A	
Clutch start-cancel switch		Standard		N/A	Standard	N/A		
5-speed electronically controlled automatic overdrive transmission with intelligence (ECT-i)		N/A		Available	N/A	Available	Standard	
4-wheel Anti-lock Brake System (ABS) with Electronic Brake-force Distribution (EBD) and Brake Assist [10]				Standard				
Power-assisted ventilated front disc brakes (dia., in.)				12.56				
Rear brakes			Rear 10-in. d	Irum brakes with tan	dem booster			
Final axle ratio	4.	10			3.73			
Body construction		One-piece	frame rails with sev	en cross members a	and fully boxed from	t sub-frame		
Front suspension			Coil-spring	j double wishbone s	uspension			
Rear suspension	Leaf spring suspension with staggered outboard-mounted gas shock absorbers							
Front stabilizer bar (dia., in.)				1.18				
Steering			Variable-assis	st power rack-and-p	inion steering			
Steering wheel turns, lock-to-lock				3.64				
			ASUREMENTS	;				
Overall height (in.)		69	0.9			70.1		
Overall width (in.)				74.6				

**2008 Manufacturer's Suggested Retail Price, excludes the Delivery, Processing and Handling Fee of \$660 for Cars and \$665 for Trucks, Vanis and SUVs. (Historically, vehicle manufacturers and distributors have charged a separate fee for processing, handling and delivering vehicles to dealerships. Toyota's charge for these services is called the "Delivery, Processing and Handling Fee" and is based on the value of the processing, handling and delivery services Toyota royota's overall pricing structure. Toyota may make a profit on the Delivery, Processing and Handling Fee", Excludes taxes, license, title and available or regionally required equipment. The Delivery, Processing and Handling Fee.) Excludes taxes, license, title and available or regionally required equipment. The Delivery, Processing and Handling Fee.) Excludes taxes, license, title and available or regionally required equipment. The Delivery, Processing and Handling Fee.) Excludes taxes, license, title and available or regionally required equipment. The Delivery, Processing and Handling Fee.) Excludes taxes, license, title and available or regionally required equipment. The Delivery, Processing and Handling Fee.) Excludes taxes, license, title and available or regionally required equipment. The Delivery, Processing and Handling Fee.) Excludes taxes, license, title and available when this page was produced and are subject to change without notice.

Specifications

	4x4 Regular Cab 5-Speed Manual	4x4 Access Cab 5-Speed Manual	4x4 Access Cab V6 6-Speed Manual	4x4 Access Cab V6 5-Speed Auto	4x4 Double Cab V6 6-Speed Manual	4x4 Double Cab V6 5-Speed Auto	4x4 Double cab V6 Longbed 5- Speed Auto		
Overall length (in.)	190.4		208.1						
Wheelbase (in.)	110.0		127.8						
Bed length (in.)		73	8.5		60).3	73.5		
Bed height (in.)				18					
Bed width (in., total/between wheelwells)				56.7/41.5					
Track (in., front/rear)		-		63.0/63.4					
Turning circle diameter, curb-to-curb (ft.)	36.1			40.7			44.0		
		INTERIOR ME	ASUREMENTS						
Head room (in., front/rear)	40/NA		39.9/35.2			40.1/38.5			
Hip room (in., front/rear)	53.6/NA	53.6/NA 53.6/53.6 53.6/55.2							
Leg room (in., front/rear)	41.7/NA		41.7/28.2			41.7/32.6			
Shoulder room (in., front/rear)	58.1/NA	57.7/57.7 57.7/59.3							
Interior passenger volume (cu. ft., front/rear)	56.1/NA	55.6/33.1 55.8/43.1							
Maximum seating capacity	3	3 4 5							
	-	OFF-HI	GHWAY						
Approach/departure angle (degrees)		I	35/	/26			35/25		
Ramp breakover angle (degrees)	27			21			20		
Minimum running ground clearance				9.5/9.4					
Transfer case ratio (high/low)				1.00/2.57					
		WEIGHTS AND	CAPACITIES	I	F	1	F		
Curb weight (lb.)	3615	3905	3965	3990	4065	4090	4145		
Gross Vehicle Weight Rating (GVWR) (lb.)	5100	5350 5450					i		
Payload [12] (lb.)	1485	1445	1385	1360	1385	1360	1305		
Tongue load (lb., standard/maximum)	350			350/6	50 [4]				
Standard towing capacity (lb.) [11]				3500					
Standard towing capacity (lb.) [11]				3500					

Specificatio	ons				2008	TACOM			
	4x4 Regular Cab 5-Speed Manual	4x4 Access Cab 5-Speed Manual	4x4 Access Cab V6 6-Speed Manual	4x4 Access Cab V6 5-Speed Auto	4x4 Double Cab V6 6-Speed Manual	4x4 Double Cab V6 5-Speed Auto	4x4 Double cab V6 Longbed 5- Speed Auto		
Maximum towing capacity (lb.) [11] [13]	3500			65	00				
Gross Combined Weight Rating (GCWR) (lb.)	80	00			8100 (11,100)				
		TIR	ES						
Wheels				16-in. styled steel					
Tire Size				P245/75R16					
Tire type		Mud-and-Snow							
	EPA MIL	EAGE ESTIMA	ATES/CAPACIT	'IES [14]					
Miles Per Gallon (City/Highway)	17/	17/22		16/20	15/18	16/	20		
Fuel tank (gal.)		21							



EXTERIOR ACCESSORIES



7 Pin to 4 Pin Adaptor \$13.00 Installed MSRP*



Bed Mat \$119.00 Installed MSRP*



Cargo Divider \$279.00 Parts Only MSRP**



Exhaust Tip by Valor \$69.00 Installed MSRP*



2008 TACOMA

Hood Protector \$119.00 Installed MSRP*



Baja 16 Alloy Wheels \$695.00 Installed MSRP*



Bedrug Carpet Bedliner by Wise Industries \$379.00 Parts Only MSRP**



Cargo Net \$49.00 Installed MSRP*



Fork Mount Bike Attachment \$49.00 Parts Only MSRP**



Mini Tie Down \$40.00 Installed MSRP*



Bed Extender \$282.00 Installed MSRP*



Cargo Cross Bars \$124.00 Parts Only MSRP**



Cleat Tie Down \$25.00 Parts Only MSRP**



Front Skid Plate \$205.00 Installed MSRP*



Roof Rack \$339.00 Installed MSRP*



* Installed MSRP is the Manufacturer's Suggested Retail Price for accessories installed by the manufacturer. Actual prices for dealer installed accessories may vary. Please see your local Toyota dealer for pricing. Prices and product availability are subject to change without notice.

++ Installation not included. See your local Toyota dealer for installed pricing. Prices and product availability are subject to change without notice.

EXTERIOR ACCESSORIES



Running Boards C Cab \$369.00 Installed MSRP* D Cab \$399.00 Installed MSRP*



Spare Tire Lock \$64.00 Installed MSRP*



Super Sport Shell by SnugTop C & D Cab Long Bed \$1799.00 Installed MSRP* D Cab Short Bed \$1699.00 Installed MSRP*



Tow Hitch \$455.00 Installed MSRP*



Storage Boxes Small \$275.00 Parts Only MSRP** Large \$599.00 Parts Only MSRP**



Tube Steps Reg. Cab \$379.00 Installed MSRP* C/D Cab Short Bed \$439.00 Installed MSRP* D Cab Long Bed \$449.00 Installed MSRP*



Wheel Locks \$65.00 Installed MSRP*

INTERIOR ACCESSORIES



All Weather Mats Reg. Cab \$55.00 Parts Only MSRP** Access & D Cab \$99.00 Parts Only MSRP**



Ashtray/Retainer \$18.00 Parts Only MSRP**



2008 TACOMA

Carpet Floor Mats (4pc) & Door Sill Reg. Cab \$115.00 Installed MSRP* C Cab \$179.00 Installed MSRP* D Cab \$199.00 Installed MSRP*



Door Sill Protector Reg. & C Cab \$27.00 Parts Only MSRP** D Cab \$30.00 Parts Only MSRP**



Auto Dimming Mirror \$269.00 Installed MSRP*



Emergency Assistance Kit \$70.00 Installed MSRP*

PAGE 14 of 17

Installed MSRP is the Manufacturer's Suggested Retail Price for accessories installed by the manufacturer. Actual prices for dealer installed accessories may vary. Please see your local Toyota dealer for pricing. Prices and product availability are subject to change without notice.

DEAI

++ Installation not included. See your local Toyota dealer for installed pricing. Prices and product availability are subject to change without notice.

INTERIOR ACCESSORIES



First Aid Kit \$29.00 Installed MSRP*



Seat Covers \$199.00 Parts Only MSRP**



Shifter Knob by OBX Racing \$49.00 Installed MSRP*



Sport Pedals by OBX Racing \$79.00 Parts Only MSRP**



RS3200 + Security System \$479.00 Installed MSRP*



PERFORMANCE

ACCESSORIES

TRD Cat-Back Exhaust System V6 C & D Cab \$520.00 Installed MSRP* V6 D Cab Long Bed \$535.00 Installed MSRP*

These interior accessories are also available:

- TRD 16" 5-Spoke Silver Finish
- TRD Cold Air Intake
- TRD High Performance Brake Kit
- TRD Performance Air Filter
- TRD Performance Shocks
- TRD Quickshifter



PAGE 15 of 17

2008 TACOMA

* Installed MSRP is the Manufacturer's Suggested Retail Price for accessories installed by the manufacturer. Actual prices for dealer installed accessories may vary. Please see your local Toyota dealer for pricing. Prices and product availability are subject to change without notice.

** Installation not included. See your local Toyota dealer for installed pricing. Prices and product availability are subject to change without notice.

Warranties / Disclaimers

WARRANTIES

Basic: 36 months/36,000 miles (all components other than normal wear and maintenance items).

Powertrain: 60 months/60,000 miles (engine, transmission/transaxle, front-wheel drive, rear-wheel drive, seatbelts and airbags).

Rust-Through: 60 months/unlimited miles (corrosion perforation of sheet metal).

Federal Emission Coverage: Components under the federal emission defect warranty are covered for 36 months/36,000 miles and specified major emission control components are covered for 8 years/80,000 miles. Specified major emission control components under emission performance warranty are also covered for 8 years/80,000 miles. In addition, emission performance warranty is applicable for 24 months/24,000 miles in states and local jurisdictions that require a periodic EPA-approved inspection and maintenance program.

California Emission Control Coverage: In California and any other state that adopts California emission warranty provisions, performance warranty and defect warranty coverage is applicable for 36 months/50,000 miles, and specific control devices are covered for 7 years/70,000 miles.

Accessories: Warranty coverage is for 12 months, regardless of mileage. If the part or accessory is installed during the New Vehicle Limited Warranty period, coverage is for 12 months or the remainder of the applicable warranty coverage, whichever is greater, with the exception of car covers, which are covered for 12 months only.

You may be eligible for transportation assistance if it's necessary that your vehicle be kept overnight for repairs covered under warranty. Please see your authorized Toyota dealership for further details.

For complete details about Toyota's warranties, please visit www.toyota.com, refer to the applicable Owner's Warranty Information booklet or see your Toyota dealer.

In addition, there may be times when we will establish a special policy adjustment that will further defray repair costs. For details about the new vehicle limited warranty, see your Toyota dealer. And for complete details of Toyota's warranties, please refer to your Owner's Warranty.

DISCLAIMERS

All information in this eBrochure is based on data available at time of posting, is subject to change without notice and pertains specifically to continental U.S.A. vehicles only.

[1] Overfenders on SR5 Package, TRD Sport Package and Off-Road Package are color-keyed.

- [2] Requires Convenience Package.
- [3] Requires SR5 Package (SE or SL).
- [4] Requires TRD Off-Road Package.
- [5] Requires TRD Sport Package.

[6] 18-in. tires are expected to experience greater tire wear than conventional tires. Tire life may be substantially less than 24,000 miles, depending on driving conditions.

[7] Privacy glass not available on Regular Cab.

[8] All the airbag (AB) systems are Supplemental Restraint Systems. All ABs (if installed) are designed to inflate only under certain conditions and in certain types of severe collisions: frontal and knee ABs typically inflate in frontal collisions; side and side curtain ABs in side collisions; Roll-Sensing Curtain ABs at a severe tilt degree, roll or lateral G-force. In all other accidents, the ABs will not inflate. To decrease the risk of injury from an inflating AB, always wear seatbelts, sit upright in the middle of the seat as far back as possible and do not lean against the door. Do not put objects in front of an AB or around the seatback. Do not use a rearward-facing child seat in any front passenger seat. The force of an inflating AB may cause serious injury or death. See your Owner's Manual for further information/warnings.

[9] Do not use a rearward-facing child seat in any front passenger seat without switching off the passenger-side airbag. Please see your Owner's Manual for details.

[10] Brake Assist is designed to help the driver take full advantage of the benefits of ABS. It is not a substitute for safermation Provided by: driving practices. Braking effectiveness also depends on proper brake-system maintenance and tire and road conditions.

[11] Before towing, confirm your vehicle and trailer are compatible, hooked up properly and that you have any necessary additional equipment. Do not exceed any Weight Ratings and follow all instructions in your Owner's Manual. The maximum you can tow depends on the total weight of any cargo, occupants and available equipment.

2008 TACOMA

[12] Payload is the GVWR minus curb weight and includes weight of occupants, optional equipment and cargo, limited by weight distribution. Payload is not the Vehicle Capacity Weight as defined by FMVSS 110, which will vary according to installed optional equipment.

[13] Maximum towing capacity and tongue capacity requires V6 engine with available Towing Package. See Owner's Manual for details.

[14] 2008 EPA-estimated mileage. For Model Year 2008, the EPA has revised the way the estimated fuel economy rating is determined. Actual mileage will vary.

Helpful Links

BUYER TOOLS:

Competitive Comparison http://www.toyota.com/compare

Toyota Financial Services www.toyotafinancial.com

Payment Estimator www.toyotafinancial.com/estimator/tfs/p e_zip.jsp

Find Local Specials www.buyatoyota.com

Request a Quote www.buyatoyota.com

Locate a Dealer http://www.toyota.com/dealers

Certified Used Vehicles http://www.toyota.com/tcuv

Warranty Info. www.toyotaownersonline.com/warranty

OWNER TOOLS:

Toyota Owner Resources www.toyotaownersonline.com

Vehicle Reference Guides http://prg.toyotapartsandservice.com/

Maintenance Guides http://smg.toyotapartsandservice.com/o wners.php

Toyota Service http://www.toyotaownersonline/service

Care Care Tips http://www.toyotaownersonline/carecare

Driver Tips http://www.toyotaownersonline/tips

Genuine Toyota Parts http://www.toyotaownersonline/parts

Do-It-Yourself Help http://www.toyotaownersonline.com/diy

GENERAL INFORMATION:

Toyota News http://www.toyota.com/news

Toyota Motorsports http://www.toyota.com/motorsports

Toyota NASCAR Racing http://www.toyota.com/pitpass

Toyota Community http://toyota.edmunds.com/community

Toyota Events http://www.toyota.com/events

Future Concept Vehicles http://www.toyota.com/future

Community Care http://www.toyota.com/community

QUESTIONS:

FAQs http://www.toyota.com/FAQ

Contact Toyota http://www.toyota.com/contact

